# **DESIGNATION STRIPS AND CARDS**

#### 1.00 GENERAL

Designation cards are used to indicate on which key or push button a particular PBX extension number, a central office line number, or another service appears on multibutton telephone sets or key equipments.

### 2.00 DESIGNATION CARDS AND STRIPS

2.01 Appropriate designation cards for 400-, 500-, and 600-type multibutton telephone sets and key equipments are shown in Fig. 1 through 7.





Fig. 1 – E-2804-G

## DESCRIPTION

Form has horizontal perforations with holes punched to correspond with pins in transparent cover. Six spaces are provided horizontally for information such as hold, line number, etc. Made in 6-button set size; when used on 4-button set, the extreme left and right spaces should be cut off.

## USE

Designation card for 4- and 6-button 440and 460-type key telephone sets.



DESCRIPTION

Similar to form E-2804-G. The spaces are colored amber, green, white, and red, respectively, to correspond to the color of lamps in 20-type indicators.

#### USE

On key telephone sets at 755A PBX stations employing 20-type indicators.

Fig. 2 - E-2961




## Fig. 3 - E-2972

## DESCRIPTION

Card has adhesive strip for holding old designation card; two pull tabs for easy removal by customer. Bottom half of card is notched to fit pins of holder. Covers new designation card.

#### USE

As temporary designation strip prior to cutovers or number changes. For 440- and 460-type key telephone sets.



### Fig. 4 - E-4227-G

#### DESCRIPTION

Horizontal perforations. Six spaces for information from left to right. Form E-4521-G is the same as E-4227-G except for an adhesive back.

### USE

On 4- and 6-button 540- and 560type key telephone sets. When used on 4-button set, extreme left and right spaces should be removed. Form E-4521-G is used as a temporary designation card prior to cutovers or number changes.

## DESCRIPTION

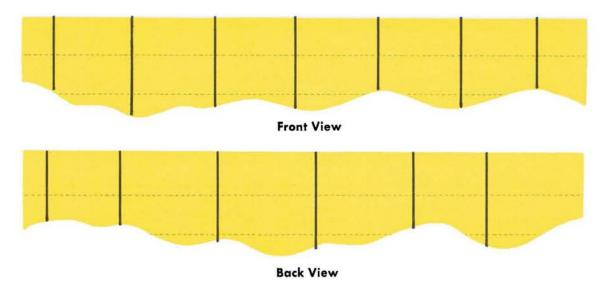
Each *strip* has six vertical spaces with heavy black horizontal lines which serve as spacers. Vertical perforations for removal of each strip from card. Each form has six vertical *strips*.

## USE

On 600-type telephone sets for entering telephone numbers, private line number, etc, in the vertical space to the left of the associated push button.

Fig. 5 - E-4646

	j.	1	1	1	and the second
1	j.				
-	-	1	E.	-	
1			1	E .	_
	10 10	3 1			
			2		
3	1		E		
1	1	1	1	1	
1	1	1	1		
1			1	6	
1		1	2		
ž.	î.	1		i.	
1	î	1		3 8	
				:	
1	1		ţ.		_
1	5	1	1	1	
1	÷	1	1	i.	
1	r.	4	1	i	
ł.	1	1	I.	1	
	î				
6	-	1	1	i.	
1	1	1	1	3	
I			1		
1	1		1	1	





## DESCRIPTION

Card is perforated horizontally. The front side of the form is arranged for Key Equipment No. 100, and the reverse is for 101-, 102-, and 103-type key equipments. Each card consists of a number of blank strips for the above key equipments. Vertical guide lines which permit proper spacing of designations are provided on the card.

		the set of the set of the set	tions wanted want to be and the second	seat that have been been over 100 / 100
				panel panel fields gain work were sure and
				A second s
Takan' sana ang kana kana pana pana	sense have seen the set and seen and		same local cost and in the local set	
The second		and the second sec		the state of the s
				and the second se
the same service and the service	and the set of the set of the set of	And the second sec	And have been same over the last	name and the party and the party wat

## Fig. 7 - E-4098

### DESCRIPTION

Card is perforated horizontally. Five vertical spaces with guide lines.

USE

Used with 9A card holder on 101- and 102-type key equipment when designation space provided in the key box is inadequate.

2.02 The code number of designation strips and piece part numbers of associated acetate windows are shown in Table A. These designation strips are used with keys which are not equipped with designation card holders.

Кеу	Designation Strip Code	Window Piece Part	Approximate Size of Designation Card*	
			inches	
6002	8AG	P-467047	2 x 5/8	
6009	8AF	P-467046	3-15/16 x 3/4	
6011	8AG	P-467047	2 x 5/8	
6012	8AE	P-467046	3-15/16 x 3/4	
6017	98A	P-467034	9/16† x 5/16	
6019	8AD	P-467045	5-5/16 x 3/4	
6030	98A	P-467034	9/16† x 5/16	

TABLE A

\* The designation card should be the same size as the acetate window. Any good grade of paper may be used. Supplied locally.

† Use designation card P-476882.

2.03 The piece part numbers of acetate windows, designation cards, and approximate dimensions of designation cards used with keys equipped with designation card holders are shown in Table B.

Кеу	Window Piece Part	Designation Card	Approximate Size of Designation Card inches
549A or B	P-239846	P-458652*	11/16 x 2-1/16
549C or D	P-472399	P-458652	11/16 x 4-5/16
551	P-470934	E-2804*	5/8 x 7/16
6021	P-356243	P-456510†	13/16 x 3/8
6022	P-356101	P-456510	13/16 x 3/8
6023	P-356121	P-456510	13/16 x 3/8
6026 6027 6028	P-137593* P-475399 P-475400	E-1164 and E-1165* P-456510† P-456510†	1 x 3/4 13/16 x 3/8 13/16 x 3/8

## TABLE B

\* Cut to dimensions shown.

† Perforated card form having various designations.