HAND TELEPHONE SETS — 202E, F, G, H LOCAL BATTERY — CONNECTIONS

1.00 INTRODUCTION

This section covers the combination of apparatus, circuit diagram, and connections for the 202-type hand telephone sets for local battery talking—common battery signaling service.

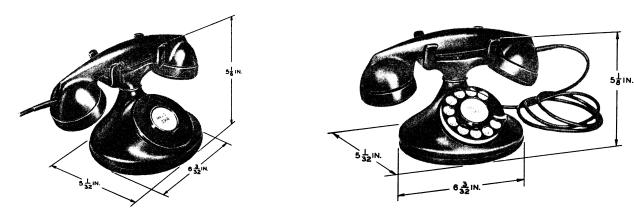


FIG. 1-202 TYPE MANUAL

Fig. 2-202 Type Dial

TABLE A-COMBINATION OF APPARATUS

Hand Tel. Set Code	Components					
	Handset	Handset Mounting	Dial or Apparatus Blank	Handset Cord	Mounting Cord	Note
202E-3E	E1E-3	D1-3	4HA-3 or 5HA-3	Н3	D4	1, 2, 3, 4
202E-3F	F1A-3, F1G-3, or F4A-3					
202F-3E	E1E-3		4HB-3, 5HB-3, or 6A			
202F-3F	F1A-3, F1G-3, or F4A-3					
202G-3E	E1E-3		4HC-3 or 5HC-3			
202G-3F	F1A-3, F1G-3, or F4A-3					
202H-3E	E1E-3		50J-3 or 94A-3			1, 2, 4
202H-3F	F1A-3, F1G-3, or F4A-3					

Notes

- 1. Codes listed are for apparatus with black finish. For apparatus finished in other colors, the dash number (-3) is changed to the code number for the particular color.
- 2. The letter in the hand telephone set code number denotes whether set is manual or dial, and type of dial number plate when dial.
- 3. May be equipped with 61N filter.
- When the handset is equipped with spring cord, the suffix R will be added to the set code. For example, a 202F-3F becomes a 202FR-3F.

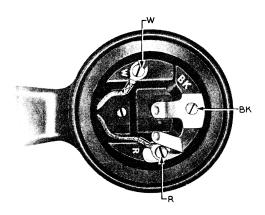


FIG. 3-F1 AND F4-TYPE HANDSET



Fig. 4-6A DIAL

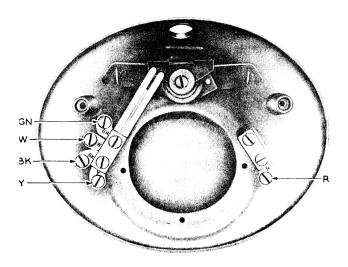


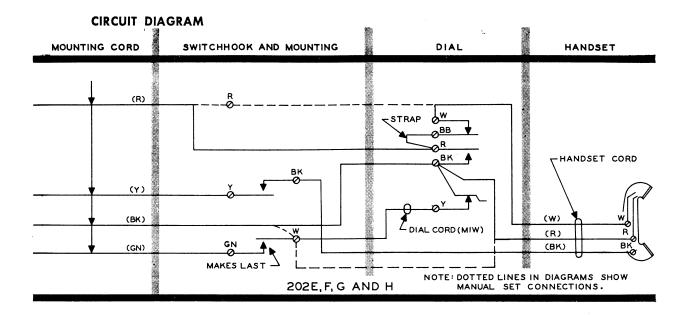
Fig. 5-D1-3 Handset Mounting

ASSOCIATED APPARATUS

	Class of Service	Sub. Set
TABLE B	Individual Lines PBX Stations 2-Party Flat Rate 2-Party Message Rate (Manual and Ring Party Dial) 4-Party Semiselective Multiparty Divided Code Multiparty Nonselective	634Y, YD
	4-Party Selective 8-Party Semiselective	634YT, YDT

2.00 GENERAL

- 2.01 The 634YD or 634YDT subscriber set should be used if hand telephone set is equipped with F-type handset.
- 2.02 Hand telephone sets equipped with E-type handsets may be used with any of the above subscriber sets providing their use does not conflict with transmission zoning requirements.
- 2.03 When hand telephone sets equipped with E-type handsets are used with the 634Y or 634YT subscriber sets, the 557B or 574A receivers shall be tested and connected for proper polarity, as follows:
 - After all connections have been made, remove the receiver cap and check the magnetic pull on the diaphragm. Reverse the line-wire connections on L1 and L2 of the subscriber set and recheck the magnetic pull. Restore connections of line wires to normal.
 - The magnetic pull on the diaphragm should be greatest with the line wires normal. If not, make the following changes in the subscriber set.
 - a. Remove BK lead from L1 and connect to L2GN.
 - b. Remove GN cord lead from L2GN and connect to L1.



3.01 When filters are required for radio-frequency suppression, equip the hand telephone sets with 61N-type filters connected as shown. Removal of the M1W cord between the Y terminal of dial and the W terminal of switchhook is required when filter is provided.

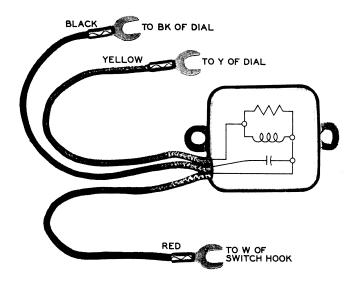


Fig. 6—61N Filter Connections