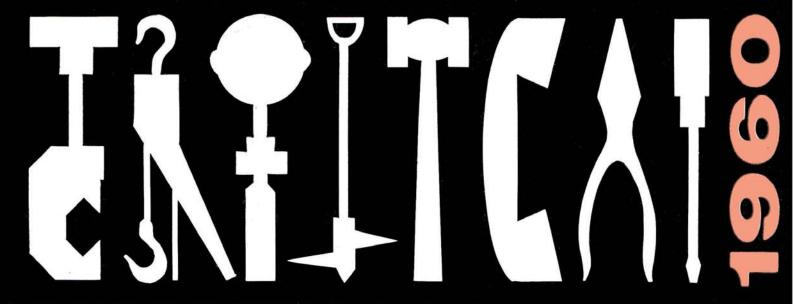
# LEICH'S 1960 CATALOG OF LINE SUPPLIES & TELEPHONE EQUIPMENT

# Tools Hardware Cable Wire Protection Equipment Power Test Equipment



Booths & Paystations 

Telephone Answering Machines 
Telephones & Switchboards

TCI Library- http://www.telephonecollectors.info/

# your new LEICH catalog . . .

1

In this condensed catalog we have tried to include many of the things a telephone company needs in the way of construction materials, supplies and related equipment. Descriptions, information and prices on the many items were correct at the time of printing. They are, however, subject to change without notice.

Only tools and materials of the highest quality are shown. Most of them come from manufacturers well known to the Independent Telephone Industry. All new products are carefully investigated before being added to our line. When you buy from Leich you have the assurance that we fully guarantee everything we sell!

With this Leich catalog, we hope we have made your job of selecting and ordering materials a little easier and more pleasant. If you're looking for something not listed in this book, we'll be happy to send you information on the specific item.

Copyright 1960 by Leich Sales Corp. • Printed in U.S.A.

Speedway 1/4-Inch Electric Drills



This drill has an air-cooled, specially wound hightorque motor. Operates on 115 volts, A.C. or D.C. Capacity in steel, 1/4 inch; capacity in hardwood, 1/2 inch. Self-aligning, oil-less, ball thrust bearings. Equipped with 1/4-inch gear chuck and key.

Cat. No.	Mfr. No.	No Load Speed, RPM.	Full Load Speed, RPM.	Wt. Lbs.	Price Each
L-3968	201J	2400	1500	4	\$16.96


Thor Telephone Installers 3/8-Inch Drills



All ball-bearing heavy-duty industrial-type drill, equipped with safety switch, aluminum alloy housings with non-slip finish, heavy duty 3%-inch capacity chuck, 25 feet of 3-conductor cable (including grounding wire), chuck key holder. Universal wound motor operates on 115 volts A.C. or D.C.

		Free	Wt.	Price
Cat. No.	Mfr. No.	Speed, RPM.	Lbs.	Each
L-4119	U22FD-GB	500	41/4	\$51.85

# Speedway 1/4-Hp. Bench Grinders




Perfect for the repair shop, garage, or even home. Equipped with 50–60 cycle, 110–120 volt A.C. motor. Self-aligning, oil-impregnated bearings. Cast aluminum housing. Wheels are  $6x_{4}^{3}x_{2}^{1/2}$  inches with one 46 grit and one 75 grit. Fully adjustable tool rests with milledin angle guides for sharpening drills, chisels, planes and other cutting tools. Portable, rubber feet. Milwaukee 1/4-Inch Electric Drills



Powered for drilling at maximum capacity in metal, wood or composition materials. Capacity in steel, 1/4 inch. Universal A.C.-D.C. 0 to 60 cycle motor. 115 volts standard. Equipped with lifetime lubricated ball and roller bearings throughout, multiple blade fan for cooler running, windings of high heat resistant wire.

Cat. No.	Mfr. No.	No Load Speed, RPM.	Full Load Speed, RPM.	Wt. Lbs.	Price Each
S-114	S-114	1900	1100	$5\frac{1}{4}$	\$31.60

# Milwaukee 61/2-Inch Hi-Speed Electric Saws



This popular model is powered by 1½-hp. universal motor, A.C.-D.C. Features the exclusive coaster-brake clutch drive that will absorb the rocking of saw blade and prevents back-lash shock to gears. Ball and roller bearings. Full mitering 0 to 45 degree plus depth adjustment. Blade is at right side. Telescoping and automatically retractable blade guard. Rigid one piece steel shoe. Complete with combination saw blade, rip guide, 3 wire heavy-duty rubber covered cord with unbreakable plug and 2 utility wrenches.

Cat. No.	Mfr. No.	Blade Speed Idle, RPM.	Wt. Lbs.	Price Each
650	650	6800	$12\frac{1}{2}$	\$55.60

# Handy All Steel Carrying Cases

An attractive hammertone-finish steel case is available with the Model 650 Electric Saw. It provides ample space for extra blades, wheels and accessories. Fitted with snap lock and easy grip handle.

	0	No Load	Wt.	Price				Price
Cat. No.	Mfr. No.	Speed, RPM.	Lbs.	Each	Cat. No.	Mfr. No.	Description	Each
L-4452	128	3450	$19\frac{1}{2}$	\$27.63	650C	650C	Milwaukee Electric Saw w/Case	\$64.00

Prices shown are subject to change without notice.

1



For use on bare and insulated wire. For linemen, electricians and mechanics. Adaptable for all uses where high quality plier is required. Handles shaped to curvature of hand. Powerful leverage and keen reinforced cutting knives adapt plier for heavy cutting. Full clearance back of knife permits use on insulated wire.

Temper blued handles; polished heads.

		Length	Price
Cat. No.	Mfr. No.	Inches	Each
L-5742	201-7	7	\$3.07
L-5744	201-8	8	3.47
L-5746	201-9	9	3.90



Same as No. 201 series (above), except that nose is round to permit working in confined space and all edges are rounded to prevent nicking of wire.

		Length	Price
Cat. No.	Mfr. No.	Inches	Each
L-5749	201-5NE	5	\$2.50
L-5750	201-6NE	6	2.77
L-5752	201-7NE	7	3.07
L-5754	201-8NE	8	3.47
L-5756	201-9NE	9	3.90

# Klein High Leverage Pliers



The new high leverage side-cutting pliers for all your regular wire cutting needs and for quick and easy cutting of heavy-duty wire. Measures about 9-in. overall and weighs no more than regular pair. 13-1 leverage ratio. Forged from high-grade tool steel, tempered, adjusted and tested.

		Length	Price
Cat. No.	Mfr. No.	Inches	Each
L-5747	213-9	9	\$4.40
L-5758	213-9NE	9	3.97

Klein Oblique Cutting Pliers With W Stripping Notches



Has two W-shaped notches at back of cutting knives. Specially designed for removing acetate cellulose insulation from .050 and .058 wires used on telephone distributing frames, etc. Polished heads; handles temper blued.

		Length	Price
Cat. No.	Mfr. No.	Inches	Each
L-5802	245-5W	5	\$2.60

Klein Narrow Nose Oblique Cutting Pliers

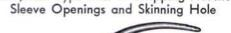


Useful for electricians, telephone men and switchboard builders.

Temper blued handles; polished heads.

		Length	Price
Cat. No.	Mfr. No.	Inches	Each
L-5760	202-5	5	\$2.30
L-5766	202-6	6	2.33

Klein Oblique Cutting Pliers Bell System Type with W Stripping Notches,





All-purpose. For telephone installation and maintenance work. W notch slits acetate cellulose and other insulations from wires up to .058 inch o.d. Diameter of stripping hole, .052 inch. Sleeve openings in handles. Notch also provides means for crimping on .032—.025inch single tube copper sleeves often used in telephone work for splicing .032-inch bridle wire and .025-inch inside wire; when so used, make two crimps at each end of sleeve for .032 bridle wire and three crimps for .025 inside wire. Polished heads; temper blued handles.

		Length	Price
Cat. No.	Mfr. No.	Inches	Each
L-5764	202-5SW	$5\frac{1}{2}$	\$2.80
L-5731	252-6SW	6	2.87

Klein Oblique Cutting Pliers Heavy Duty Pattern



Useful where it is not necessary to reach into closely confined spaces. Polished heads; handles temper blued.

		Length	Price
Cat. No.	Mfr. No.	Inches	Each
L-5800	242-6	6	\$2.53
L-5732	220-7	7	2.83

# Klein Long Nose Pliers



The standard pliers for telephone and switchboard work. No. 303-6 has needle-point nose.

		Length	Price
Cat. No.	Mfr. No.	Inches	Each
L-5810	301-5	5	\$1.97
L-5812	301-6	6	2.00
L-5816	303-6	6 5	2.00
*L-5772	203-5	5	2.37
*L-5774	203-6	6	2.40
*With cutte	rs.		

Klein Long Flat Nose Spring



Hollow ground on outside of jaws to reach between and grasp springs easily. Largely used by telephone men because it makes rapid and accurate adjustments possible. Inside of jaws smooth. Polished heads; handles temper blued.

		Length	Price
Cat. No.	Mfr. No.	Inches	Each
L-5826	$311 - 5\frac{1}{2}$	51/2	\$2.60

Klein Slim Long Nose Pliers



# Klein Long Nose Side Cutting Pliers



Similar in design to No. 203, but with two notches designed to strip insulated wire gage 19 and 22. Designed for telephone switchboard work.

Cat. No.	Mfr. No.	Length Inches	Price Each
L-5743	203-6-H2	$6\frac{1}{2}$	\$3.30

# Klein Special Skinning Pliers



This plier is specially designed for cutting and skinning 24 gage synthetic coated wire. A notch in the nose back of the cutting blade crushes insulation. Sharp blade assures a quick, clean cut. Nose tapered to permit access to confined space. Furnished standard red plastisol handles.

Mfr. No.

317-5P

Cat. No.

L-5771

Length

Inches

5

# Klein Insulated Stripping Pliers



Here's just what the installer needs. This chain nose insulation stripping plier does a neat job of breaking the insulation, then stripping it off wherever desired. Removes insulation cleanly and quickly.

Cat. No.	Mfr. No.	Length Inches	Price Each
L-5751	2291	6	\$2.20

# Klein Lamp Cap Extractors



Specially designed long nose plier to extract lamps from switchboards.

		Length	Price
Cat. No.	Mfr. No.	Inches	Each
319-B	319-B	5	\$2.63

# Klein Cord Tip Closing Pliers



Jaws are of sturdy design to permit use as hand press for closing cord tips such as W.E. 101 and 102 (new Nos. 120 and 121). Correctly sized circular opening in jaws assures perfect connection when closure is completed. Polished heads; handles temper blued.

Cat. No.	Mfr. No.	Length Inches	Price Each
L-5734	039	5	\$2.50

# Klein-Koat Plier Grips



Made of transparent plastic in a bright maroon; will not slip or creep.

Cat. No.	Mfr. No.	For Pliers Length In.	Length Inches	Price per Pair
L-4501	60	6	4	\$.47
L-4502	70	7	$4\frac{1}{2}$	. 50
L-4503	89	8 and 9	51/2	.53

Prices shown are subject to change without notice.

Price

Each

\$3.60

# **Millers Falls Ratchet Braces**



A fine quality brace, popularly known for years as the "Holdall," having been one of the first to be equipped with the universal type or "Master" chuck holding square, No. 1 Morse Taper and plain round shanks from ½ to ½ inch in diameter. Boyed ratchet mechanism with ring shift Steel clad bell

Taper and plain round shanks from  $\frac{1}{8}$  to  $\frac{1}{2}$  inch in diameter. Boxed ratchet mechanism with ring shift. Steel clad, ball bearing head. Handle has inserted metal rings. Head and handle of finely finished tropical hardwood.

All exposed metal parts polished, nickel plated and buffed.

Cat. No.	Mfr. No.	Sweep Inches	Wt. Lbs.	Price Each
L-2824	730A	14	$3\frac{1}{2}$	\$9.83
L-2825	731A	12	31/4	9.00
L-2827	732A	10	31/16	8.63
L-2829	733A	8	$2\frac{3}{4}$	8.63

# Greenlee Car or Pole Bits

# 

Twelve inch twist, with overall length of 17 inches. Six in box.

Cat. No.	Mfr. No.	Size Inches	Price Each
L-2517	56 - 6	3/8	\$1.30
L-2519	56-7	7/16	1.30
L-2521	56-8	1/2	1.33
L-2523	56-9	9/16	1.40
L-2525	56-10	5/8	1.50
L-2527	56-11	11/16	1.67
L-2529	56 - 12	3/4	1.77
L-2531	56-13	13/16	1.90
L-2641	56-14	7/8	2.10
L-2642	56-15	15/16	2.30
L-2643	56-16	1	2.47

# Greenlee Solid Center Auger Bits



All purpose bits—double cutter head—medium screw point. Six in box. Length 7 to 9½ inches.

Cat. No.	Mfr. No.	Size Inches	Price Each
L-2480	22-4	1/4	\$.70
L-2482	22-5	5/16	.70
L-2484	22-6	3/8	.70
L-2486	22-7	7/16	.73
L-2488	22-8	1/2	.77
L-2490	22-9	9/16	.80
L-2492	22 - 10	5/8	.83
L-2494	22 - 11	11/16	.87
L-2498	22-12	3/4	.90
L-2501	22-13	13/16	.93
L-2605	22-14		.97
L-2606	22-15	15 15 16	1.07
L-2504	22 - 16	1	1.13

# Greenlee Bell Hanger Drills

Contraction of the local division of the loc	CALESCAL
Made with 3%-inch twist.	Length 18 inches.

		Size	
Cat. No.	Mfr. No	Inches	
L-4004	48-6	3/16	
L-4006	48-8	1/4	
L-4008	48-10	5/16	
L-4010	48-12	3/8	
L-4012	48-14	7/16	
L-4014	48-16	$\frac{1}{2}$	

## 4

# Millers Falls Automatic Drills



Has eight drill points, ½ to ¼4-inch diameter, held in handle and removed by rotating cap opposite proper compartment and dropping out point. Chuck seats drill points positively and locks them securely. Length, 10 inches.

Cat. No.	Mfr. No		Desc	ription	i.			Each
L-3936	185A	Automatic	Drill	with	Eight	Drill	Points	\$4.63

# Diamond Drill Holders

Drill holder has rubber grip with flange to protect the hand. Made of vanadium steel. Complete with ejector pin. Use with Hamrtwist drill points.

Cat. No.	Mfr. No.	Description	Price Each
L-4806	Type C	Rubber Holder Only and Pin	\$3.20

# **Diamond Percussion Twist Drills**

Will Drill where Carbide Tipped Drills fail. Entire fluted length of drill is heat treated for drilling hardness. Its two cutting edges easily resharpened on standard wheels. Ideally suited for use with Electric Hammers and Air Hammers. Dropforged masonry drill of Vanadium steel.

Cat. No.	Mfr. No.	Diam. Inches	Length Overall Inches	Depth of Hole Inches	Price Each
L-4040	720-3	3/16	23/4	13%	\$.79
L-4044	720-4	1/4	37/16	134	.79
L-4046	720-5	5/16	47/16	21/2	.94
L-4050	720-6	3/8	5	3	1.08
L-4052	720-7	7/16	51/4	31/4	1.38
L-4054	720-8	1/2	534	31/4	1.67
L-4056	720-9	9/16	57/8	33/4	1.96
L-4058	720 - 10	5/8	$6\frac{1}{8}$	4	2.11

In use, rotate between hammer blows in clockwise direction.

# Irwin Pole-Bor Wood Bits

# - -----

Comes Like This with Conventional Taper Square Shank for Use in Hand Braces



Cut Off Taper Square Shank for use in Both Hand Braces and Electric Drills

Approximately 18 inches long, with 12-inch twist and 6-inch shank.

lls		Cat. No.	Mfr. No.	Size Inches	Price Each
		415T 415T	415T 415T	6/16 7/2	\$1.87
		415 <b>T</b>	415T	816 816	1.87
	Price	415T 415T	415T 415T	9/16 10	2.00
	Each	415T 415T	415T	10/16 11/16	2.06 2.14
	\$1.53	415 <b>T</b>	415T	12/16 13/16	2.27
	1.63	415T	415T 415T	13/16 14	2.40
	1.67	415T 415T	415T 415T	15/16	2.67 2.87
	2.00	415 <b>T</b>	415T	15/16 16/16 17/16	3.00
	2.23	415 <b>T</b>	415T	17/16	3.20

Millers Falls Hand Drills Single Speed - Capacity, 0 to 1/4 Inch



Length, 121/8 inches. With wide rim on large drive gear. Easily grasped by thumb and fingers to start small drills on delicate work. Steel drive and equalizing pinions, nickel-plated. All gears machine cut. Nickel-plated 3-jaw chuck holds 0 to 14-inch round shank drills. With one set of eight No. 403 drill points, 1/6 to 11/64 inch in diameter. Red enameled gear; rim polished and nickeled. Black enameled frame. Tropical hardwood handle holds drill points. Handle ferrules bright nickeled. Packed 1 in box.

		Wt.	Price
Cat. No.	Mfr. No.	Lbs.	Each
L-3913	5-A	15/8	\$6.17

# Greenlee Angle-Screwdrivers

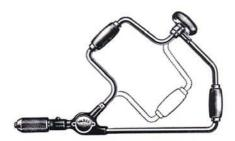


For quick, easy driving of telephone angle-screws without pre-boring. Standard %-inch size. Approximate length, 4 inch-es. Saves worker's hands from injury. Simply insert angle screw in driver which lines up screw with center of drive; then give a few turns with a regular brace.

Barrel of driver protects upper threaded end of screw from marring, holds it straight and eliminates twisting. Body is painted green; extra-heavy shank is forge black.

Cat. No.	Mfr. No.	Wt., Lbs.	Price
Cat. No.	MIP. No.	per Doz.	Each
L-4078	727	5	\$1.25

# Millers Falls Corner Braces



Master chuck holds square, No. 1 Morse Taper, and round shanks from ½ to ½-inch in diameter. Machine-cut, casehard-ened gears, fully enclosed. Ball thrust bearing at base of chuck. Ball bearing head. Handles have inserted metal rings. All exposed metal parts, except frame, polished, nickel-plated and buffed. Length, 17 inches.

Sweep, 10 inches. Frame is black enameled. Head and handles mahogany finished hardwood.

		Wt.	Price
Cat. No.	Mfr. No.	Lbs.	Each
L-3085	502A	45/8	\$14.00

Greenlee Bit Extensions

Strong enough to drive bit up to 1-inch diameter yet small enough to follow 5%-inch size. Positive lock insures absolute grip on shank at all times to prevent holding sleeve from loosening while boring or withdrawing.

		Wt.	Price
Cat. No.	Mfr. No.	Lbs.	Each
L-2592	900-18	11/8	\$3.13
L-2594	900-24	$\frac{11_8}{13_8}$	3.34
L-2594	900-24	$1\frac{3}{8}$	

# Greenlee Electric Drill Bits

Designed for use in portable electric drills. They have finepitch screw points to compensate for high rpm. of electric drills. Completely heat-treated for extra strength, and shanks are accurately machined for precise alignment. On shank sizes %2 inch and larger, shanks have three flats to propertly engage a three-jaw chuck.

# Klein Stripping Tools

It's easy to strip insulation with the new Klein stripping tool. All that is necessary is to cut a small section of the insulation away with an electricians knife, insert the point of the tool in the hole, and pull the tool toward you. Insulation may be slit from a few inches to as many feet as desired. Handle is made of cast aluminum with grip shaped to fit the hand; knife is of tempered tool steel and may be sharpened and is easily removed for replacement.

Cat. No.	Mfr. No.	Description	Each
L-9888	1558	Stripping Tool Complete	\$2.25
L-9889	058-K	Extra Knives	.90

# Greenlee 56-Pt. Electric-Drill Bits



With 12-in. twist and overall length approximately 16 in.

Cat. No.	Mfr. No.	Size Inches	Shank Diam. Inches	Price Each
L-2513	56-PT- 6	3/8	1/4	\$1.57
L-2514	56-PT- 7	7/16	1/4	1.60
L-2516	56-PT- 8	1/2	1/4	1.67
L-2518	56-PT- 9	9/16	9/32	1.77
L-2520	56-PT-10	5/8	5/16	1.90
L-2522	56-PT-11	11/16	23 64	2.07
L-2524	56-PT-12	3/4	23/64	2.30
L-2530	56-PT-13	13/16	23 64	2.47
L-2532	56-PT-14	7/8	23/64	2.63
L-2533	56-PT-15	15/16	23/64	2.90
L-2534	56-PT-16	1	23 64	3.07

Diamond N 4-Point Drills 18-Inch Length



Made of high grade octagon drill rod. Heat-treated. Also available with tapered shanks to fit electric hammers. Also available in 8 and 12-inch lengths.

Cat. No.	Mfr. No.	Length Inches	Size Inches	Price Each
L-4047	700	18	1/4	\$.59
L-4051	700	18	3/8	. 59
L-4065	700	18	1/2	.67
L-4071	700	18	5/8	.80
L-4077	700	18	3/4	.93

Prices shown are subject to change without notice.

Drico

# Millers Falls Screwdrivers



Torque tested blades.

Hammer-forged, heat-treated blade, finely polished. Pinned nickel-plated ferrule. Mahogany lacquered hardwood handle.

Cat. No.	Mfr. No.	Length Blade Inches	Diam. Blade Inches	Price Each
L-6390	909	2	7/32	\$.59
L-6391	909	3	7/32	.59
L-6392	909	4	9/32	. 59
L-6393	909	5	5/16	.59
L-6394	909	6	5/16	.66
L-6395	909	8	3/8	.87
L-6396	909	10	3/8	.93
L-6397	909	12	3/8	1.10
L-6398	909	18	3/8	1.83

# Millers Falls Cabinet Screwdrivers

Hammer-forged, torque-tested blade, hardened, tempered and polished. Hardwood handle fluted for grip. Mahogany lacquer finish. Heavy steel ferrules, pinned on.

Cat. No.	Mfr. No.	Length Blade Inches	Diam. Blade Inches	Price Each
L-6399	355	$2\frac{1}{2}$	7/32	\$.57
L-6400	355	$3\frac{1}{2}$	7/32	.57
L-6401	355	41/2	7/32	.57
L-6402	355	51/2	7/32	.63
L-6403	355	61/2	7/32	.63
L-6404	355	81/2	7/32	.73

# Irwin Machinist Screwdrivers



Irwin screwdrivers with insulated handles of crystalclear amber Irwinoid (plastic)—indestructible, shockproof. Hammering, hard-usage, grease or oil won't hurt them. Round shank of alloy tool steel, tempered and hardened. Highly polished.

Cat. No.	Mfr. No.	Length Blade Inches	Diam. Blade Inches	Price Each
L-6427	400	3	3/16	\$.32
L-6433	400	6	5/16	.47
L-6437	400	8	3/8	.68

# Irwinoid Cabinet Screwdrivers

6-
her company

Similar to the Irwinoid Machinist in construction has the same amber plastic handle which withstands blows, oil, grease and other solvents. Insulated and shock proof. Alloy tool steel blades, highly tempered. Sides of blade in line with shank—especially adapted to electrical work. Convenient for countersunk screws.

Length

Blade

Inches

3

6

8

Diam.

Blade

Inches

3/16

3/16

3/16

Straight screwdriver with special blade for Phillips recessed head screws. Black hardwood handle, chromium plated metal parts.

Yankee Phillips Screwdrivers

		Length Blade	Drives Screws	Price
Cat. No.	Mfr. No.	Inches	No.	Each
L-6465	2501	3	2, 3, 4	\$.52
L-6467	2502	4	5, 6, 7, 8, 9	.56
L-6468	2703	6	10, 12, 14, 16	.52

# Yankee Spiral Ratchet Screwdrivers Quick Return Type

Improved spiral ratchet screwdrivers. Drives or draws screws by pushing on handle for ratchet movement or, can be locked rigid if desired.



# Millers Falls Hammer-Forged Cold Chisels

MALLES FALLS CO. No. 1150

Carefully heat-treated for uniformly high grade chisel. Ground and polished blade and head. Head has vermilion lacquer finish.

		Width Blade	Diam. Stock	Length Overall	Wt., Lbs. per	Price
Cat. No.	Mfr. No.	In.	In.	In.	Doz.	Each
L-3535	1150	1/4	1/4	5	7/8	\$.46
L-3342	1150	3/8	5/16	5	13/4	.50
L-3344	1150	1/2	3/8	5	23/8	.57
L-3339	1150	5/8	1/2	$6\frac{1}{2}$	41/4	.73
L-3340	1150	3/4	5/8	7	7	.86
		14	1.0			1.40

# **Telephone Files**

A complete line of files for telephone construction work. Best quality steel, designed to do specific jobs.

Combinatio	an Li	00
Combinatio	оп гі	les

Price
Each
\$.79
Price
Each
5.93
Price
Each
5.97
Ea Pr Ea

Steel back, frame and face. Wire handle, steel wire bristles. With pick for removing any substance from file.

	Price
Description	Each
File Center	\$.59

400-C 400-C

Mfr. No.

400-C

Prices shown are subject to change without notice.

Cat. No.

L-4199

Price

Each \$.29

.33

.35

Cat. No.

L-6449

L-6455

L-6459

# Atkins Hacksaw Frames



Black plastic handle now designed for greater ease in cutting. Spring steel round edge frame  $\frac{3}{16}$  inch thick,  $\frac{11}{16}$  inch wide. Will cut at four different angles. Chrome finish.

		Adj. for	122472
		Length	Price
Cat. No.	Mfr. No.	Blade, In.	Each
L-4254	10	10 & 12	\$2.60

# Atkins Tuttle Tooth Pruning Saws



High grade silver steel. Extra fine temper sharp teeth. Handle of kiln dried beech with extra large grip reinforced with dowel pin. Lacquered and polished.

•	Length	Price
Mfr. No.	Inches	Each
40-A	20	\$5.33
40-B	24	6.44
	Mfr. No. 40-A	40-A 20

# Atkins Curved Pruning Saws



Pull cut. Favorite of telephone linemen and tree surgeons. Closed handle.

		Length	Price
Cat. No.	Mfr. No.	Inches	Each
L-6318	3-14	26	\$5.65

# Atkins Cablemen's Saws



A saw with coarse teeth on one side for cutting through lead sheath and fine teeth on the other side for cutting the wire core.

		Length	Price
Cat. No.	Mfr. No.	Inches	Each
L-6332	24-12	12	\$2.53

# Atkins AAA Standard Hand Hacksaw Blades



Flexible back; hard edge; non-breakable.

For Cutting Annealed Tool Steel, High Speed Steel, Rail, Bronze, Aluminum, Light Structural Shapes, Brass, Copper and Cast Steel—Raker Set

Cat. No. L-2973 L-2975	Mfr. No. 300-10 300-12	Length In. 10 12	Width In. 1/2 1/2	Thick. In. . 025 . 025	Teeth per In. 18 18	Price per 100 \$11.22 13.75
Wrou	Cutting Irc ght Iron P uctural Sh Thicker th	ipe, Dri apes, M	ll Rod, etal Trir	Conduit n and Sh	, Extra eet Met	Light
L-2981 L-2978	$310-10 \\ 310-12$	$\begin{smallmatrix} 10\\12 \end{smallmatrix}$	$\frac{1}{2}$ $\frac{1}{2}$	$.025 \\ .025$	$\begin{array}{c} 24 \\ 24 \end{array}$	\$11.22 13.75
For	Cutting S Thinner t					pt
L-3073	315-10	10	$\frac{1}{2}$	.025	32	\$11.22

 $\frac{1}{1/2}^{2}$ 

.025

32

12

315-12

L-2979

# Estwing Curved Claw Hammers



Forged one-piece head and handle with genuine leather grip.

		Wt.	Price
Cat. No.	Mfr. No.	Oz.	Each
L-4580	E-16-C	16	\$3.32
L-4582	E-20-C	20	3.50

# **Estwing Engineers' Hammers**



Forged in one piece. The non-slip leather grip has proven durable in all climates.

		Wt.	Length	Price
Cat. No.	Mfr. No.	Oz.	Inches	Each
L-4572	E-40-L	40	14	\$3.40



Extra refinished steel, drop forged, tempered faces and nonslip claws that will firmly grip any size nail from brad to spike.

Cat. No.	Mfr. No.	Head Oz.	Length Inches	Price Each
L-4615 L-4614	S-20 S-16	$\frac{20}{16}$	$ \begin{array}{c} 14\\ 13 \end{array} $	\$2.83 2.67

# V&B Linemen's Double Face Hammers



A short, heavy hammer used by linemen. Full polished faces and heads, smooth black body. Best grade two-tone hickory handle.

		Wt.		
		Head	Length	Price
Cat. No.	Mfr. No.	Oz.	Inches	Each
L-4612	L-36	36	15	\$3.20



Prices shown are subject to change without notice.

13.75

1

# Klein-Line Tool Belts



A full-floating, sliding trace of Klein-Kord ma-terial—134 in. wide—car-ries single bar Dee rings. Trace slides through leather guides allowing approx. 6 in. of free move-ment. Tool strap, 1¼ in. wide, has five tool loops is riveted on apron with reinforcing strap. The soft, pliable, latigo

leather cushion-434 in. wide-is pad-lined and edge-rolled for comfort

The 2-in, wide belt strap is of heavy harness leather with drop-forged buckle. Buckle and Dee rings tested to 1500 pounds. All sewing is lock stitched with hot waxed linen thread —rivets are solid copper, hand set. Fitted with tape thong, knife snap and ring for glove pouch. Furnished with pocket tabs on both sides, punched for lacing. One, two or three partition holsters can be furnished to order.

		Size	Price
Cat. No.	Mfr. No.	Inches	Each
5249	5249	38	\$32.30
5249	5249	40	32.30
5249	5249	42	32.30
5249	5249	44	32.30
Other sizes	to order		

Other sizes to order.

# Buhrke Linemen's Body Belts



Super comfort safety belt. Body strap is floating type, 2 in. wide. Saddle is 5 in. wide. Right angle Dee ring is securely stitched and riveted to saddle; inside cushioned with flexible full grain elk leather.

Dee rings are also padded. Pockets can be swung on either left or right sides.

		Size	Price
Cat. No.	Mfr. No.	Inches	Each
L-2462	1299	38	\$19.20
L-2463	1299	40	19.20
L-2464	1299	42	19.20

# Klein Leather Tool Belts



First quality harness leather. Cushion, 31/2 in. wide, carries std. double-bar Dee rings. Loop layer, 1½ in. wide, formed into tool loops by riveting to cushion and passes through Dee rings. Drop-forged hardware tested to 1500 lb. Hot waxed lock-stitched sewing. Gal-

vanized finish on Dee rings and buckle.

Cat. No.	Mfr. No.	Size Inches	Price Each
L-2427	5204	38	\$11.75
L-2428	5204	40	11.75
L-2429	5204	42	11.75
L-2430	5204	44	11.75
Othensiger	to and an		

Other sizes to order.

# Directions to Assure Proper Fit of Belts

Linemen's belts are usually specified by waist or body size, but to assure comfort it is important that Dee rings do not rest on hipbones. The correct position of the Deerings is about one inch in front of hipbones. To obtain correct size belt, measure from hipbone to hipbone around the back and add two inches. Then refer to table below and select belt size

Dist. bet. Dee Ringin.	20	22	22	24	26	28
Belt Sizein.	36				44	

# Klein-Kord Nylon Safety Straps **Red Cotton Center**



Made of multiple plies of strong, finely woven nylon fric-tioned in neoprene and vulcanized. Provides desired flexibility. The smooth surface gives long service, wears evenly and does not require dressing or treatment.

-		Strap Width	Le	ngth		Price
Cat. No.	Mfr. No.	Inches	Ft.	In.	Description	Each
L-7339	5294	13/4	5	8	Std. Snaps, Stainless Clips	\$13.20
5294-7	5294-7	$1\frac{3}{4}$	7	0	Std. Snaps, Stainless Clips	14.25
L-7258	KL-5233	$1\frac{3}{4}$	5	8	Klein-Lok Snaps, Stainless Clips	14.95
KL-5294-7	KL-5294-7	$1\frac{3}{4}$	7	0	Klein-Lok Snaps, Stainless Clips	16.40

Other lengths can be furnished to order.

# Klein Leather Safety Straps



Klein's safety strap of first quality harness leather with metal parts of drop-forged steel. Solid copper rivets are hand burred. Free adjustment of strap to length desired. Furnished with drop-forged roller snaps.

		Width	Le	Price	
Cat. No.	Mfr. No.	Inches	Feet	Inches	Each
L-7280	5257-S	2	5	11/2	\$14.75
L-7287	5257-L	<b>2</b>	5	10	14.85


# **Buhrke Nylon Safety Straps**



Six-ply, 134-inch woven nylon, bonded and vulcanized in Neoprene. Inner plies colored red for safety warning. Breaking strength over 3500 lbs.

Cat. No.	Mfr. No.	Strap Width In.	Strap Length Feet	Wt. Lbs.	Price Each	
L-7331	1498N	$1\frac{3}{4}$	6	3	\$15.85	

# Electricians' Scissors and Pockets



ping notches. No. L-6376, 5-inch scissors without stripping notches. No. L-5875, natural russet leather pocket

pocket with metal clip riveted

n .

on back to permit pocket to be clipped over belt.

Cat. No.	Mfr. No.	Description	Each
L-6375	175-E5	5-Inch Scissors	\$2.06
L-6376	175-E	5-Inch Scissors	1.95
L-5875	6994	Leather Pocket	.50

Prices shown are subject to change without notice.

# Klein Linemen's Tool Pockets



### No. L-5869

Top grade harness leather. Opening at bottom prevents accumulation of dirt or water. Top flap, double thickness leather for riveting to belt. Plier compartment for side-cutting pliers. No. L-5869. For screwdriver, sliding rule and pliers. No. L-5867. For plier and screwdriver.

Cat. No.	Mfr. No.	Overall Height In.	Max. Width In.	Wt., Lbs. per Dozen	Price Each
L-5869 L-5867	5118-PRS 5118-S	$\frac{83}{4}{8}$	${}^{61\!\!\!/_2}_4$	8 5½	\$3.85 2.80

# **Buhrke All-Leather Tool Pouches**



Natural strap leather utility pouches designed to hang from waist belt.

**No. L-5948.** Contains two front pockets for diagonal and longnose pliers, and one large rear pocket for about four assorted tools.

No. L-5946. Has seven individual pockets for pliers, screwdrivers, and other small tools.

Cat. No.	Mfr. No.	Description	Each
L-5948	1049	Small Pouch	\$3.10
L-5946	1048	Large Pouch	4.75
L-2461	1050	Waist Belt	1.20





A lightweight belt of genuine harness leather with tool loops and tape thong may be used with Klein tool pouches Nos. L-5791 and L-5977.

Cat. No.	Mfr. No.	Size Adjustable Inches	Wt., Lbs. per Dozen	Price Each
5207-M	5207-M	32  to  40	Dozen 7	\$3.75
5207-L	5207-L	38 to 46	8	3.75

# Klein Combination Tool Pouches



High-quality leather pouch specially designed for electricians. Has large gusseted utility pocket, two plier pockets, two screwdriver pockets and a knife snap. Used with Klein's Electrician's Waist Belts.

Cat. No.	Mfr. No.	Overall Height Inches	Max. Width Inches	Wt., Lbs. per Dozen	Price Each
L-5971 L-5976	$5126 \\ 5127$		$\frac{61/2}{7}$	$\frac{71}{2}{8}$	\$3.95

# Buhrke Linemen's Tool Bags



Sturdy No. 8 canvas with leather bottom and one-piece construction. Straps at top keep bag closed when not being carried. A Naugahide tool bag made of very durable plastic fabric can also be supplied.

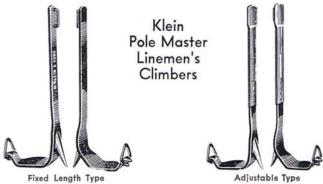
		Length	Height	Width	Price
Cat. No.	Mfr. No.	Inches	Inches	Inches	Each
L-2320	250-20	20	$15\frac{1}{2}$	$5\frac{1}{2}$	\$11.60

Klein Canvas Tool Bags



Made of one piece of white duck, this bag is reinforced with heavy leather on the bottom and  $3\frac{1}{2}$  inches up the sides. Mouth is formed by a 12-gauge steel frame. Has harness leather handles and two retaining straps with buckles.

per Dozen	Price Each	Cat. No.	Mfr. No.	Length Inches	Wt. Lbs.	Price Each
7 8	\$3.75 3.75	L-2327 L-2331	5102-18 5102-24	18     24	$\frac{31_4}{4}$	\$12.05 13.35



Extra wide stirrup gives more archs upport. Made in matched pairs—one "right," the other "left"—with drop forged triangupairs—one "right," the other "left"—with drop forged triangu-lar strap rings at ankle. Stock sizes in fixed length pattern: 15,  $15\frac{1}{2}$ , 16,  $16\frac{1}{2}$ , 17,  $17\frac{1}{2}$  and 18 in., measured from instep to end of shank. Adjustable pattern climbers are adjustable to 15,  $15\frac{1}{2}$ , 16,  $16\frac{1}{2}$ , 17,  $17\frac{1}{2}$  and 18 in., measured from instep to top of slide. Special sizes in either fixed length or adjustable climb-ers made to order. *Every climber individually tested*. Gaffs  $3\frac{1}{2}$ in. long measured on the outside. All climbers have aluminum finish. When Ankle Straps No. 5301-16 or 5301-26 are desired attached at the factory, specify on your order. No extra attached at the factory, specify on your order. No extra charge. Price

Ca t. No.	Mfr. No.	Description	per Pair
1945	1945	Fixed Length; Drop Forged Trian- gular Strap Rings at Ankle	\$8.00
L-3565	1945-A	Adjustable; Drop Forged Triangu- lar Strap Rings at Ankle	9.60
L-3595	C-1945-A	Adjustable; Complete with No. 5301-9 Calf Straps, No. 5301-26 Ankle Straps and No. 8207 Climb-	
		er Pads	19.05

# Klein Standard Climbers

Fixed length climbers available in 15, 15<sup>1</sup>/<sub>2</sub>, 16, 16<sup>1</sup>/<sub>2</sub>, 17, 17<sup>1</sup>/<sub>2</sub> and 18 inch sizes. Adjustable climbers can be fitted by adjusting sliding portion of leg iron to all sizes. Adjustable type can be ordered as a complete assembly. The complete assembly includes climbers, calf straps, ankle straps and climber pads. Gaffs on both are 31/2 in. long. Both have riveted strap loops, are individually tested.

Fixed Length	Type	Adjustab	le Type
			Price
Cat. No.	Mfr. No.	Description	per Pair
1901-M L-3570 L-3597	1901-M 1901-M-A C-1901-M-A	Fixed Length Adjustable Adj.; Com. with Straps	\$7.25 8.80

# Klein Angle Shape Climber Pads



Right and left pad-of high grade latigo leather, padded for maximum comfort. The wing of the pad protects the leg from chafing and provides a more secure hold for the climber.

Wt., Lbs.

per


Dozen

12

and Pads.....

Cat. No.	Mfr. No.	Description	Size In.
L-5595	8210	Padded	8x8
10			F

# Klein Straps for Climbers



Set consists of two upper or calf straps 11/4 x22 in. with 4x4-in. pads as shown and two lower or ankle straps 11/4x22 in. First quality harness leather; buckles are drop forged and fitted with roller.

Cat. No.	Mfr. No.	Description	per Pair
L-7288 L-7290	5301-2 5301-3	Plain. With Sheep-Lined Pads. With Felt-Lined Pads. Straight Strap without Pad (2 Straps).	7.65

# Klein Linemen's Wrenches



At the larger end the openings are  $1\frac{1}{8}$ -inch and  $\frac{1}{6}$ -inch, the smaller end  $\frac{1}{3}$ -inch and  $\frac{5}{8}$ -inch. There is a hole provided at the larger end so that the wrench may be used for turning in standard pole steps.

Cat. No.	Mfr. No.	In.	Each
L-8034	3146	13	\$2.75

# Klein Xela Electricians' Knives



Handy combination. Blades made of high grade cutlery steel, carefully tempered. Locking feature on screw-

Price

driver blade automatically locks blade when open; slight side pressure of thumb releases lock and permits blade to close. Handle of cocobola.

Price

Each

\$1.80

Cat. No. L-5066

# Klein Chicago Fish-Tape Pullers

Mfr. No.

1550-2



To engage puller on fish-tape, place tape sidewise in slot and give puller a slight forward motion while pushing tape deeper into slot; this slips tape under ratchet wheel; then pull. Slide forward on tape to position for new bite.

Wt., Lbs.

per Dozen

2

Grips like vise; never slips. Does not injure tape. Length, 334 in.; can be carried in pocket. Fish-tape not furnished.

			per	Price
Cat. No.	Mfr. No.	Description	Dozen	Each
L-6008	1629	For Standard Fish Tapes	$2\frac{1}{2}$	\$1.80



# Buhrke Installers' Tool Pouches

Wt., Lbs.

Expanded type for general tool carrying. 4 inches wide, 5 inches deep with 1 inch gusset reinforced with fibre strips. Outside compartment is 4 inches wide.

Cat. No.	Mfr. No.	Price Each
L-5947	1045	\$3.90

Prices shown are subject to change without notice.

Price

per Pair

\$4.85

16.75



Steel body piece, lever and draw parts. Plain jaw as suited for bare wire. Letter B after Mfr. No. indicates bronze-lined jaw, preventing slipping and abrasion of wire.

		Bå	SIZE	IRE	B&S	IZE-	RE I	Max.	Safe 1	prox.	Price
Cat. No. N	lfr. No.	No.	In.	Type	No.	In.	Type	Ín.	Lbs.	Lbs.	Each
L-4484 10 L-4397 10		6	.162	Solid	12	.081	Solid	.22	1500	$1\frac{1}{2}$	\$3.20 4.80
L-4486 10 L-4398 10		0	.373	Strand	10	.102	Solid	.44	2250	3	{ 5.40 7.60
L-4399 16 L-4400 16	$\{13-50\ 613-50B\}$	4/0	.552	Strand	6	.162	Solid	.62	4000	8	{10.25 15.20

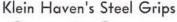
# Klein Improved Chicago Grips





Long jaws; increased leverage. Jaws prevent slippage and damage to galvanized finish or to copper or aluminum conductors. For use on any strand or solid wire up to 8000-pound load. Forged from heat-treated alloy steel.

			N				CABLE			Ap- prox.	
Cat. No.	Mfr.			Dia.		Dia. In.		Open.	Load	Wt.	Price
L-4494	1628	-5	4/0	.522	${7-Strand \\ Copper}$	.198	6ACSR	.58	8000	6	\$9.80





Heat-treated solid steel drop forging. Pear-shaped  $\frac{7}{8}x\frac{1}{8}$ -inch eye and roller fitted to body yoke permit freedom of motion. Instantaneous hold, yet a shake on tackle rope releases grip. Hand-cut servation in face of eccentric prevents slipping. Galvanized finish (except eccentric).

		M	AX.	I	Min.			Approx. Wt.	
					Dec.	Max. Wire	Safe Load	Lbs. per	Price
Cat. No.	Mfr. No.	In.	Equiv	. In.	Equiv.	Size	Lbs.	Doz.	Each
L-4472 L-4474	$\begin{array}{c} 160410 \\ 160420 \end{array}$	15/64 17/32	.24 .53	1/16 9/64		No. 4 B&S ½-Inch	$2500 \\ 5000$	$^{12}_{281_{2}}$	\$3.75 4.80

# Klein Chicago Grips For Messenger and Guy Strand, Heavy Cables, Wire Rope, Etc.



Letter B after Mfr. No. indicates bronze-lined jaw for stranded conductors. Bronze lining prevents slippage and consequent surface abrasion of strand.

Cat. No.	Mfr. No.	CA Size	AX. BLE IZE Dec. Equiv	CA Size	Dec.		Ap- prox. Max. Open. In.		Ap- prox. Wt. Lbs.	Price Each
L-4496 L-4500	1628- 6 1628- 6B	7/16	.438	3/16	.188	Galv. Steel		8000	81/2	\$13.50 17.50
L-4498 L-4466	1628-16 1628-16B	5%	.625	5/16	.312			15000	151/2	{ 23.75 27.00

# Klein Self-Lubricating Heavy Block Tackles



Consists of two special double sheave blocks. Bronze bushed, self-lubricating pulleys. Galvanized finish. Rope spliced to eye of block with galvanized thimble.

Cat. No.	Mfr. No.	Description	Wt. Lbs.	Price Each
L-2714 L-2716	1802-40 1802-50	With 30 Ft. of <sup>1</sup> / <sub>2</sub> -In. Rope With 30 Ft. of <sup>5</sup> / <sub>8</sub> -In. Rope	151/2 173/4	\$17.60 20.20
Other	lengths o	f rope furnished to order.		

# Klein Self-Locking Block Tackles



Consists of light steel shell blocks Galvanized, fitted with snubbing hook to lock load in any position. Hook shaped to fit under D.P. insulator on cross arm. Shipped unassembled.

Cat. No. Mfr. N	Io. Description	10000	Each
L-2712 1802-	30 {With 25 Ft. of ¾-In. Rope and No. 258 Detachable Anchor Hook}	3	\$6.05

# Klein Hand Lines



Spliced to eye of snap hook with galvanized steel thimble. Snap hook is drop-forged and similar to those used on safety straps, except that it has round eye; it opens to <sup>3</sup>/<sub>4</sub> inch.

Cat. No. Mfr. No.	Description		Each
L-4660 1803-60 {With No. 4	75 Ft. of <sup>3</sup> / <sub>8</sub> -In. Rope and 43-A Drop-Forged Strap Hook	l 31/2	\$5.95
Other lengths of ro	pe furnished to order.	-55	



# **Coffing Safety Load Binders**

This Coffing Safety Load Binder can be used for practically every telephone hoisting, pulling and binding job. It saves time because loads can be adjusted without releasing the load. It's safe, because load can be released slowly. No eccentric handle to fly and injure user.

			Std.		
		Cap.	Lift	Wt.	Price
Cat. No.	Mfr. No.	Lbs.	In.	Lbs.	Each
L-5280	A	3000	$20\frac{1}{2}$	$11\frac{1}{2}$	\$36.00

# Coffing Safety Pull Ratchet Lever Hoists

# Single Pawl

Adapts to all types of work where full stroke of handle is permitted.

Convertible types: Nos. ATG and FTG are convertible when special snap hook is unsnapped from connecting link at bottom of hoist and snap hook is allowed to act as lug, preventing end of chain from passing through super block.

Capacities for convertible types: No. ATG: 1-chain,  $\frac{3}{4}$  ton, 112-inch lift; 2chain,  $\frac{1}{2}$  tons, 57-inch lift. No. FTG: 1-chain,  $\frac{1}{2}$  tons, 112-inch lift; 2-chain, 3 tons, 57-inch lift.

Cat. No.	Mfr. No.	Rated Cap. Tons	Std. Lift In.	Net Wt. Lbs.	Price Each
L-4792	AG	3/4	561/2	14	\$64.50
L-4794	FG	11/2	57	17	90.00
L-4793	ATG	$1\frac{1}{2}$	561/2	25	80.50
L-4795	FTG	3	57	34	114.50

# Power-Pulls

Has a lift of 72 inches. Auto-Matic let-down feature: to operate, move lever to forward position; moving handle forward releases load a notch at a time. Hand has rubber grip.

Uses preformed <sup>3</sup>/<sub>16</sub>-inch diameter aircraft cable; rated 4200 pounds.

Aluminum alloy ratchet wheel protected by bronze cable guard. Drop-forged slip hook easily changed for other accessories by removing clip-lock and heat-treated clevis pin. All steel parts cadmium-plated.

Cat. No.	Mfr. No.		Lever- age	Wt. Lbs.	Price Each
72	72	3/4	18:1	$6\frac{1}{2}$	\$23.00
72A	72A	1	36:1	71/2	35.00
72 <b>S</b> -6	72S-6	$1\frac{1}{2}$	20:1	$6\frac{1}{4}$	22.95

# Lufkin Sterling Woven Tapes



Tape width,  $\frac{5}{8}$  inch. Used by telephone and utility companies, etc. Marked one side only in feet, inches and  $\frac{1}{2}$ inches. Line has linen strands; leather reinforcement first end. Threader simplifies removal of old and attachment of new line. Clear markings, prominent figures. Last preceding foot number repeated at each

inch or each 10th of foot. Zero begins at outer end of ring. Brown leather case, hand-stitched, has plated steel liner and folding flush handle. Nickel-plated mountings.

Cat. No.	Mfr. No.	Length Feet	Wt. Oz.	Price Each
L-7448	403	50	12	\$8.49
L-7450	406	100	24	13.75

# Lufkin Mezurall Tape-Rules



For standard measuring, gaging height or depth and for inside measuring. Blade width,  $\frac{1}{2}$  inch. Compact and lightweight. Nickel-plated blade has dark and prominent markings: both edges, inches to 16ths; first 6 inches upper edge to 32nds. Case is  $\frac{9}{6}$  inch thick and 2 inches at greatest width. Blade stiffened by concave forming; manually withdrawn and returned to case; remains set at any length withdrawn and does not spring back into case.

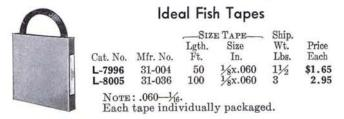
Cat. No. Mfr. No.		Length	Wt.	Price
		Feet	Oz.	Each
L-7425	926	6	3	\$1.33


# Lufkin Red End Spring Joint Rules



Flexible hardwood, 5% inch wide. White. Has 6-inch folds, patented lock joints, strike plates and solid brass mountings. Marked consecutive inches to 16ths; both edges of both sides.

		Wt., Lbs.		
		Length	per	Price
Cat. No.	Mfr. No.	Feet	Dozen	Each
L-6272	066	6	$3\frac{1}{2}$	\$1.20





Arrow T-25 Stapling Gun automatic jam-proof operation for any kind of wire up to ¼-inch in diameter. Will not injure wire. Tapered head gets into tight corners. Tack-pointed staples spread to lock themselves into wood for good holding power.

Cat. No.	Mfr. No.	Description	Wt. Lbs.	Price Each
L-6746	T-25	Gun Only	2	\$10.00
		1997 B		

# Staples

Made of .050 wire, round top. Packed 5000 per box; order by box.

Cat. No.	Length Staple In.	Color of Staple	Wt., Lbs. per Box	Price per Box
L-6755	3/8	Natural	134	\$2.67
L-6757	3/8	Brown	134	3.00
L-6758	3/8	Ivory	13/	3.00
L-6747	7/16	Natural	134	2.67
L-6749	7/16	Brown	134	3.00
L-6750	7/16	Ivory	$1\frac{3}{4}$	3.00
L-6751	9/16	Natural	2	3.00
L-6753	9/16	Brown	2	3.34
L-6754	9/16	Ivory	2	3.34
L-9846	3/8	Bronze	13/4	6.00
L-9812	7/16	Bronze	134	6.00
L-9841	9/16	Bronze	2	6.67

# Parallel Wire Slitters

For use with parallel neoprenejacketed drop wires. Lightweight; vest pocket size.

Uses standard safety-razor blade for knife.

Three different size ports accommodate different sizes of wire.

Furnished with blade.

		Wt.	Price
Cat. No.	Mfr. No.	Oz.	Each
L-7508	PW-1718	2	\$1.75

# Reliable Terminal Wrenches



Finger type terminal socket wrench that will not injure small gauge wire. Has hex ends for  $\frac{3}{6}$  and  $\frac{7}{16}$  nuts with deep socks for terminal posts. Plated steel hex ends are separate pieces molded in bright red phenolic and thus insulated from each other.

Cat. No.	Mfr. No.	Diam. Inches	Length Inches	Price Each
L-8060	15	1	3	\$1.65



# Buhrke Rubber Glove Carriers

Made of 36-ounce (4/0) hardwoven belting duck; heavy gussets. Front, bottom. back and flaps of one piece.

Furnished with snap for Dee ring on belt. Ventilating eyelets in bottom.

		Expansion Inches				
Cat. No.	Mfr. No.	Width In.	Length In.	At Top	At Btm.	Price Each
L-2337	1106	8	15	$5\frac{1}{2}$	$2^{3/4}$	\$4.25

# Surety Linemen's Gloves



Provides large margin of safety. Available with curved hand in B weight. Meets A.S.T.M. specifications. Tensile strength insures maximum resistance to snagging and abrasion. Current leakage regulated to be well within specifications and yet permit very high puncture voltage (usually around 35000 volts). Maintains high dielectric strength even if used for several years with no change in power factor or leakage.

Cat. No.	Mfr. No.	Size	Length Inches	per Pair
L-4442	E-74	9	14	\$8.63
L-4446	E-74	10	14	8.63

# Leather Protectors for Rubber Gloves

Made of imported goatskin leather with adjustable straps.

			per
Cat. No.	Mfr. No.	Description	Pair
L-5962	1005	For Glove Sizes 9 and 10	\$3.25

# Buhrke Non-Metallic Collapsible Buckets



Made of No. 1, 29-ounce canvas. Bottom is 1/8-inch leather pressed to shape, hardened and waterproofed.

Equipped with spliced %-inch manila rope handle in which has been placed a heavy galvanized swivel marine snap for hoisting, suspending from wires, etc. Bucket is equipped with 1/4-inch steel ring in top.

	I	IN		Price	
Mfr. No.	Top	Btm.	In.	Each	
1084-S	12	9	12	\$8.15	

DIAM.


Prices shown are subject to change without notice.

Cat. No.

L-3186

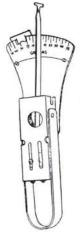
Price

# Specialty Tools for Your Dial Switchboard



Handy, fast, saves time. Grasps lamp firmly and evenly for extracting from or pushing into socket.

Cat. No.	Mfr. No.	Each
L-9206	553A	\$1.68



# Neuses Spring Tension Gauges

These gauges consists of a nickel silver frame on which are assembled an indicating spring, a folding handle and an adjustable tension attachment. The folding handle when closed, serves as a protector for the indicating spring. The adjustable tension attachment provides for setting the indicating spring at an initial tension

Scale is calibrated on front and back so gauge can be used for indicating left to right or right to left.

Overall size, 41/2x11/2 inches.

Cat. No.	Mfr. No.	Description	Each
L-4413	STG-2-D	(Illustrated) Scale Extends 50 Grams on Either Side of Center Zero in 5-Gram Steps (#70-D Type, 50-0-50 Grams).	\$6.95
L-9601	STG-2-H	Scale Extends 30 Grams from Zero at Side in 2-	
L-4403	STG-2-J	Gram Steps (#70-H Type, 0-30 Grams) Scale Extends 150 Grams from Zero at Side in 5-	6.95
		Gram Steps (#70-J Type, 0-150 Grams)	6.95
L-9603	STG 2-F	Scale Extends 10 Grams on Either Side of Center Zero in 1-Gram Steps (#70-F Type, 10-0-10 Grams).	6.95
		(namo)	0.95

# Neuses Guide Pin Screwdrivers



Screw guiding screwdriver for small "hole-in-head" screws. Retractable guide pin makes screw insertion or removal easy.



For brushing dust and other accumulations from the terminal levels of selector and connector banks in step-by-step dial systems. Has dielectric fibre handle and best grade nylon bristles. Overall size, 23/8x6 in.

		Price
Cat. No.	Mfr. No.	Each
L-9207	389A	\$1.89

**Neuses Contact Burnishers** 



into chuck at rigidity is pos plastic barrel Overall din	et clip and magazine of extra blades. Bla c end of barrel. Practically any degree of sible by varying depth of blade in chuck. and cap permit working on "live" contact nensions: length, 4¼ inches; diameter, ¾ ‰ inch; length, 1½ inches.	blade Black s.
		Price
Cat. No. Mfr. No.	Description	Each
L-9876 CB-5	Complete with 6 No. 266B .007-In. Thick	
	Blades	
L-9605 CB-54	Complete with 6 No. 466B .0035-In. Thick	
-1-10 (1972) (1972) (1972)	Blades	3.95
	Extra Blades	
		Price
Cat. No. Mfr. No.	Description	per 100
L-2933 266B	.007-Inch Blades	\$9.50
L-2929 466B	.0035-Inch Blades	12.00
	Ball Ended Abrasive Rods	
For cleanin	g concave contact points. Length, 11/4 in	nches;

diameter, .025 inch with mildly abrasive .020-inch diameter balls at ends. Dring

Cat. No. Mfr. No.	Description	per 50
L-6161 266C	Fits Nos. CB-5 and CB-54 Contact	e14 F0

Burnishers..... \$14.50

# Neuses Spring Adjusters




These spring benders are used for adjusting contact springs of many relays. The 63/4-in. long handle is covered with an insulating plastic sleeving and the slots permit use with most spring sizes. Adjuster heads are hardened and tempered.

Width, 1/4 inch; thickness, 1/8 inch.

Price Cat. No. Mfr. No. Description Each (#505-A Type) .014-In. Wide Slot...... (#507-A Type) .032-In. Wide Slot...... L-2097 SA-5 \$2.75 L-9208 SA-7 2.75 Special Spring Adjusters for getting into "tricky" places are available; information on request.

# Neuses Thickness Gauges



Easy-to-use feeler gauge set mounted in a holder. Individual gauges are removable and replaceable. Holder is nickel silver, gauge leaves are tempered steel chromium plated and ground to exact thickness.

Leaves : length 15/16 in. ; width, 5/16 in. Price

Cat. No. Mfr. No. L-9606 N-74

per Set Set Complete with 12 Leaves-.002, .003,

# Neuses Individual Thickness Gauges

Description

Feeler gauges are of chromium-plated tempered steel. Length, 1½ in.; width, ½ in. Ground to following exact thick-nesses: .004, .006, .008, .010, .013, .015, .017, .029, .032, .035, .038, .047, .050 and .053 inch. Price

Cat. No.	Mfr. No.	Description	Each
N-92	N-92	Thickness Gauge Leaves	\$.30
L-9607	N-131A	Sliding Member Ring for Gauges	.15

Prices shown are subject to change without notice.

Drigo

# (Large) TOOLS


# Kennedy Portable Service Tool Kits



Completely portable with roominess of bench type tool chest. Equipped with two large easily sliding drawers. Upper drawer divided into 12 small compartments on one end, and three larger compartments on the other. Removable 16 compartment tray over this. Lower drawer divided in two large compartments. Snap type key locks on both drawers. Over-all kit finished in dark brown ripple baked enamel.

Cat. No.	Mfr No.	Size	Wt. Lbs.	Price Each
L-3016	2020	20x83/4x63/4	17	\$11.65

# Kennedy Metal Tool Boxes



Heavy duty kit for general plant work. Has four trays linked to lids. Fitted with leather handle, lock and side catches. Three skidrails are welded to bottom. Finished in brown baked enamel with green baked enamel trays.

		Size	Wt.	Price
Cat. No.	Mfr. No.	In.	Lbs.	Each
L-3018	1018	18x10x12	$17\frac{1}{2}$	\$13.01

# Kennedy Flat-Top Tool Boxes



All purpose tool kit especially suited for telphone work. Convenient divided carrying tray is supported by sides of box. All-steel construction with protective irons on all corners. Fitted with hasp and staple catch and metal handle. Green baked-enamel finish.

		Size	Wt.	Price	L-9913	KS-16365
Cat. No.	Mfr. No.	In.	Lbs.	Each	Bank Cle	aning Outfit
L-3014	K-20	21x8x9	11	\$7.39		of $20.$ †Per

# Drop Wire Reels



payout and takeup reel designed for use in a horizontal or vertical position, either on or away from truck. The outer spider, which is held in position by a plunger-type lock, is removable to permit placing up to four widths of coil. Reel is equipped with an adjustable friction type disk brake for controlling wire tautness and payout speed

Combination

		Out sp	eeu.	
	Mfr.		Wt.	Price
1	No.	Description	Lbs.	Each
	$\mathbf{PR}$	Drop Wire Reel	32	\$44.00
		Truck Mounting Brackets	12	15.80
	L	Jukan Lumman Mina Daal	2	

# Hykon Jumper Wire Reels



Cat. No.

L-6040 L-3124

> Double unit reels that permit reeling from any angle—top or bottom. Never kink, never snarl. Turn easily but never coast because of adjustable tension brake.

> When loading, reel is placed on side and tension-cone face plate removed. Center pins are adjustable for coil eyes from  $4\frac{1}{2}$  to  $12\frac{1}{2}$  inches, on  $6\frac{1}{2}$ -inch wide coil. When loaded,

tension is adjusted and face plate replaced. Hole in face plate provided to anchor free end of wire. Standard finish, black enamel.

		Size -	Wt.	Price
Cat. No.	Mfr. No.	In.	Lbs.	Each
L-6046	2033	15	30	\$25.00
		-		

Bank Cleaners For Step-By-Step Equipment



Wipes five banks in the same time that old-type cleaners do one. Consists of two basic units—flushing unit and cleaning rotor. By ordering one of each of the following units, you get the complete Bank Cleaning outfit.

Cat. No. L-9911	Mfg. No. KS-16297-1	Description Flushing Unit	Price Each \$45.00
L-9914	KS-16366	Filler Can	4.50
L-9909	KS-16298	Handles	1.00
L-9910	KS-16062	Rotors	*9.00
L-9912	KS-16297-2	Pads	1.00
L-9928	KS-16436	Cleaning Solvent	+1.85
L-9913	KS-16365	Wiper Pads	*3.00
	of 20. †Per 1-gall	oleteea lon can.	ch \$65.35

# Tool Guards

Cat. No.	Style and Use	Each
L-4527	Fibre, Tuttle Tooth Saw—Fits Saws L-6336 and L-6338	\$3.55
L-4528	Fibre, Chopping Axe—Fits Axes L-2310, L-2314 and L-4740	A CONTRACTOR OF STREET,
L-4529	Fibre, 30-Inch Docking Saw—Fits Saw L-6359	1.45 3.90
L-4530	Fibre, 2-Inch Chisel or Smaller—Fits Chisels	3.90
	L-3330, L-3332, L-3334, L-3336, and L-3338	1.50
L-4532	Fibre, Curved Pruning Saw-Fits Saw L-6318	
	(See L-4557 for Leather)	3.60
L-4533	Fibre, Saw-Fits Saws L-6342, L-6346 and	
	L-6348	3.90
-4534	Fibre, Pole Pruning Saw-Fits Saw L-6324	2.40
L-4538	Fibre, Bush Hook-Fits Bush Hook L-4811	2.60
L-4539	Fibre, Cable Saw—Fits Saw L-6332	2.40
L-4542	Leather, No. 11 Tree Trimmer Head-Fits Tree	
	Trimmer L-7572	1.75
L-4543	Leather, No. 12 Tree Trimmer Head-Fit Tree	
	Trimmer L-7574	1.90
L-4544	Fibre, Backsaw—Fits Saw L-6316	1.70
-4545	Fibre, Compass Saw-Fits Saw L-6322	2.00
-4546	Fibre, One Man Saw 4 FtFits Saw L-6356	8.65
-4547	Fibre, Lug Hooks, Peavy and Cant Hooks	
	L-4816, L-5671, L-4814 and L-4813	.65
-4548	Leather, Shave Hook-Fits Shave Hooks L-4862	
	and L-4864	.65
-4549	Fibre, Draw Knife-Fits Draw Knife L-5072	1.65
-4557	Leather with Snap, Curved Pruning Saw-Fits	
	Saw L-6318 .See L-4532)	8.00



# **Buhrke Installers'** Canvas Pouches

Made of No. 10 (15-ounce) olive drab canvas with double-sewed seams.

Has vulcanized hard fiber ring in top. Web strap and snap securely attached for hanging on Dee ring. Two small pockets for small parts. Pointed bottom keeps parts in center of bag.

0		Diam.		
		Top	Depth	Price
Cat. No.	Mfr. No.	In.	In.	Each
L-5954	1430	$6\frac{1}{2}$	8	\$2.70

# Buhrke Linemen's **Canvas** Pouches

One-piece; made of No. 8 (18ounce) olive drab canvas with 1/4-inch rope sewed in top. Depth, 9 in. Rectangular bottom  $7\frac{1}{2}x3\frac{1}{2}$  in.

Price Cat. No. Mfr. No. Description 5052 1079 With Two Belt Loops \$1.85 With Snap instead of Belt Loops .... 2.10



No. 11-18 11/4-1n. Diam. Pole

# Seymour Smith Tree Trimmers

Price

Rugged pruners which are widely used in the telephone field.

Malleable iron heads with heat-treated steel blades.

Furnished in light weight type (No. 11-18) which cuts up to 1 inch branches and heavy duty type (No. 12-18) which cuts heavier limbs.

Complete pruners consist of pruner head, 6-feet head section, two 6-feet extension sections and rope.

Price

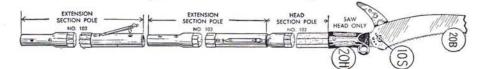
Each

# No. 11-18 Light Weight Tree Trimmer

No. 12-18 Heavy Duty Tree Trimmer

			Price				Price
Cat. No. 1	Mfr. No.	Description	Each	Cat. No.	Mfr. No.	Description	Each
L-7572	11-18	Complete Trimmer with Rope	\$13.80			Complete Trimmer with Rope	
L-4744	11	Pruner Head Only	3.88	L-4746	12	Pruner Head Only	8.40
L-5924	102	6-Ft. Head Section Pole Only	2.56	L-5928	202	6-Ft. Head Section Pole	3.52
L-5916	103	6-Ft. Extension Section Only	3.68	L-5920	203	6-Ft. Extension Section Pole	5.16
			-				

# Seymour Smith Pole Pruning Saws





No. 20 Head Less Poles

With No. 20 saw head which has 16-inch blade; No. 102 head section and two No. 103 extension poles.

No. 20 Saw Head. Taper-ground steel with fast-cutting needle teeth. Length of blade, 16 inches. Attached to head by bolt and thumb nut. Holes in blade allow 3-position adjustment. Unbreakable aluminum alloy head has extra large hook for pulling out loose branches.

Cat. No.	Mfr. No.	Description	Price Each
L-6309	20 - 18	Pole Saw Complete	\$14.32
L-6324	20	Head, Saw, less Poles	4.40
L-6326	20-B	Saw Blade Only	2.80
	Se	symour Smith Long-Handled Professional Pruners	
		Dual cutting action. Branches will not slip from bet	ween blades

### s. Tempered steel forgings; blade and handle in one piece. Hardwood hand grips. Cuts Limbs Length Cat. No. Mfr. No. Inches Inches 100 L-5990 530 28 11/2 \$7.00



# Standard Earth Augers Less Handles

Add auger handle for complete unit.

			HOLE	Net Wt.	Price
Cat. No.	Mfr. No.	Min.	Max.	Lbs.	Each
L-2282	6	8	14	101/2	\$4.70
L-2283	8	5	8	7	5.10

# Blackburn's Auger Handles

For Use with Standard and Iwan Earth Augers



Cat. No. L-2288 L-2291

# Seymour Atlas Pattern Post Hole Diggers

Price

Each

\$7.25

7.25

Forged steel frame with heavy double hinges operating on a steel bolt. The blades are  $9\frac{1}{2}$  inches long, are riveted to the heavy shouldered frame. The northern hardwood handles are sanded and lacquered.

Cat. No.	Mfr. No.	Lgth. Hdle. Feet	Price Each
10	10	4	\$3.64
10	10	7	5.70
10	10	8	6.49

# Telegraph Shovels Plain Back—Strap Pattern With 22-Inch Strap



Blade: 13-gage, heat-treated, forge finish. Handle, XX grade hickory, maple or ash with lacquer finish.

		Lgth.	Size		Ext	ra Handle	85
Cat.No.	Mfr.No.	Hdle. Ft.	Blade In.	Price Each	Cat. No.	Mfr. No.	Price Each
L-6834 L-6836	T16 T17	7 8	9x12 9x12	\$10.65	L-4686 L-4688	T28 T29	\$4.95 5.80
L-6838	<b>T18</b>	9	9x12	12.45	L-4690	<b>T</b> 30	7.15
L-6840	T19	10	9x12	13.60	L-4692	T31	9.05

# Telegraph Spoons Western Pattern Plain Back—Strap Pattern

With 22-Inch Strap



Blade: 13-gage heat-treated, forge finish. Handle: XX grade hickory, maple or ash with lacquer finish.

Cat. No.	Mfr. No.	Length Handle Feet	Size Blade Inches	Price Each
L-7136	T50	7	81/2x9	\$10.65
L-7138	T51	8	81/2x9	11.50
L-7142	T52	9	81/2x9	12.45

# Sturd-E Round Point Shovels



Blade: 15-gage heat-treated steel. One piece solid shank; 11-inch socket.

Handle: Ash with lacquer finish.

Cat. No.	Mfr. No.	Length Handle Inches	Size Blade Inches	Price Each
<b>T</b> 823	T823	24	9x12	\$4.95

# Sturd-E Round Point Back Saver Shovels



Blade is similar to shovel above, only this shovel has  $46\frac{1}{2}$ -inch long handle which eliminates considerable strain on the user's back.

Cat. No.	Mfr. No.	Length Handle Inches	Size Blade Inches	Price Each
<b>T</b> 826	T826	$46\frac{1}{2}$	9x12	\$4.95

# Sturd-E Timber Carriers or Lug Hooks

# **Regular Pattern**



Has lacquered hickory handle.

Price					Ext	ra Handle	s
Each	Cab No	Mfr.No.	Size	Price Each	Cat. No.	Mfr. No.	Price
\$4.95	Cat. No.	MIIF. NO.	Dize	Lach	Cat. No.	MIF. NO.	Each
5.80	<b>T</b> 103	T103	21/2"x4 '	\$10.95	<b>T</b> 109	T109	\$4.40
7.15	<b>T</b> 104	T104	21/2"x41/2'	11.55	<b>T</b> 110	T110	4.60
9.05	<b>T</b> 105	T105	2½"x5'	12.05	<b>T</b> 111	T111	4.95



For carrying poles. Selected air-seasoned rock maple handles, turned and nicely finished. Hooks forged out of crucible steel are attached to handle with swivel which makes easier operation. Eutro Llondles

Cat. No				Ext	ra Handle	PS
Cat. No.	Mfr. No.	Size	Price Each	Cat. No.	Mfr. No.	Price Each
295	295	21/2"x4 '	\$8.80	593	593	\$3.85
296	296	21/2"x41/2'	9.20	594	594	4.10
297	297	2½"x5'	9.55	595	595	4.40
298	298	3″x5′	13.60	963	963	5.35
299	299	3″x6 ′	14.20	964	964	6.35
300	300	3″x7 ′	14.65	965	965	7.80

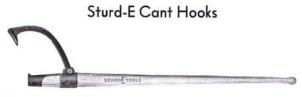
# Oshkosh Cant Hooks



Fitted with handles.

Finished with high polish. Sockets, clasps and toe rings of best grade malleable iron, lightweight and strong. Duck bill hooks and pikes correctly shaped and hammered out of crucible steel. Stop prevents hook from falling back onto handle and injuring fingers.

### Maple Handles Extra Handles Price Price Cat. No. Mfr. No. Size Each Cat. No. Mfr. No. Each 188A 21/4 "x4 ' 188A \$7.55 541 541 \$2.95 189A 189A 21/4 "x41/2" 7.85 542 542 3.15 188 188 21/2"x4 ' 7.85 544 544 3.15 21/2"x41/2" 189 189 8.25 545 545 3.45 **Hickory Handles** 199A 199A 21/4 "x4 ' \$9.30 572 572\$3.30 200A 200A 21/4 "x41/2 9.70 573 573 3.70 199 199 21/2"x4' 9.70 575 575 3.70 200 20021/2"x41/2" 10.10 576 576 4.00



Hickory handle is lacquered.

Lightweight, sturdy Washington fir handle. Steel pike of one-piece type with upset face taking end thrust and distributing it over entire end of handle. Malleable iron ferrule. Pike set in oil; rivet runs completely through ferrule, handle and pike. Pike projects 4 inches from end.

Coating available at extra charge.

# Standard, Light

Diameter, 2 inches; not tapered.

		ć		E>	tra Handl	es
Cat. No.	Mfr. No.	Size	Price Each	Cat. No.	Mfr. No.	Price Each
806	806	2"x12'	\$8.40	971	971	\$6.95
807	807	2"x14 '	9.15	972	972	7.75
808	808	2"x16'	9.85	973	973	8.45

# A. T. & T. Pattern

Diam. at center,  $2\frac{1}{2}$  in., tapering to 2 in.

				Ex	tra Handl	es
Cat. No.	Mfr. No.	Size	Price Each	Cat. No.	Mfr. No.	Price Each
818	818	21/2"x12'	\$10.65	982	982	\$9.15
819	819	21/2"x14'	11.75	983	983	10.05
820	820	21/2"x16'	12.75	984	984	11.05
821	821	21/2"x18'	13.60	985	985	12.00
822	822	21/2"x20'	14.75	986	986	13.05

# Oshkosh Pike Pole Guards



Eliminates hazardous point. Fastens securely in either guarded or open position.

Fits 2 and 2½-inch	pike	poles.	Guard	adds	only	7
ounces to pike pole.		Sh	ip.			

		winter.	
		Wt.	Price
Cat. No.	Mfr. No.	Lbs.	Each
10	10	3/4	\$2.65

# Sturd-E Fir Pike Poles

# Plain or Gimlet Point-Light Pattern STURDETOOLS

Available with straight or twisted points at no extra cost. Metal band can be added at bottom of pole if desired. Handle is lacquered.

	• • • • • • • • • • • • • • • • • • •		Ex	tra Handl	es
Mfr. No.	Size	Price Each	Cat. No.	Mfr. No.	Price Each
$T205 \\ T206 \\ T207 \\ T208 \\ T209$	2"x12' 2"x14' 2"x16' 2"x18' 2"x20'	\$9.15 9.95 10.80 11.75 12.90	T241 T242 T243 T244 T245	$\begin{array}{c} {\rm T241} \\ {\rm T242} \\ {\rm T243} \\ {\rm T244} \\ {\rm T245} \end{array}$	\$8.25 8.95 9.75 10.65 11.40
	A. T.	& T. Pat	tern		
$\begin{array}{c} T218 \\ T219 \\ T220 \\ T221 \\ T222 \\ T222 \\ T223 \end{array}$	2½"x10' 2½"x12' 2½"x14' 2½"x16' 2½"x16' 2½"x18' 2½"x18'	\$10.60 11.40 12.70 13.70 14.75 15.90	T248 T249 T250 T251 T252	$\begin{array}{c} T248 \\ T249 \\ T250 \\ T251 \\ T252 \end{array}$	\$10.10 11.50 12.35 13.40 14.70
	T206 T207 T208 T209 T218 T219 T220 T221 T222	Mfr. No. Size T205 2"x12' T206 2"x14' T207 2"x16' T208 2"x20' <b>A. T.</b> T218 2½"x10' T219 2½"x12' T220 2½"x14' T221 2½"x16' T222 2½"x18'	$\begin{array}{rrrrrrrrrrrrrrrrrrrrrrrrrrrrrrrrrrrr$	$\begin{array}{c c c c c c c c c c c c c c c c c c c $	$\begin{tabular}{ c c c c c c c c c c c c c c c c c c c$

# Sturd-E Tubular Pike Pole Guards

Extra Handles Price Price **Guard in Protective Position** Cat. No. Mfr. No. Size Cat. No. Mfr. No. Each Each Length, 65% in. Tubular guard-not attached. **T118** T118 21/2"x4 ' \$10.00 **T130** T130 \$3.50 Wt. Price 21/2"x41/2' **T**119 T119 10.45 **T**131 T131 3.80 Mfr. No. Lbs. Each Cat. No. **T**120 T120 21/2"x5' 11.30 **T132** T132 \$2.50 4.00 1

18

# Sturd-E Crow and Digging Bars

	on shape.	Size	Length	Wt.	Price
Cat. No.	Mfr. No.	Inches	Feet	Lbs.	Each
T401	T401	1	7	20	\$10.65
T402	T402	1	8	23	11.45
T404	T404	11/8	7	25	11.90
T405	T405	11/8	8	28	13.15
T406	T406	11/4	8	34	17.15
T405A	T405A	13/8	9	32	15.10
T405B	T405B	11/8	10	35	16.50

# Oshkosh Octagon Digging Bars

Of special crucible steel of grade equal to Black Diamond or Crescent steel. Stiff and unbending, but not brittle; will not chip and break. Perfectly straight. Each type has 2-inch chisel on one end.

S. Sala

### Crow and Digging Bars 051180131

With chisel on one end nointed on other and

		Size	Length	Wt.	Price
Cat. No.	Mfr. No.	Inches	Feet	Lbs.	Each
1061	1061	1	7	20	\$10.70
1062	1062	1	8	23	11.50
1064	1064	11/8	7	26	11.90
1065	1065	11/8	8	28	13.15
1066	1066	11/8	9	31	15.10

# Tamping and Digging Bars

Cat. No.	Mfr. No.	Size Inches	Length Feet	Wt. Lbs.	Price Each
1071	1071	1	7	21	\$11.00
1072	1072	1	8	24	11.6
1074	1074	11/8	7	27	12.90
1075	1075	11/8	8	30	14.2
-		Plain Digg	ging Bars		a
With 2-	inch chisel o	n one end. Size	Length	Wt.	Price
	inch chisel o Mfr. No.		Length Feet	Wt. Lbs.	Price Each
Cat. No.		Size			Each
Cat. No. 1081	Mfr. No.	Size	Feet 7	Lbs.	Each \$10.8
Cat. No. 1081 1082	Mfr. No. 1081	Size Inches 1 1	Feet 7 8 7	Lbs. 20	Each \$10.83 11.80
Cat. No. 1081 1082 1084	Mfr. No. 1081 1082	Size	Feet 7	Lbs. 20 23	Each \$10.83 11.80 12.40
Cat. No. 1081 1082 1084 1085	Mfr. No. 1081 1082 1084	Size Inches 1 1 1 <sup>1</sup> / <sub>8</sub> 1 <sup>1</sup> / <sub>8</sub>	Feet 7 8 7 8	Lbs. 20 23 26 28	Each \$10.85 11.80 12.40 13.50

Hexago		Size	Length	Wt.	Price
Cat. No.	Mfr. No.	Inches	Feet	Lbs.	Each
T409	T409	1	8	25	\$11.95
T411	T411	11/8	7	27	13.05
T412	T412	11/8	8	30	14.55

# Sturd-E Plain Digging Bars

Round Cat. No. <b>T413</b>	Mfr. No. T413	Size Inches 1 <sup>1</sup> / <sub>8</sub>	Length Feet 8	Wt. Lbs. 28	Price Each \$12.65
	Stur	d E Space	ial Sour	le.	
D	5101	d-E Spec With Ta	mper	15	
Mada o		and shared finite		e Canada and an array	
Made o	f 15%-inch dia	meter sear	nless tubir	e Canada and an array	Price
Made o Cat. No.		meter sear Le		ng.	Price

# Oshkosh Digging Spuds with Tamper

Well balanced. Handle of steel tubing, 15% inches in di-ameter. Blade and socket of one-piece high grade steel; tamp-ing head of malleable iron. Tamping head and blade shrunk onto handle, allowing no possibility of coming off.

			Blade		
		Length	Width	Wt.	Price
Cat. No.	Mfr. No.	Feet	Inches	Lbs.	Each
852	852	9	$3\frac{1}{2}$	20	\$20.30

( \$

# Oshkosh Light Tamping Bars

# ОзнКозн

Of rock maple with integral head, 1¾ inches wide by 4 inches long. Steel shoe, ¼ inch thick, riveted to head.

					E	tra Handle	s
Cat. No.		Length Feet	Wt. Lbs.	Price Each	Cat. No.	Mfr. No.	Price Each
854	854	7	13	\$10.20	1002	1002	\$7.45
855	855	8	14	11.05	1003	1003	8.65
856	856	9	16	12.90	1003A	1003A	10.45

# Oshkosh Heavy Tamping Bars

Rock maple handle, 15% inches in diameter, in one piece with head. Size of tamping face, 1¼ inches wide by 3½ inches long. Head faced with ½-inch thick heavy steel shoe.

					E>	tra Handle	S
		Length	h Wt.	Price			Price
Cat. No.	Mfr. No.	Feet	Lbs.	Each	Cat. No.	Mfr. No.	Each
1054	1054	7	13	\$11.55	2002	2002	\$6.65
1055	1055	8	15	12.50	2003	2003	7.15
1056	1056	9	17	13.65	2003A	2003A	9.25

# Sturd-E Wood Handle Tamping Bars With Light Shoe

Diamete ¾x1¾ inch	r, 1½ inches. les. Lacquer f	Wood head, inish handle.	3½x1¾ inches.	Shoe,
		Length	Wt.	Price
Cat. No.	Mfr. No.	Feet	Lbs.	Each
T417	T417	7	10	\$9.75
T418	T418	8	11	11.00
T418A	T418A	9	12	12.35
T418B	T418B	10	13	13.25

With Heavy Shoe

Handle diameter, 15% inches. Head, 31/2x13/4 inches. Shoe, 5/8x13/4 inches.

Cat. No.	Mfr. No.	Length Feet	Wt. Lbs.	Price Each
T419	T419	7	11	\$11.15
T420	T420	8	12	12.05
T420A	T420A	9	13	13.15
T420B	T420B	10	14	13.55

# With Extra Heavy Shoe — A. T. & T. Pattern

Handle diameter, 15% inches. Head, 31/2x13/4 inches. Shoes, 3/4x13/4 inches. . .

		Length	Wt.	Price
Cat. No.	Mfr. No.	Feet	Lbs.	Each
T421	T421	7	12	\$14.05
T422	T422	8	13	15.45
T422A	T422A	9	14	16.40
T422B	T422B	10	15	17.55

Prices shown are subject to change without notice.

(

# NICOPRESS SLEEVES, TOOLS

# Nicopress Splicing Sleeves for Communication Lines

	Copper Sle	eves for Coppe	er Wire	
Cat. No.	Mfr. No.	B&S Gauge	Use Tool Groove	Price per 100
L-7030	3-064-B	14	17-2	\$2.25
L-6859	1-064-C	14	C	4.10
L-7016	1-102-C	10 (or 12NBS)	C	5.00
L-7014	1-080-C	12	C	4.28
	Copper Sleev	ves for Copperw	eld Wire	
	And the second second	AWG	Use Tool	Price
Cat. No.	Mfr. No.	Gauge	Groove	per 100
L-6859	1-064-C	14	C	\$4.10
L-6860	1-080-D	12	D	7.49
*L-7010	3-102-D	10	D	8.10
*Bronzo	sloove for 109	inch or 104 inc	h high or ex	tro high

\*Bronze sleeve for .102 inch or .104 inch high, or extra high strength Copperweld line wire.

# Galvanized Steel Sleeves for BB Galvanized Wire

Cat. No.	Mfr. No.	BWG Gauge	Use Tool Groove	Price per 100
L-7026	5-083-C	14	С	\$6.26
L-7020	5-109-C	12	$\mathbf{C}$	6.68
Galvani	zed Copper Sle	eves for BB	Galvanized	Wire
L-7022	4-109-C	*12	C	\$5.45

L-1022	4-109-0	14	U	\$5.45
L-7003	2-102-C	†12	C	5.45
L-6875	2-134-J	10	$\mathbf{J}$	10.47
*Galvaniz	ed Bronze Sleeve			

†For use with rusty No. 12 BB wire.

Galvanized	Steel Sleeves	for "85"	Galvanized	Wire
L-7026	5-083-C	14	C	\$6.26
L-7025	5-109D-85	12	D	9.00

## Galvanized Steel Sleeves for "135" and "190" Galvanized Wire

L-7041	5-109D135	12	D	\$10.50
L-7099	5-109D190	12	D	14.63
Gal	vanized Copper S	eeves for S	Spinning V	Vire

### Galvanized Copper Diam. Use Tool Price Cat. No. Mfr. No. per 100 Inches Groove L-7079 4-045-B .045 17-2\$3.00 L-6887 2-061-C .061 4.10 C č .065 L-7074 2-065-C 4.10 2-091-C .091 L-6885 5.00

# Nicropress Sleeves for Drop, Bridle, Inside Wires or Cables

Packed 200 per box.

Cat. No.	Mfr. No.	Wire Sizes	per 100
L-7036	3-036A	19, 20, 22 B/S Copper	\$2.25
L-7018	3-045B	17, 18 AWG Copperweld 17 B&S Bronze 17, 18 B&S Copper	2.25
L-7031	3-051B	16 B&S Copper	2.25
L-7030	4-049B	14 B&S Copper	2.25
0.11	Oulas Def	to Mart Comments	Hand

## Quick-Order Reference for Most Commonly Used Straight Splicing Nicopress Sleeves

	Sleeve to Order		Price
Type and Grade of Wire	Cat. No.	Mfr. No.	per 100
12 BWG Galv. Wire, BB Grade	L-7020	5-109C	\$6.68
12 BWG Galv. Wire, Grade 85	L-7025	5 - 109 D85	9.00
12 BWG Galv. Wire, Grade 135	L-7041	5-109D135	10.50
12 B&S .080" Copperweld	L-6860	1-080D	7.49
10 B&S .102" or .104" Copper-			
weld	L-7010	3-102D	8.10
10 B&S .102" or 12 NBS .104"			
Copper	L-7016	1-102C	5.00
17 or 18 Copperweld or Bronze			
Drop Wire	L-7018	3-045B	2.25

# 20

# Nicotap Sleeves



# For Steel to Steel

Cat. No.	Mfr. No.	Gauge BWG to BWG	Use Tool Groove	Price per 100
L-6837	T2-109-D	$12 to 12 \\ 12 to 14$	D	\$11.03
L-7283	T2-109-083-D		D	15.78

# For Copper, Copperweld and Bronze

Cat. No.	Mfr. No.	Gauge B&S to B&S AWG to AWG	Use Tool Groove	Price per 100
L-6832	T2-045-B	17, 18, 19 to 17, 18, 19	17-2	\$4.13
L-7149	T1-064x045C	14 to 17-18	C	13.88
L-7251	T1-080x045C	12 to 17, 18	C	13.88
L-7254	T1-080x064C	12 to 14	$\mathbf{C}$	13.88
L-7249	T1-080-C	12  to  12	C	9.00
L-7257	T1-102x045D	10 to 17 or 18	D	15.00
L-7259	T1-102x051D	10 to 16	D	15.00
L-7262	T1-102x064D	10 to 14	$\mathbf{D}$	15.00

# For Steel to Copper, Copperweld and Bronze

Cat. No.	Mfr. No.	Gauge BWG to B&S	Use Tool Groove	Price per 100
L-6839	T2-109x045D	12 to 17 or 18	D	\$15.78
L-7281	T2-109x064D	12 to 14	D	15.78
L-6837	T2-109-D	12 to 10	D	11.03

# **Nicopress Reducing Sleeves**

TUDING T CRONVENC

Used for splicing two wires of different sizes. Reductions and tool grooves are listed below.

# For Copper Wire to Drop, Bridle, Inside and Line Wire

Cat. No.	Mfr. No.	Gauge B&S to B&S	Use Tool Groove	Price per 100
L-6842	2-045 x 036 B	17 to 19,20,22	17-2	\$4.50
L-6949	1-080 x 045 C	12 to 17,18	C	6.42
L-6953	1-080 x 064 C	12 to 14	$\mathbf{C}$	6.42
L-6957	1-102 x 045 C	10 to 17.18	C	7.50
L-6961	1-102 x 064 C	10 to 14	C	7.50
L-6963	1-102 x 080 C	10 to 12	C	7.50
	For Galva	nized BB Line Wi	re	

Cat. No.	Mfr. No.	Gauge BWG to BWG	Use Tool Groove	Price per 100
L-6987	4-109 x 083 C	12 to 14	C	\$8.18
L-6989	2-109 x 083 D	12 to 14	D	8.18
L-6993	2-134 x 109 J	10 to 12	J	15.71

## Reducing Sleeves for Galvanized Line Wire to Drop, Bridle and Inside Wires

		Gauge	Use	Price
		BWG to	Tool	per
Cat. No.	Mfr. No.	B&S	Groove	100
L-7005	4-109 x 045 C	12 to 17,18	C	\$8.18
L-7032	2-109 x 045 D	12 to 17,18	D	8.18

# Nicopress Type H Sleeves

Used for lap-splicing telephone cable conductors to terminal block conductors.

Price
color per
Code 100
lue \$1.65
lain 1.65
ted 1.65
-

Prices shown are subject to change without notice.

Price

# Nicotap Sleeves For Multi-Pair Rural Distribution Wire

			Use	
		AWG	Tool	Price
Cat. No.	Mfr. No.	Gauge	Groove	per 100
L-7068	1727B	19, 20, 22, 24 to 14	17-2	\$3.38
L-7089	1744B	19, 20, 22, 24 to 17–18	17-2	3.38

# **Nicopress Insulated Sleeves**

# F-F-F-

A factory-assembled unit composed of three integral parts. The inner-most part is a short, stout copper sleeve ensuring high conductivity. The intermediate part is a plastic insulating sleeve covering the copper sleeve and extending a short distance beyond each end of the outer part which is a copper jacketing sleeve.

Cat. No.	Mfr. No.	Wire Size AWG	Use	Price Each
L-6811	3319	19	Rural	\$9.30
L-6431	3322	22	Suburban	9.30
L-6810	3324	24	Urban	9.30

### Nicopress Offset Dead-Ends Conner for Conner Wire

	Coppe	in the oupper the	0	
		B&S	Use Tool	Price
Cat. No.	Mfr. No.	Gauge	Groove	per 100
L-7015	91-080-C	12	C	\$7.49
L-7011	91-102-C	10 (or 12 NBS)	$\mathbf{C}$	8.75

# Copper, for Copperweld Wire

Cat. No.	Mfr. No.	AWG Gauge	Use Tool Groove	Price per 100
L-6889	91-080-D	12	D	\$13.10
*L-7013	93-102-D	10	D	14.17
*Bronze	sleeve for .102 inch	or .104	inch high or	extra-high

strength Copperweld line wire.

# Galvanized Steel, for BB Galvanized Wire

Cat. No.	Mfr. No.	BWG Gauge	Use Tool Groove	Price per 100
L-7027	95-083-C	14	C	\$10.95
†L-7023	94-109-C	12	Č	9.53
†Indicates	Galvanized Bron	nze Sleeve.		

## Galvanized Steel, for Galvanized "85" Wire

Cat. No.	Mfr. No.	BWG Gauge	Use Tool Groove	Price per 100
L-7007	95-109D-85	12	D	\$15.75
Galvanized	Steel, for Galv	anized "1	35" and "19	0" Wire

o an annicoa	oreen rer ear	rannized ise	and in	
		BWG	Use Tool	Price
Cat. No.	Mfr. No.	Gauge	Groove	per 100
L-7009	95-109D-135	12	D	\$18.38

# Nicopress Made-Up Dead-Ends



Simply slips over the insulator, the line wire is inserted into the sleeve section and the compressions made with the standard Nicopress tool.

Cat. No.	Mf. No.	Line Wire	Price per 100
67-080D	67-080D	12 AWG Copperweld or Copper	\$17.50
67-102D	67-102D	10 AWG Copperweld or Copper	21.59
67-109D85-135	67-109D85-135	12 BWG "85" or "135" Galvanized Steel	25.66
67-109 <b>D</b> -190	67-109 D 190	(12 BWG "190" or "195") Galvanized Steel	29.79

# **Nicopress Splice Separators**

Efficiently separate and insulate splices in drop wire and one pair parallel ("C" Rural) distribution wire. Easily snap be-tween the two splices and the assembly and adjacent wire quickly taped.

Cat. No. Mfr. No.		Wire Size and Type	Price per 100
L-6800	3456-B	{Drop Wire 17 & 18 AWG	\$2.25
L-6881	3457-CD	One Pair Parallel ("C" Rural) Distribution Wire 12 AWG, 14 AWG, 14 BWG	3.38

# **Nicopress Tools**

# For Communication Line Wire



Two-groove tools for splicing and dead-ending.

		Length	Wt.	Price
Cat. No.	Mfr. No.	Inches	Lbs.	Each
L-7527	31 DC	113/4	2	\$9.60
L-7518	31 DJ	$11\frac{3}{4}$	2	9.60
L-7519	31 CJ	113/4	2	9.60

Also available in EJ, DE and CE groove combinations.

# For Telephone Drop, Bridle and Inside Wire



Two grooves.	A and B.	Small, light	and compact.
--------------	----------	--------------	--------------

Cat. No.	Mfr. No.	Length Inches	Wt. Oz.	Price Each
L-7530	17-2	8	9	\$3.00

# For Compressing Insulated Sleeves



For use on rural or urban distribution wire.

		Length	Wt.	Price
Cat. No.	Mfr. No.	Inches	Oz.	Each
L-7528	D-17	81/4	$9\frac{1}{2}$	\$3.90

# Nicopress Tool Holsters

A leather holster for carrying Nicopress tools. Attaches to lineman's belt.

. 59			Wt., Lbs.	
.66	Cat. No.	For Tool Nos.	per Dozen	Price Each
.79	L-4810 L-4821	L-7527, L-7518 and L-7519 L-7530 and L-7528	4 3	\$1.60 1.20

# POLE LINE HARDWARE

NOW . . . IMMEDIATE SHIPMENT OF ANY HARDWARE ITEM IN THIS CATALOG FROM OUR GENOA WAREHOUSE. ON HARDWARE ORDERS FOR 300 LBS. OR MORE, WE PAY THE FREIGHT!



The ideal guy anchor for permanent construction. Made of malleable iron. Easy to install and expand. Expanding plates and spreader arms are designed to cut down earth resistance and insure even expansion without distorting rod. Expanding blades with cutting edge sliding horizontally on base plate allow anchor to be installed in heavy shale. When expanded, plates contact solid earth at every point around base plate. Heavy ribbed base plate has nut housing feature, allowing anchor to be locked solidly on rod; this and heavy expanding arms give 100 per cent safety factor. Complete, ready to install.

		Two Wo	ay Anc	hor		
Cat. No.	Mfr. No.	Size Anchor and Hole In.	Max. Rod Size In.	Area Ex- panded Sq. In.	Wt. Lbs. per 100	Price Each
L-2030	62	6	5/8 3/4	55	685	\$1.80
L-2036	82	8	3/4	100	1130	2.90
		Three W	ay An	chor		
L-2042	633	6	5/8	65	780	\$2.25
L-2045	834	6 8 8 8	5/8 5/8 3/4 3/4	90	1120	2.90
L-2048	836	8	3/4	110	1380	3.55
L-2051	8310	8	3/4	125	1515	3.80
		Four W	ay And	hor		
L-2063	84-3/4	8	3/4	125	1650	\$4.30
L-2069	104	10	1	210	3050	7.45

# Screw Anchors

Has a forged eye with three circular grooves. When used with a single guy, load is centralized in center groove; used with two guys, load is divided uniformly on outer grooves. The eye will accommodate  $1\frac{1}{4}$ -inch bar used to twist anchor into earth.

Cat. No.	Mfr. No.	Diameter Wing Inches	Diameter Rod Inches	Length Feet	Wt. Lbs. per 100	Price Each
L-2098	J6524	4	3/4	41/2	765	\$2.60
L-2102	J6526	6	3/4	51/2	1065	3.85
L-2104	J6528	8	1	51/2	2016	6.57
L-2107	J6530	10	11/4	$5\frac{1}{2}$	3025	9.68
L-2110	J6550	10	11/4	8	4275	11.03

# Chance 8-Way Steel Expanding Anchors



The Chance 8-way steel expanding anchor has eight steel blades that expand to form a cone shaped square. They distribute the load evenly all the way around the anchor. There are no nonholding areas between blades. The construction of the anchor is sturdy but simple. There are no hinges, moving parts, or mechanical devices to hinder its smooth opera-

tion. A nut retainer on the base helps in pushing the anchor down into the hole and reinforces the base plate. Anchors are coated with a special asphalt paint to protect them during handling and to guard against corrosive conditions when installed.

Cat. No.	Mfr. No.	Hole Size In.	Rod Diam., In.	Rod Lgth. Ft.	Approx. Wt., Lbs. per 100	Price Each
L-2039	6860	6	1/2 5/8	678	503	\$1.35
L-2037	6870	6	1/2 5/8	678	504	1.55
L-2038	88100	8	5/8 3/4	78	875	2.35
L-2040	88115	8	5/8 3/4	78	887	2.40
L-2041	88135	8	5/8 3/4	78	932	2.45
L-2044	1082	10	1	10	1865	4.80

### Ultimate Soil-Anchor Holding Strength — Pounds No Safety Factors Included

Cat. No.	Mfr. No.	Class 3	Class 4	Class 5	Class 6	Class 7
L-2039	6860	10000	8500	7000	5500	4000
L-2037	6870	16000	14000	11000	8500	5000
L-2038	88100	22000	18500	15000	13000	8000
L-2040	88115	24500	20500	17000	14000	9000
L-2041	88135	26500	22000	18500	15000	10000
L-2044	1082	31000	26500	21000	16500	12000

# Thimbleye Threaded Anchor Rods

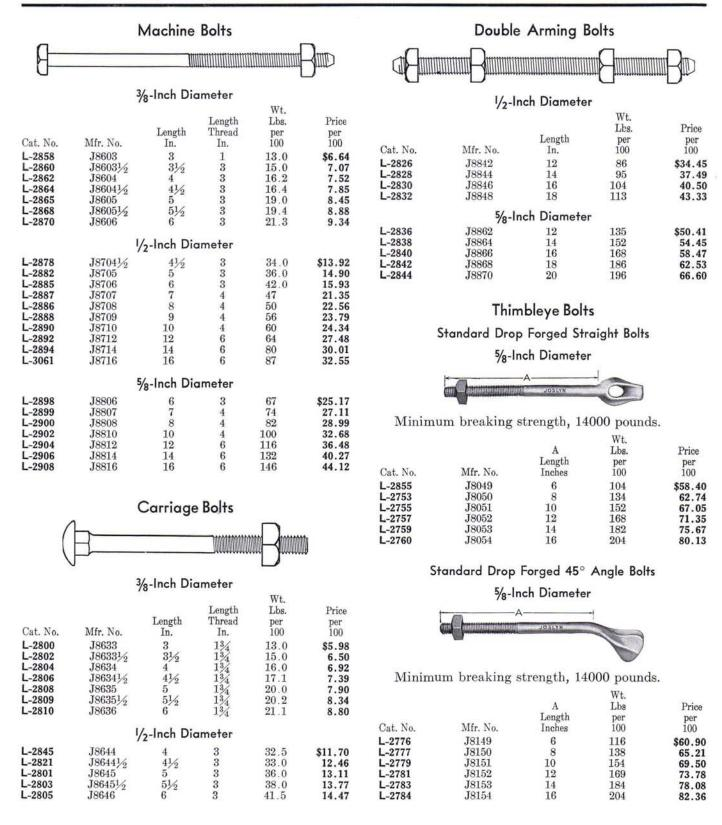


Cat. No.	Mfr. No.	Diam. In.	Length Fect	Weight Pounds per 100	Price per 100
L-6156	J7405	1/2	5	350	\$120.01
L-6158	J7406	1/2	6 7	410	135.07
L-6160	J7407	1/2	7	470	150.14
L-6162	J7415	5/8	5	550	164.59
L-6164	J7416	5/8	6	650	188.66
L-6166	J7417	5/8	7	750	212.75
L-6168	J7418	5/8	8	850	236.81
L-6176	J7427	3/4	7	1090	298.32
L-6178	J7428	3/4	8 9	1240	334.12
L-6179	J7429	3/4	9	1390	369.96
L-6173	J7430	34	10	1540	405.77
L-6172	J7438	1	8	2250	665.45
L-6267	J7439	1	9	2530	734.09
L-6269	J7440	1	10	2810	802.71

Double and tripleye rods also available.

Orders of 300 lbs. or more of hardware to states of Connecticut, Delaware, Illinois, Indiana, Iowa, Kentucky, Maine, Maryland, Massachusetts, Michigan, Minnesota, Missouri, New Hampshire, New Jersey, New York, Ohio, Pennsylvania, Rhode Island, Vermont, Virginia, West Virginia, Wisconsin are shipped freight prepaid. All orders of less than 300 lbs. of hardware are shipped F.O.B. Chicago or Pittsburgh and proportional freight is allowed. For delivered prices to states of Alabama, Arkansas, Florida, Georgia, Kansas, Louisiana, Mississippi, Nebraska, North Dakota, North Carolina, South Carolina, South Dakota, Oklahoma, add approximately 2 to 5 per cent to prices shown.

For delivered prices to states of Colorado, Montana, New Mexico, Texas, Wyoming add approximately 5 to 13 percent to prices shown. Prices shown are in Eastern or Zone 1.



Note: Larger sizes and larger diameters can be furnished on request.

**Reliable Strandvises** 



For quick, easy dead-ending of messenger strand. Assemble the pieces as shown above and push strand through strandvise. Use short bail for eye type hardware, long bail for strain insulators.

Cat. No. Mf	r. No.	Description		25 to 100
L-7221 5	100 For 1	4-In. Strand; Short Bail		
Sarro Laterna - Lat		Eye Type Hardware	\$114.00	\$108.00
L-7203 5		16-In. Strand; Short Bail	100120-0000	1212227223
	for	Eye Type Hardware	134.00	127.50
L-7205 5	102 For 3/	8-In. Strand; Short Bail	165.00	157.00
L-7223 5	150 For 1	4-In. Strand; Long Bail		
	for	Strain Insulators	118.00	112.00
L-7207 5	151 For 5	16-In. Strand; Long Bail		
	for	Strain Insulators	147.00	140.00
L-7211 5	152 For 3/	8-In. Strand ; Long Bail	179.00	170.00

Reliable Strandlinks

For splicing steel strand messenger and changing guy installations. Splice is made by merely pushing ends of strand into the link. Makes a permanent splice that is stronger than the strand itself.

			-Price	per 100
Cat. No.	Mfr. No.	. Description	1 to 24	25 to 100
L-7217	5000	Strandlink for 1/4-In. Strand	\$105.00	\$99.00
L-7213		Strandlink for 5/6-In. Strand	121.00	
L-7214	5002	Strandlink for 3/8-In. Strand	141.50	135.00
L-7225	5022	Reducer Strandlink for 3/8 to		
		5/16-In. Strand	155.00	146.00

# Lag Screws



Furnished with sharp wood screw threads only.

# 1/4 and 5/16-Inch Diameters

	/* //		6 (Tel: 17)	
Cat. No.	Mfr. No.	Size Inches	Wt., Lbs. per 100	Price per 100
L-6481	J87211/2	1/4 x11/2	2.5	\$4.57
L-6482	J8722	1/4 x2	3.0	4.97
L-6484	J87221/2	$\frac{1}{4} \times \frac{21}{2}$	3.3	5.37
L-6486	J8732	$\frac{5}{16}$ x2	5.0	5.54
L-6488	J87321/2	5/16x21/2	5.8	5.93
L-6490	J8733	5/16x3	6.5	6.50
L-6492	J87331/2	5/16x31/2	7.7	7.04

# 3/8, 1/2 and 5/8-Inch Diameters

The 3/8 and 1/2-inch sizes have upset shoulders. Unless otherwise specified, furnished with Fetter

Drive threads. Size Wt., Lbs. Pri Cat. No. Mfr. No. Inches per 100 per 1 L-6496 J8743 3/8x3 10.0 \$6. L-6498 J87431/2 3/8x31/2 12.1 7. L-6500 J8744 3/8x4 3/8x41/2 13.1 7 L-6502 J87441/2 14.2 8. J8746 17.7 L-6504 3/8x6 9. L-6508 J8753 2x3 19.1 8. L-6510 J87531/2 2x31/2 21.0 9. 24.2 L-6512 J8754 10. 6x4 J87541/2 26.0 L-6514 6x41/2 10. J8755 L-6479 28.4 /sx5 11.

Prices shown are subject to change without notice.

### 24

# Support Brackets For Rural Distribution Wire





For automatic deadending and splicing the 109 steel messenger which supports the 6 pair rural distribution wire. The deadend or wirevise is in one piece, but one end can be freed to assemble around insulator spools or through thimbleyes. Standard package 25.

			Wire	-Price	per 100_
Cat. No.	Mfr. No.	Description	Size	1 - 99	100 - 499
L-7969	5058	Wirevise	12 BWG .109	\$52.50	\$49.85
L-7966	5059	Wirelink	12 BWG .109	35.00	33.25
L-7978	*5059N	Wirelink	12 BWG .109	59.00	53.10
*Neop	rene cover	red.			

Support Brackets for copper and copperweld wire with copper tubes, bronze jaws and yoke, and stainless steel bail.

L-7974	5078	Wirevise	$\left\{ \begin{array}{c} 9 \& 10 \text{ AWG} \\ .102114 \end{array} \right\}$	\$65.00	\$62.00
L-7976	5079	Wirelink	$\left\{ \begin{array}{c} 9 \& 10 \text{ AWG} \\ .102114 \end{array} \right\}$	45.00	43.00

# Brackets

# For Rural Distribution Wire

"B" Wire Pole Bracket supports the rural distribution wire at the pole. The steel support is held by the clamp and the wire rests in the curved bracket. The bracket is attached to the pole with two 3/8 x 4inch fetter drive lag screws.

"C" Wire Bracket is for supporting rural distribution wire beneath a crossarm. Place this bracket on the lowest arm as close to the pole as possible. n . .

Cat. No.	Mfr. No.	Description	per 100
L-3119	J8236	"B" Wire Pole Bracket	\$96.24
L-3121	J8235	"C" Wire Bracket	160.81

# Square and Round Washers

# Square Washers for Guy Rods

Cat. No.	Mfr. No.	Size Inches	For Rod Size, In.	Wt., Lbs. per 100	Price per 100
L-7707	J1073	2 x2 $x\frac{1}{8}$	1/2	13.6	\$3.96
L-7708	J1074	2 x2 $x^{1/8}$	5/8	13.5	3.96
L-7709	J1075	21/4 x21/4 x3/16	1/2	25.3	6.50
L-7710	J1076	21/4 x21/4 x3/16	3/4	24.0	6.50
L-7712	J1078	3 x3 x <sup>3</sup> /16	5/8 and 3/4	47	13.37
L-7714	J1079	3 x3 $x_{4}^{1/4}$	5/8 and 3/4	64	16.65
L-7717	J1077	31/2x31/2x3/8	3/4	128	32.78
L-7716	J1080	4 x4 x3/16	5/8 and 3/4	81.0	21.77
L-7718	J1082	4 x4 $x_{4}^{1/4}$	5% and 34	111.0	29.49
L-7719	J1081	4 x4 $x^{1/2}$	1	230	60.44

# Square Curved Washers

er	Cot No	Mfr. No.	Size	Size	Wt., Lbs.	Price	
	Cat. No.			Hole, In.	per 100	per 100	
	L-7722	J6822	21/2x21/2x3/16	11/16	31.0	\$8.50	
ice	L-7727	J113	3 x3 $x_{4}^{1/4}$	11/16	59.0	16.03	
100	L-7724	J6823	3 x3 $x_{4}^{1/4}$	13/16	59.0	16.12	
. 64	L-7726	J133	$3\frac{1}{4}x3\frac{1}{4}x\frac{1}{4}$	13 16	72.0	19.77	
.15	L-7715	J6829	4 x4 $x_{4}^{1/4}$	7/8	110.0	28.42	
.59			Round Wo	ashers			
.43			0.D.	Size	Wt., Lbs.	Price	
.85	Cat. No.	Mfr. No.	In.	Hole, In.	per 100	per 100	
.57	L-7700	J1084	1	7/16	1.6	\$1.06	
.28	L-7702	J1085	11/4	9/16	2.1	1.29	
.97	L-7704	J1086	13%	9/16	4.2	1.98	
.79	L-7706	J1088	13/4	11/16	8.0	3.59	

# Copperweld Telephone Ground Rods With Annealed Copper Pigtails

Cat. No.	Mfr. No.	–SIZE– Diam. Lgth. In. Ft.	Pigtail Inches	Wt., Lbs. per 100	1-24 Price per 100
L-6222 L-6224	J7105 J7106	3/8x5	18 18	195     230	\$96.40
L-6224	J7305	<sup>3</sup> / <sub>8</sub> x6 <sup>1</sup> / <sub>2</sub> x5	18	230	111.40 180.30
L-6228	J7306	1/2x6	18	395	207.40
L-6230	J7307	1/2x7	18	455	234.70

Hot Dip Galvanized

# Without Wire

When ordering rods with hole add suffix letter A to catalog number.

Cat. No.	Mfr. No.	—SIZE— Diam. Lgth. In. Ft.	Wt., Lbs. per 100	Price per 100
L-6234	J5305	3/8x5	190	\$58.19
L-6236	J5306	6	230	67.68
L-6238	J5315	1/5x5	325	88.63
L-6231	J5316	6	390	103.97
L-6235	J5326	5⁄8x6	600	154.53

# With Wire

Has five turns of .104 inch tinned copper wire (free end 18 inches long) soldered to the upper end of the rod, insuring a proper electrical connection.

Cat. No.	Mfr. No.	—SIZE— Diam. Lgth. In. Ft.	Wt., Lbs. per 100	Price per 100
L-6240	J1098	1/2x5	340	\$125.17
L-6244	J1099	6	400	140.66
L-6250	J1100	5%x6	605	195.14
L-6247	J1148	8	810	240.83

# **Reliable Galvanized Steel** Kling Klamps For Steel Rods and Pipes

Heavily galvanized; provided with tinned washers to clamp small copper or iron ground wires. Galvanized steel setscrews have cupped points to bite into rods.

Standard package, 100.

		Rod Size		PRICE PER 100	
Cat. No.	Mfr. No.	Max.	Min.	1 to 9	10 to 99
L-5058 L-5060	K48 K58	1/2 5/8	$\frac{3}{8}{1/2}$	\$30.00 35.00	\$28.50 33.75

Bronze—For Copper and Copperweld Rods

L-3583	E48	1/2	3/8	\$30.00	\$28.50
L-3587	E58	5/8	1/2	33.90	32.25
L-3623	E68	1/2 5/8 3/4	3/8 1/2 5/8	37.70	35.85




# Reliable Adjustable Station Ground Clamps

For Grounding of Communication Circuits For telephone, radio and signal circuit station grounds.

Screws and nuts have close-fitting threads.

Standard package, 100.

		PIPE SIZE		Ship. Wt., Lbs.	-PRICE PER 100- 500	
Cat. No.	Mfr. No.	Max.	Min.	per 100	1 to 499	& Over
L-3412	1	$1\frac{1}{4}$	3/8	6	\$16.75	16.50



\*Center bolt is reversible.

# Suspension Clamps



1-Bolt Type. Used for light cables and on cable arms. Furnished without a bolt, the 5/8-inch through bolt being used both for attaching clamp to pole and

tightening clamp on strand. **3-Bolt Type.** Used for heavy cables and long spans. Furnished with but two ½-inch high carbon steel track bolts, the center hole for a 5/8-inch through bolt. .....

Cat. No.	Mfr. No.	No. of Bolts	Lgth. In.	For Use on Size Strand Inches	Wt. Lbs. per 100	Price per 100
L-3416 L-3418	J1095 J1096	$\frac{1}{3}$	$21/_{2} \\ 53/_{4}$	$\frac{1}{4}$ to $\frac{7}{16}$ $\frac{1}{4}$ to $\frac{7}{16}$	$\begin{array}{c} 76 \\ 220 \end{array}$	\$25.11 75.65

# Diamond Span Clamps



Used to take off drop wire leads along spanand for pulloffs to hold cable away from trees and so avoiding use of tree guards. Can be used either with suspended cable or lashed cable.

cu .

			Ship.		
2.0.22	2.22.122.)		No. in	Wt., Lbs.	Price
Cat. No.	Mfr. No.	Style	Ctn.	per 100	per 100
L-3421	869	$\mathbf{C}$	100	41	\$37.20

# Span Clamps

# Hot Dip Galvanized



Consists of a No. J1095 suspension clamp fastened with a bolt to a spreader strap. Two No. J2586 two-groove

knobs are fastened with stove bolts to the straps for service drops between spans. Wt The n.:--

		WU., LDS.	Frice
Cat. No.	Mfr. No.	per 100	per 100
L-3424	J7910	139	\$60.28

# Western Union Steel Pins

and a		With	Short Shar	nk	
	Cat. No.	Mfr. No.	Diameter Shank Inches	Wt. Lbs. per 100	Price per 100
	L-5698 L-5700	J1193 J1195	$\frac{1}{2}{\frac{5}{8}}$	$\frac{44}{65}$	\$34.96 54.30
4		With	Long Shan	k	
-	L-5696 L-5697	J1190 J1191	1/2 5/8	70 104	\$37.37 56.10

# Old Style Western Union Single Circuit Type **Transposition Brackets**

3/8" B Round JOSLYN Hole 7/16" Square Hole 5/16 17/32" Round Hole

Furnished without bolts, pins or wood screw. Made of 11/4x5/16inch steel.

No. 451 requires 2-inch x No. 14 round head wood screw, 1/2inch short shank Western Union Pin and <sup>3</sup>/<sub>8</sub>x4-inch carriage bolt.

No. J450 requires 2-inch x No. 14 round head wood screw, 1/2inch short shank Western Union Pin and 3/8x41/2-inch carriage bolt.

	Price			
Mfr. No.	A	В	per 100	100
J451	$\frac{23}{4}$	33/4	239	\$79.56 82.95
	J451	Mfr. No. A		Mfr. No. A B per 100

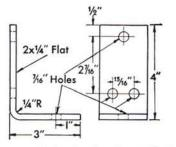
# Flat Cross Arm Braces

1 7/32 x 7/32-Inch Size

A.S.T.M. A107 .35/.50 Carbon

ITE HOLE			16"HOLE		
		LENGTH-			-ĂI" -
Cat. No.	Mfr. No.	For Arms with Brace Bolt Spacing Inches	Length Inches	Weight Pounds per 100	Price per 100
L-3036 L-3038 L-3040 L-3042 L-3044 L-3046	J7020 J7022 J7024 J7026 J7028 J7028 J7030	25 28 32 33 36–38 42	20 22 24 26 28 30	$135 \\ 150 \\ 165 \\ 175 \\ 190 \\ 200$	\$37.05 40.46 43.88 47.26 50.73 54.19





Used with porcelain knobs for telephone service drops, fastened to pole with 3/8-inch lag screws.

Cat. No.	Mfr. No.	Wt., Lbs. per 100	Price per 100	
L-3116	J1202	96	\$28.04	4

26

Prices shown are subject to change without notice.

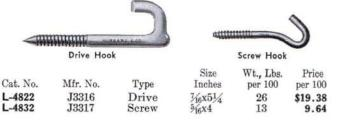
# TCI Library- http://www.telephonecollectors.info/

# Pole Steps

1

		новалложсо		
Cat. No.	Mfr. No.	Size Inches	Wt., Lbs. per 100	Price per 100
L-7198 L-7196	J1116 J1117	<sup>9</sup> / <sub>16</sub> x 9 5/ <sub>8</sub> x 9	73 80	\$26.65 29.70
L-7202 *E.E.I	*J1118 I. Standard.	5⁄8x10	95	31.69

# Drive and Screw Hooks



# **Diamond Angle Screw Fixtures**



For attaching knobs for drop wiring. On brick or stone, use multi-size screw anchors.

Cat. No.	Mfr. No.	Size Inches	Shank Inches	Price per 100
L-4212	840	516	$21/4 \\ 31/2$	\$10.35
L-4214	841	3/8		17.10

# **Diamond Drive Rings**



Serves the same purpose as bridle rings. Drive like an ordinary nail-easy to install. Hot galvanized.

Diam. Eye Length Cat. No. Mfr. No. Inches Inches	Price per 100
L-6090 801 1/2 2	\$1.20
L-6086 804 5% 21/2	2.20
L-6086 804 58 21/2 L-6088 805 78 234	3.20



# Galvanized Bridle Rings

Wood screw thread, hot dip galvanized. Use multi-size screw anchors to install in masonry.

Diam

No.	Mfr. No.	Style	Eye Inches	Price per 100
66	814	E	5/8	\$3.00
68	812	C	114	6.50
70	810	A	15/8	7.50





Mfr. No.	Wt., Lbs. per 100	Price per 100
D	1	\$1.21

Cat. N L-606 L-600 L-60

# Diamond DHD Hammer Drive Anchors Hot Galvanized

Made of aluminum, with steel nails. For attaching trim, etc., to concrete. Holds greater load when

117.

fastened to stone than wood screw of same diameter screwed into wood. Simply drill hole, place shield through hardware and hammer nail in.

Packed with nails in same container.

		1.25		Wt. Lbs.	1211
1272231112521		, In		per	Price
Mfr. No.	*0.D.	Lgth.	Pkg.	100	per 100
4314	3/16	7/8	100	1	\$4.30
4320		114	100	11/8	4.86
4416	1/4	1	100	11/2	5.40
4420	14	11/4		2	5.94
4528	5/16	134	100	31/2	8.64
4536		$2\frac{1}{4}$	100	41/2	9.72
4632	3/8	2	100	$6\frac{1}{2}$	10.80
	$\begin{array}{r} 4320 \\ 4416 \\ 4420 \\ 4528 \\ 4536 \end{array}$	$\begin{array}{cccc} \text{Mfr. No.} & \text{*O.D.} \\ & 4314 & 3_{46} \\ & 4320 & 3_{46} \\ & 4416 & 1_4 \\ & 4420 & 1_4 \\ & 4528 & 9_{16} \\ & 4536 & 9_{16} \end{array}$	$\begin{array}{cccccccccccccccccccccccccccccccccccc$	$\begin{array}{c ccccccccccccccccccccccccccccccccccc$	$ \begin{array}{c ccccccccccccccccccccccccccccccccccc$

\*Use same diameter drill as o.d. of anchor shown.

# Diamond Multi-Size Screw Anchors

			<b>\$6</b>		
Cat. No.	Mfr. No.	†Size	Drill Size In.	Ship. Wt., Lbs. per 100	Price per 100
L-2148	5212	6- 8x 3/4"	1/4	1	\$3.40
L-2151	5224	$6-8x1\frac{1}{2}''$	1/4	13/4	3.81
L-2154	5316	10-14x1''	516	134	3.81
L-2155	5324	10-14x11/2"	5/16	212	5.44
L-2158	5516	16-18x1"	3/0	23/4	4.25
L-2159	5524	16-18x11/2"	3/0	4	6.12
L-2160	5628	20-24x134"	2/16	51/4	6.80

†First two numbers in column show standard size of wood screws which can be used ; last number shows length of anchor.



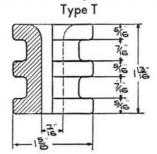
Furnished with a screw. Heavy nut. Full diameter. Lead allow sleeve. Free turning threads. Open back type. One calking tool in each box of anchors without extra charge. 50 in pkg. Price

Cat. No.	Mfr. No.	Bolt Size	per 100
L-2142	3040	1/4-20	\$8.58
L-2141	3030	$\frac{1}{4}$ -20 10-24	5.85

# **Drop Wire Clamps**

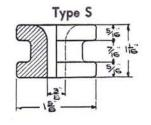
Cat. No.	Mfr.No.	Description	Type Drop Wire	Price per 100
L-3432	PS-3	All Stainless-with Shim	(For Dumbbell )	\$16.40
L-3433	PS-4	Stainless Wedge and Bail	Drop Wire	
		Aluminum Shell and Shim	Nos. 20-17	13.65
L-3434	P-1	All Stainless-No Shim	For Non-rein- forced Parallel	15.90
L-3435	P-2	Stainless Wedge and Bail Aluminum Shell—No Shim	and Twisted Pair Nos. 20– 17	13.15
L-3436	PR-1	All Stainless-No Shim	<b>N</b> -1	18.50
L-3437	PR-2	Stainless Wedge and Bail		
		Aluminum Shell—No Shim	For Rein- forced Parallel	13.65
L-3439	PRS-3	All Stainless-with Shim	20-17and16-14	19.00
L-3441	PRS-4	Stainless Wedge and Bail Aluminum Shell and Shim	Twisted Pair	14.20

# Porcelain Telephone Knobs

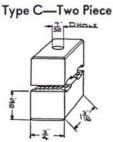


per 1000 Cat. No. Mfr. No. Description L-5094 т Two Groove..... \$77.15

Price







Introduced only a few years ago, the Type C twopiece knob is one of the most popular in use today. Fastened to surfaces with No.  $10x2\frac{1}{2}''$  round head wood screw. Drico

			THEE
			per
Cat. No.	Mfr. No.	Description	1000
L-5090	С	Two Piece	\$42.95

# **Diamond Insulated Screw Eyes**

# Hot Galvanized Screw Eye



Porcelain ring has diagonal opening which allows easy insertion of wires and when pulled taut it cannot become released from ring. Porcelain is glazed on interior surface of ring and on surfaces of slot.

If used in masonry, use multi-size screw anchors. Opening in all sizes, 3/2 inch.

Packed in containers of 100.

en., In.— Shank	Wt., Lbs. per 100	per 100
12	85 95	\$9.24
$\frac{11}{8}{21/8}$	180 190	15.54 16.80
	Shank 1 2 11/8	Shank         per 100           1         85           2         95           11/8         180

Prices shown are subject to change without notice.

1.000

L-5092

 $\mathbf{S}$ 

Approx

# Malleable Iron Pole Hardware

Washers Malleable Iron-Hot Dip Galvanized



**Round-Flat** 

Designed for greater strength and added resistance to corrosion. Reinforced rib design puts metal where strength re-quirements dictate. Each design includes a heavy boss around the bolt hole. Radial ribs extend from the boss to the outer edges of the washer to reinforce the washer against compressive or dishing loads.

		Square	-Curved			
Cat. No.	Size In.	Max. Bolt Diam. In.	Thick at Boss In.	Wt. Lbs per 100	Std. Pkg	*Zone 1 Per 100
P141 P141A P143 †P143A P144	$\begin{array}{r} 2\frac{1}{4}x2\frac{1}{4}\\ 2\frac{1}{4}x2\frac{1}{4}\\ 3 \\ 3 \\ 3 \\ 4 \\ 4 \\ x4 \end{array}$	5/8/4/8/4/4	1/4 1/4 5/16 3/8 7/16	$26 \\ 24 \\ 54 \\ 60 \\ 106$	$200 \\ 200 \\ 100 \\ 100 \\ 50$	\$7.39 7.39 13.94 14.02 24.71
† <b>P56</b>	21/4x21/4	5/8	re-Flat	20	250	\$5.65
P56A	$2\frac{1}{4}x2\frac{1}{4}$	3/4 Rout	1/4 nd-Flat	24	250	5.65
P54 P55	2½ Dia. 2½ Dia.	1/2	1/4 3/2	$\frac{15}{30}$	$250 \\ 200$	\$6.18 8.85
P84	3 Dia.	5/8 3/4	$\tilde{v}_{16}$	40	100	11.89

†REA telephone accepted.

Guy Hooks Malleable Iron-Hot Dip Galvanized



An efficient and economical transition piece for use between

An efficient and economical transition piece for use between the thru bolt and down guy. Ear design permits easy attachment of most types of guy loops and clamping device bails at any angle—0 to 90 degrees —at any time during construction. After the guy hook is at-tached to the pole, the guy strand loop or bail can be turned at right angles to the longitudinal axis of the guy hook, slipped over first one ear, then the other, and finally, rotated to the pulloff position. Once attached the guy strand cannot jump off or become otherwise disengaged until the loop or bail is again rotated to the horizontal position.

For maximum performance, guy hook should be backed up by curved reinforced rib design washers.

PX85 5/8 3/8 13/8 49 100 P135A 15/8 3/6 11/2 122 50	Cat. No.	Max. Bolt Diam. In.	Max. Strand Diam. In.	Thim- ble Diam. In.	Wt. Lbs. per 100	Std. Pkg.	*Zone 1 Per 100
P133A 134 1/2 11/2 150 50	P135A	5/8 ‡5/8	3/8 7/16	$     \begin{array}{c}       13/8 \\       11/2 \\       11/2     \end{array} $	122	50	\$17.48 34.57 41.69

# Guy Hooks with Integral Spurs

Malleable Iron-Hot Dip Galvanized



Same design, installation and performance advantages of the regular guy hooks with following features:

More economical since separate lag screw is not required.

Less pieces for lineman to juggle. Eliminates possibility of loose hardware.

Cat. No,	Max. Bolt Diam. In.	Max. Strand Diam. In.	Thim- ble Diam. In.	Wt. Lbs. per 100	Std. Pkg.	*Zone 1 Per 100
P135AX	5/8	7/16	$1\frac{1}{2}$	$\begin{array}{c} 132 \\ 160 \end{array}$	50	\$39.93
P133AX	3/4	1/2	$1\frac{1}{2}$		50	46.88

# Span Guy Hooks

Malleable Iron-Hot Dip Galvanized



For use at any angle from 0 to 30 degrees with the horizontal. Accepts all types of guy loops and clamping device bails. Attachment of the guy loop is identical with regular guy hooks and can be made at any time during construction. Reduces bending stresses on the thru bolt since the load is

imposed only 5%-inch from the surface of the pole.

Cat. No.	Bolt Hole	Max. Strand Diam. In.	Thim- ble Diam. In.	Wt. Lbs. per 100	Std. Pkg.	*Zone 1 Per 100
P137 P137A P137B P137C	5%" Clearance 5%" Tapped 34" Tapped 34" Clearance	$\frac{1/2}{1/2}$ $\frac{1/2}{1/2}$ $\frac{1/2}{1/2}$	$15_{16} \\ 15_{$	90 96 88 83	$100 \\ 100 \\ 100 \\ 100 \\ 100$	\$32.56 37.27 37.91 32.56

# Auxiliary Eyes with Square Nuts

Malleable Iron—Hot Dip Galvanized Body and Plates Hi-Strength Steel—Hot Dip Galvanized U Bolts and Nuts



An economical method of adding one or even two additional guys to any type of existing anchor rod. Can also be used for temporary guying or a pulling eye for a come along to tension guys.

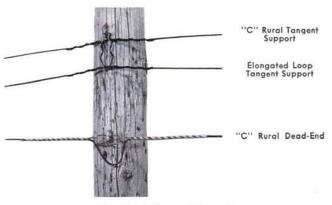
d. kg.	Per 100			Anchor Rod			Ult. Rat-	Wt. Lbs.		*Zone 1	
00 50	\$17.48 34.57	Cat. No.	Mfr. No.	Diam. In.	Size In.	Diam. In.	ing Lbs.	per 100	Std. Pkg.	Per 100	
50 bolt.	41.69	L-4147 L-4151	$\substack{\text{PA155}\\\text{PA155A}}$	$\frac{5}{8}$ - $\frac{3}{4}$ $\frac{7}{8}$ -1	$\frac{1/2}{1/2}$	$\frac{1\frac{1}{2}}{1\frac{1}{2}}$	$18,000 \\ 18,000$	$\frac{280}{360}$	$25 \\ 25$	\$173.46 206.19	

28

\*Prices shown are per 100 when standard package lots are ordered and are subject to change without notice.

# **Dead-Ends and Supports**

For "C" Rural Wire



# "C" Rural Tangent Supports

Cat. No.	Mfr. No.	Conductor	Price Each
L-7595	20 NSTS-C	2 No. 14 CW	\$.33
L-7597	22 NSTS-C	${2 \text{ No. 12 CW} \\ 2083'' \text{ Steel}}$	.34

# Elongated Loop Tangent Supports

Cat. No.	Mfr. No.	Conductor Size
L-5789	25 NSTS-14C-E	2 No. 14 CW
L-6295	25 NSTS-12C-E	$\left\{ \begin{array}{c} 2 \text{ No. } 12 \text{ CW} \\ 2083'' \text{ Steel} \end{array} \right\}$

# "C" Rural Dead-Ends

Cat. No.	Mfr. No.	Conductor Size	
L-3925	15 NSDE-14C	2 No. 14 CW	
L-3927	20 NSDE-12C	$\left\{ egin{smallmatrix} 2 \ { m No.} \ 12 \ { m CW} \ 2 \083'' \ { m Steel}  ight\}$	

# **Crossarm Tangent Supports**

		Conductor	Price
Cat. No.	Mfr. No.	Size	Each
L-5788	30 NSTS-14C-C	2 No. 14 CW	\$.48
L-5785	30 NSTS-12C-C	$\left\{ \begin{array}{l} 2 \text{ No. } 12 \text{ CW} \\ 2083'' \text{ Steel} \end{array} \right\}$	.55

# **Plastic Vibration Dampers**



# **Communication** Ties



To order ties, specify the catalog No. which corresponds to the proper insulator and wire size in the table below.

	Wire Size		Wire Siz 		Wire Si .109-Ir Galv. St	
Insulator		Price		Price		Price
No.		Each		Each		Each
H-16 & H-17	CWTW-080-A:	\$16.00 (	CWTW-102-A	\$17.00	GTW-109-A:	\$14.00
H-42 & H-45	CWTW-080-B	17.00 0	CWTW-102-B	18.00	GTW-109-B	15.00
H-56	CWTW-080-D	18.00 (	CWTW-102-D	19.00	GTW-109-D	16.00

# Strand Splices and Dead-Ends


# Splices

Mfr. No. 27 GLS-3/6	$\begin{array}{c} { m Strand} \\ { m Size} \\ { m Inches} \\ { m }_{ m 16}^{ m 36} \end{array}$	Price Each \$.72
42 GLS-5/16	24 516	.99 1.26
		1.66
Guy—Grip Dead-	Strand	Price
	$\begin{array}{c} 27  {\rm GLS-}_{36}^{3} \\ 35  {\rm GLS-}_{14}^{1} \\ 42  {\rm GLS-}_{56}^{5} \\ 50  {\rm GLS-}_{8}^{3} \end{array}$	Mfr. No.         Size           27 GLS-3/6         3/6           35 GLS-1/4         1/4           42 GLS-5/6         5/6           50 GLS-3/8         3/8           Gus-Gus-Gus-Gus-Gus-Gus-Gus-Gus-Gus-Gus-

		Size	Price
Cat. No.	Mfr. No.	Inches	Each
20 GDE-3/16	20 GDE-3/16	3/16	\$.45
25 GDE-1/4	25 GDE-1/4	1/4	.60
L-5977	30 GDE-5/16	5/16	.80
L-5979	35 GDE-3/8	3/8	.90

# Dead-Ends

# For Rural Distribution Wire (B Rural)



Galvanized Steel Dead-Ends for Galvanized Steel Wire or Messenger

Cat. No.	Mfr. No.	Line Wire or Messenger	Price Each
11GDE-083	11GDE-083	14BWG083" Diam.	\$.21
12GDE-109	12GDE-109	12BWG109" Diam.	.25

### Copperweld Dead-Ends for Copperweld and Copper Line Wire and Messenger

100				200			Price
				No.	Mfr. No.	Line Wire or Messenger	Each
	Wire	Material		11CWDE-080	11CWDE-080		\$.20
	Size	Diam.	Price	12CWDE-102	12CWDE-102	10 AWG	.30
Mfr. No.	Inches	Inches	Each	12CWDE-104	12CWDE-104		.30
PVD-B	.080134	1/4	\$.30	12CWDE-104	12CWDE-104		.30
	Mfr. No. PVD-B	Mfr. No. Inches	Size Diam. Mfr. No. Inches Inches	Size Diam. Price Mfr. No. Inches Inches Each	SizeDiam.Price12CWDE-102Mfr. No.InchesInchesEach12CWDE-104	Wire SizeMaterial Diam.11CWDE-080 Price11CWDE-080 12CWDE-102Mfr. No.InchesInchesEach12CWDE-104 12CWDE-104	Wire Size         Material Diam.         11CWDE-080         11CWDE-080

Price Each \$.40 .45

Price Each

\$.52

.60

# PLASTIC PRODUCTS

# **Detroit Plastic Tubes**



These new plastic tubes have many advantages over the unglazed porcelain tubes which they replace. They are much lighter, and practically unbreakable. The outside diameter on the plastic tube with a  $\frac{3}{8}''$  opening is only  $\frac{1}{2}''$ . Thus a smaller hole need be drilled than with the porcelain tube. The thermoplastic material is non-inflammable and may be easily cut with a hack saw. Since they are not fragile, shipping costs are lower. Order a hundred and try them.

Cat. No.	Mfr. No.	Inside Diam. Inches	Length Inches	Price per 1000
L-7583	PT- 4	3/8	4	\$57.00
L-7585	PT- 6	3/8	6	64.00
L-7587	PT- 8	3/8	8	71.20
L-7589	PT-12	3/8	12	87.20

# Detroit Plastic Tree Wire Guards



Protects drop wire from abrasion where it runs through trees. This type P guard is helically slit and comes in three foot lengths. It can readily be spiraled on wire already in place, or can be threaded over the end of a loose wire.

		Length	Price
Cat. No.	Mfg. No.	Inches	Each
L-4519	Р	36	\$.16

# **Plastic Wire Guards**

Clear, plastic tubing used for insulating line and station wires. This material is extremely rugged, resistant to abrasion and treated with a violet ray inhibitor to withstand severe weather conditions. Types L and LL are for use in insulating line wires. Type LL inside diameter is approximately 5/16 inch. Type E is for protection of station wires where attached to walls or passed through partitions.

					Wt.		20
				Ft.	Lbs.	Price	fl
		Size	Wall	per	per	per	623
Cat. No.	Mfr. No.	Inches	Inches	Coil	Coil	Coil	C
L-4520	L	3/16 I.D.	.037	100	1.6	\$1.70	L
L-4550	$\mathbf{E}$	1/4 I.D.	.040	50	1	1.60	L
L-4552	$\mathbf{L}\mathbf{L}$	3% O.D.	.035	100	<b>2</b>	2.60	L



To protect plastic sheath cable and distribution wire against abrasion where it rubs against suspension clamps. Made of Flexible Polyethylene and slit all the way along one side with overlap.

Cat. No.	Size In.	Wall In.	Length In.	For Cable Size Inches	Wt., Lbs. per 100	Price per 100
L-4522	1/2	.070	8	3/8 to 5/8	4	\$6.65
L-4524	1	.070	8	5% to 1	5	8.55
L-4551	11/2	.070	8	1 to 13/4	81/2	13.35
L-4555	$2\frac{1}{4}$	.070	8	$1\frac{3}{4}$ to 3	$16\frac{1}{2}$	20.00

# Holub Plastic Wood Screw Anchors

Specify catalog No. and anchor size; anchor should be as long as threaded part of screw.

		THOR ZE	For Screw	Drill	Price
	Screw	Length	Length	Hole	per
t. No.	Gage	In.	In.	In.	100
2047	6	3/4	$1 - \frac{1}{4}$	11 64	\$1.26
2064	6	1	11/2	11/24	1.38
2049	8	3/4	1 -11/4	3/16	1.53
2052	8	1	11/2	3/16	1.73
2065	8	11/2	2 -21/2	3/16	2.09
2050	10	3/4	1 -11/4	7/32	1.73
2053	10	1	11/2-13/4	7/32	1.97
2067	10	$1\frac{1}{2}$	2 -21/2	7/32	2.40
9999	12	3/4	11/4	1/4	2.09
9999	12	1	11/2	1/4	2.36
2075	12	$1\frac{1}{2}$	$1\frac{3}{4}-2$	1/4	2.79
2055	14	1	11/2-13/4	9/32	2.76
2076	14	11/2	2 -21/2	9/22	3.31
2087	14	2	3 -31/2	9/32	3.86

# **Kinsel Plastic Cable Spacers**



Used in lash cable construction to provide a separation between cable and strand. Upper concaved surface bears against underside of strand: lower concaved flanges fit curve of cable.

Cat. No.	Mfr. No.	Size Inches	Price per 100
L-7130 L-7131	AT-7396 AT-7396	$\frac{1}{4}$ $\frac{1}{2}$ $\frac{1}{2}$ $\frac{3}{4}$	\$3.00
L-7132	AT-7396	34	5.00

Prices shown are subject to change without notice.

# POLES-PINS-BRACKETS-CROSSARMS

# Pine or Cedar Poles

Since poles represent such a large proportion of the total cost of line construction, it is important to determine the value obtained in every pole purchase. We will gladly supply you with figures on poles conforming with all recognized specifications covering dimensions, material and treatment.

When requesting pole prices, specify number of poles, sizes (A.S.A. or top sizes), treatment, framing instructions (if any) and give freight address and name of delivering railroad. Be sure to specify sufficient number of poles to make carload weight, minimums which range between 34,000 to 40,000 lbs.—depending on the size and types of poles. See Leich's No. 50 catalog for pole weights.

# **Specification Locust Pins**

Made from selected locust which is hard closegrained wood, impenetrable to moisture and practically impervious to decay. Threads are smoothly and accurately formed. Tops are threaded  $2\frac{1}{4}$  inches in length—four threads to the inch, tapering 1/16 inches in diameter to 1 inch in length.

Two sizes of pins are carried in stock— $1\frac{1}{4}x8$ inch which is the standard telephone pin, and the  $1\frac{1}{4}x9$ -inch, which has an extra long thread for use with transportation insulators. When order

does not specify size, the  $1\frac{1}{4}x8$ -inch pins are furnished. Packed in heavy burlap bags.

			Wt. Lbs.	Price per 100				
Cat. No.	Mfr. No.	Size In.	per 100	1 to 250	250 to 4999	5000 or More		
L-5676 L-5678	J-1760 J-1761	$\frac{11}{4}x8}{11}2x9}$	$\frac{32}{48}$	\$8.54 11.95	\$7.90 11.05	\$6.83 9.56		

# Galvanized Nails or Spikes

			PRICE PER 100 LBS			
Cat. No.	Mfr. No.	Length Inches	1 to 99 Lbs.	100 Lbs. or More		
L-5396	6-D	2	\$21.15	\$17.70		
L-5402	20-D	4	20.45	17.15		
L-5404	30-D	41/2	20.45	17.15		
L-5406	40-D	5	20.45	17.15		
L-5408	50-D	$5\frac{1}{2}$	20.45	17.15		
L-5410	60-D	6	20.40	17.10		

# Locust Pin Bushings

Used as locust pin hole plug in cross arm, when steel pin is used in place of wood pin. Also used with carriage and machine bolts for mounting transposition brackets. Bushing is  $1\frac{1}{4}$  inches by  $3\frac{7}{8}$  inches long.

	Hole	Steel Pin	Wt. Lbs.		PRICE PER	100
Cat. No.	Size	Size	per	1 to	1000	5000
	In.	In.	1000	999	to 4999	or More
L-3219	11/16	$\frac{5}{8}$	$\begin{array}{c} 150 \\ 150 \end{array}$	\$5.31	\$4.91	\$4.24
L-3221	9/16	$\frac{1}{2}$		5.31	4.91	4.24

# The Finest Washington Fir Crossarms



The finest Washington Fir crossarms of selected fir, obtained from virgin forests of the northwest, manufactured in accordance with the strictest specifications.

It is possible to obtain arms at lower prices, but experienced telephone men know the danger of deparing from established specifications. Buy quality and be safe.

Cat. No.	Mfr. No.	Length In.	Dimensions Inches	No. of Pins	Lbs. per 100
J-5822	J-5822	42	23/4x33/4	4	945
J-5823	J-5823	62	23/4x33/4	6	1395
J-5824	J-5824	82	23/4 x33/4	8	1845
J-5825	J-5825	102	23/4x33/4	10	2295
J-5809	J-5809	120	31/4 x41/4	10	3540

Delivered Prices or Prices F.O.B. Cincinnati or New Orleans Warehouses Furnished Upon Request.

Note—We can also furnish treated pine crossarms. Creosote or Penta treatment available. Write—tell us what you need and we'll send you a quotation.

# Perfect Cut Oak Brackets

Clean, precision cut brackets of the finest oak—thoroughly seasoned and dried. Accurate, tapered threading,  $2\frac{1}{4}$ inches long—four threads to the inch. Carried in stock in the following two sizes:—Long Distance,  $1\frac{5}{8}x2x12$ ; and the big Western Union size,  $2x2\frac{3}{8}x12$ . The Long Distance size are furnished in bundles of 25—the Western Union in bundles of 20.

The Western Union Bracket is generally used on long span construction with the L-7299 Bottom and L-7300 Top Bracket supports. Use 60D Galvanized Nail for upper hole and 40D for lower hole when fastening brackets to pole (except small creosoted pine poles; use 50D and 30D respectively).

			Wt. Lbs.	Price per 100		
Cat. No.	Mfr. No.	Size Inches	per 100	1 to 999	1000 to 4999	5000 or More
L-3136	J-2553LD	$1\frac{5}{8}x2\frac{1}{2}x12$	80	\$10.19	\$9.42	\$8.15
L-3140	J-2555WU	$2 x2\frac{3}{8}x12$	100	12.46	11.52	9.97

4.24 F.O.B. Genoa, Ill., Front Royal, Va., Franklin Park, Ill.



# CABLE

# Stalpeth Telephone Cable Light Weight . . . Handle Easily . . . Install Rapidly



General Cable quality engineering has been well-known throughout the independent industry. Now, for example, General Cable offers Stalpeth cable with the highest number of guaranteed pairs in the history of the industry.

Stalpeth sheath consists of three components. The first is a corrugated aluminum shield tape applied longitudinally over the cable core. The second is a corrugated coated steel tape applied longitudinally with the overlap seam continuously soldered. The third and tinal component is an extruded, high molecular weight, moisture- and weather-resistant polyethylene jacket, which is bonded to the underlying steel tape by means of a thermoplastic cement.

Installations can be more economical with Stalpeth Sheathed Cables. For example, in aerial installations there can be a reduction in messenger strand size and associated pole supports, or an increase in sheaths also permit pulling through intermediate manholes in under-span lengths with resulting savings in pole line costs. These light-weight ground installations, with consequent savings in splicing costs and installation time. An excellent solution for your corrosion problems!

	26 AWG Type 26S-85-SP Type 26SU-85-SP			24 AWG Type 24S-90-SP Type 24SU-90-SP			22 AWG Type 22S-90-SP Type 22SU-90-SP			19 AWG Type 19S-90-SP Type 19SU-90-SP		
			Approx. Ship.			Approx. Ship.			Approx. Ship.			Approx. Ship.
	No.		Wt.									
	of	Price	Lbs.									
No.	Guaran-	per	per									
of	teed	1000	1000									
Pairs	Pairs	Feet	Feet									
16		******								16	\$273.50	363
26		******					26	\$246.00	291	26	383.00	474
51	50	\$233.00	257	50	\$274.00	361	51	390.00	466	51	631.50	802
76	75	294.00	354	75	368.50	444	76	519.50	607	76	921.00	1181
101	100	366.00	-409	100	448.50	540	101	657.50	794	101	1181.50	1443
152	151	501.50	573	151	625.00	769	152	950.00	1171	152	2151.50	2107
202	201	619.00	684	201	805.50	1025	202	1207.50	1587	202	3074.50	2904
303	301	892.00	1011	302	1173.00	1376	303	1717.50	2300	303	4014.50	4406
404	401	1121.50	1320	402	1489.00	1820	404	2163.50	2988	404	4482.00	5427
455							455		3170	455		6761
606	603	1633.50	1792	604	2154.50	2623	606	3232.50	4164			
909	905	2359.00	2584	906	3169.00	4104	909	4744.00	6818			
1212	1207	3030.00	3713	1209	4139.50	5193						
1515	1510	3752.00	4464	1512	5104.00	7079						
1818	1813	4441.00	5085									
2121	2116	5134.50	6533		******							

Prices shown are F.O.B. shipping point for estimating only. Actual delivered prices can be obtained from your nearest Leich representative.

NOTE: Stalpeth Sheathed cable is supplied only in the gauges and number of pairs listed above.

Where pulling eyes are required they will be furnished at a charge of \$4.70 each. A credit of \$1.00 each will be allowed for pulling eyes if returned in good condition.

All Stalpeth can be shipped under gas pressure at no extra cost.

# **Delivery Information**

Contact your nearest Leich representative. He can furnish you with deliveries on any General Cable product.

Terms: 1/2 of 1%, 10 Days.

# Alpeth Polyethylene Insulated Telephone Cable For Aerial and Duct Service



Alpeth, manufactured by General Cable, is the finest available to the independent telephone industry. All pairs are guaranteed. What's more, each pair is individually color-coded for easy identification in outside plant engineering records, and also for crews in the field working on cable.

Prices are F.O.B., factory freight allowed to destination on 300 pounds or more.

	26 Gaug	e Copper Cor	nductor			22 Gaug	e Copper Co	onductor	
				Approx. Ship.					Approx. Ship. Wt.
				Wt.		Price	*Std.		Lbs.
	Price	*Std.		Lbs.	No.	per	Reel	Approx.	per
No. of	per 1000	Reel	Approx.	per	of	1000	Length	0.D.	1000
Pairs	Feet	Length Feet	O.D. In.	1000 Feet	Pairs	Feet	Feet	In.	Feet
11	\$ 85.00	5000	0.37	92	6	\$ 93.00	5000	0.40	104
12	90.50	5000	0.38	96	11	123.00	5000	0.47	139
16	110.00	5000	0.40	108	12	140.00	5000	0.48	147
18	118.50	5000	0.40	115	16	165.00	5000	0.53	177
					18	179.00	5000	0.55	193
25	167.50	5000	0.46	138	25	228.50	5000	0.61	245
50	291.50	3000	0.57	217	50	407.00	3000	0.79	425
75	378.50	3000	0.66	294	75	584.00	3000	1.00	591
100	494.00	3000	0.73	352	100	748.00	3000	1.11	729
150	710.00	3000	0.93	490	150	1102.50	3000	1.33	1117
200	898.50	1000	1.04	692	200	1423.00	1000	1.47	1570
300	1430.50	1000	1.21	923	300	2310.50	1000	1.80	2130
400	1837.00	1000	1.36	1180	400	3029.50	1000	2.04	2677
	24 Gaua	e Copper Co	nductor				e Copper Co	nductor	
	24 Odug	e Copper Co	naucior			17 Gaug	e Copper Co	haucror	
6	\$ 76.50	5000	0.34	89	6	\$118.00	5000	0.49	149
11	100.50	5000	0.41	111	11	180.00	5000	0.59	213
12	107.00	5000	0.42	116	12	192.50	5000	0.61	226
16	133.50	5000	0.46	136	16	234.00	5000	0.68	276
18	144.00	5000	0.48	147	18	256.00	5000	0.71	304
25	190.50	5000	0.53	183	25	346.00	5000	0.80	403
50	328.00	3000	0.67	302	50	671.00	3000	1.13	722
75	451.50	3000	0.77	404	75	971.50	3000	1.33	1096
100	595.00	3000	0.94	531	100	1258.00	3000	1.51	1360
150	861.00	3000	1.09	714	150	1846.50	2000	1.82	2021
200	1129.00	1000	1.22	960	200	2363.00	1000	2.08	2630
300	1855.00	1000	1.45	1348	300	3554.00	1000	2.48	3910
400	2388.00	1000	1.68	1794	400	4415.00	1000	2.82	4954

\*Standard Package—Lengths as specified above, shipped on non-returnable reels. No charge will be made for reels and no credit will be allowed if returned.


# **Delivery Information**

Contact your nearest Leich representative. He can furnish you with deliveries on any General Cable product.

# Terms: 1/2 of 1%, 10 Days.

### Prices shown are subject to change without notice.

# TCI Library- http://www.telephonecollectors.info/



This cable, known and used throughout the Independent Industry, is now available with the highest number of guaranteed pairs in the history of the industry.

Below are listed sizes, prices and number of guaranteed pairs for each size. Prices furnished are F.O.B. factory and are for estimating only. For actual delivered prices, telephone your nearest Leich representative.

All cable reels are returnable to the General Cable Factory by freight collect. There is no charge for reel lags and it is not necessary to return them. Fluctuating prices make it necessary to invoice shipments at prices in effect on date of shipment.

	26 AWG Type 26S-85 Type 26SU-85				24 AWG Type 24S-90 Type 24SU-90			22 AWG Type 22S-90 Type 22SU-90			19 AWG Type 19S-90 Type 19SU-90		
	No.		Wt.	No.		Ship. Wt.	No.		Ship. Wt.	No.		Ship. Wt.	
	of	Price	Lbs.	of	Price	Lbs.	of	Price	Lbs.	of	Price	Lbs.	
No.	Guaran-	per	per	Guaran-	per	Per	Guaran-	per	per	Guaran-	per	per	
of	teed	100.00	1000	teed	1000	1000	teed	1000	1000	teed	1000	1000	
Pairs	Pairs	Feet	Feet	Pairs	Feet	Feet	Pairs	Feet	Feet	Pairs	Feet	Feet	
6							6			6	\$186.00	500	
11	10	\$126.00	340	11	\$142.00	370	11	\$181.50	450	11	252.00	675	
16	15	143.50	370	16	169.00	430	16	219.50	550	16	321.00	835	
26	25	181.50	480	26	217.00	530	26	286.00	735	26	442.50	1100	
51	50	260.50	690	50	325.50	800	51	446.50	1095	51	721.00	1635	
76	75	336.50	890	75	424.00	1020	76	607.00	1380	76	1029.50	2325	
101	100	412.50	1080	100	522.50	1200	101	760.50	1660	101	1304.00	2805	
152	151	569.00	1450	151	735.00	1620	152	1049.50	2320	152	1845.00	3870	
202	201	701.50	1690	201	928.00	1950	202	1327.00	2740	202	2394.50	5040	
.303	300	988.50	2250	302	1294.50	2650	303	1887.50	3900	303	3422.50	6975	
404	401	1225.50	2570	402	1648.00	3285	404	2422.50	4750	404	4465.00	9075	

Where pulling eyes are required they will be furnished at a charge of \$4.80 each. All cable can be shipped under gas pressure at no extra cost.

# Extruded Aluminum Sheathed Telephone Cable

With Single Wrap Paper Insulated Conductors



The same high quality paper insulated core as paper lead cable—with the same number of guaranteed pairs—is also available in an extruded seamless aluminum sheath.

Aluminum is advantageous because of its light weight, high strength and superior conductivity. It is completely impermeable, and is corrosion-resistant in normal atmospheres. In coastal areas or buried installations, a polyethylene jacket can be supplied over the aluminum sheath. Shipment of aluminum cable is subject to the same cable reel information furnished on paper lead cable.

For information on prices, installation and practices and other information, call your nearest Leich representative.

# **Delivery Information**

Contact your nearest Leich representative. He can furnish you with deliveries on any General Cable product.

Terms: 1/2 of 1%, 10 Days.

### Prices shown are subject to change without notice.

# TCI Library- http://www.telephonecollectors.info/

# Supertel 1958A Polyethylene Insulated Telephone Cable

Manufactured in accordance with REA 1958 Specification PE-23 for direct earth burial. Annealed copper conductors, polyethylene insulation, full color coding, mylar backed rubber tape, inner Polyethylene jacket, 5 mil copper tape longitudinally applied, corrugated in sizes over 25/19, 50/22, 75/24 and 100/26 to give maximum mechanical and electrical protection. A 10 mil copper shield is also available where greater mechanical protection is required. For example for use in gopher infested areas. An outer jacket of polyethylene.



# DS-Alpeth

DS-Alpeth cables are designed for direct earth burial. Made up with polyethylene insulation over conductors, full color coding, conductors paired, Mylar backed rubber tape over core, inner jacket polyethylene, 8 mil aluminum shielding tape longitudinally applied, corrugated in sizes over 25/19, 50/22, 75/24 and 100/26. Outer jacket of High Molecular Weight polyethylene.



# Armored Paper Insulated Telephone Cable

Any size standard paper insulated lead sheathed telephone cable can be furnished with a number of outer protective coverings designed primarily to furnish greater mechanical protection for direct earth burial. One of the most popular types is double flat steel taped armored telephone cable consisting of a layer of impregnated paper tape over the lead sheath over which is applied a bedding of impregnated jute and asphalt, two asphalt coated flat steel tapes, a layer of jute overall finished off with mica to prevent sticking. Cables with the above construction only offered with a single galvanized flat steel tape are available for areas requiring special gopher protection.

# Jute Protected Paper Insulated Lead Sheathed Telephone Cable

For direct earth and duct installations where corrosive or electrolysis conditions are known paper insulated lead covered cables can be covered with an asphalt compound, two layers of impregnated paper with asphalt, two layers of impregnate jute, an asphalt compound and coating of whiting over that to prevent sticking.

# Reinforced Neoprene Protection over Lead Covered Cable

On lead sheath cables up to 1.5 inch O. D. a combination of neoprenefille l and all-neoprene tapes 65 mils thick can be applied for corrosion and electrolysis protection. On cables over 1.5 inch O. D. the neoprene jacket would be 95 mils. High Molecular Weight polyethylene can be also applied as a protective covering over lead covered cables.



Prices on Request.

### TCI Library- http://www.telephonecollectors.info/

# Textile Terminating Lead Covered Tip Cable

Tip cable is used in terminating exchange area cable to the main frame. Furnished in #22 AWG solid annealed tinned copper conductors. The insulation consists of two layers cellulose acetate yarn and one layer cotton yarn lacquered to prevent fraying. A paper wrap is applied over the core with a commercially pure lead sheath overall. Available from manufacturer's stock, cut to your exact length requirements. Furnished in 51, 101, 202, 303, 404, and 606 pair.

# Combination and Composite Paper Insulated Lead Covered Telephone Cables

A complete range of quadded #19 AWG cables or paired cables that can be combined into one cable with other paired conductors are offered for a variety of trunk and toll applications. Because of the variety of constructions available, information can only be furnished upon request.

# Quadded Paper Insulated Lead Sheath Telephone Cable

Video Cables



Especially designed for use in aerial or duct installations of long distance toll lines especially where use of phantom circuits or carrier frequencies are required. Short pair twists are used in forming quads to give improved cross talk performance. Available in quads of 7, 12, 19, 27 and 37. Complete quad combinations available.



Video Pair Cable—Unarmored Lead Sheath



Video Pair Cable—Armored

Video pairs are wide range, balanced transmission lines which are finding ever increasing uses for high frequency applications. These especially designed pairs can be incorporated in cables containing either paper insulated or plastic insulated telephone pairs or incorporated within their own lead sheath or plastic jacket. Video pairs are in general use for remote TV pickup points such as athletic fields and convention halls. These same pairs are also suited for a variety of other high frequency applications such as closed circuit TV, telephone carrier circuits and links to microwave stations. Cables containing video pairs are suitable for aerial or duct installation or can be armored for direct burial and submarine use.

The basic video pair consists of #16 AWG solid annealed uncoated copper, insulated with foam polyethylene. These are paired with fiberglass-reinforced foam polyethylene fillers. Over this is applied a helically wrapped polyethylene tape, a parallel fold copper tape, and a helically applied copper tape. Video pairs that are used under lead sheaths will have creped Kraft paper tapes applied over the copper shielding tapes and those under plastic jackets will have a polyethylene tape applied over the copper shielding tapes. Where several video pairs are incorporated in a cable, the length of pairing lay will vary and the pairs will be arranged in the cable to minimize magnetic coupling between pairs.



# Submarine Armored Paper Insulated Telephone Cables

A complete line of telephone cables for burial in water or water erosion areas are available. The cables are insulated with double wrap dry paper insulated lead sheath with either single or double wire armored shield. Where excessive flexing and movement due to rough or strong currents prevail double wire armor is offered.

The single armor construction is composed of two layers of impregnated jute filled with asphalt, layer of galvanized steel wire armor, asphalt compound over that, two layers of impregnated jute filled with asphalt coated with mica.

We have a catalog covering specifications listing every cable manufactured by General Cable. Write for Catalog T-3-60

Prices on Request

TCI Library- http://www.telephonecollectors.info/

# CABLE SUPPLIES

**Bermico Electrical Conduit** 



### What Is Bermico?

Bermico is a substance made by impregnating strong. tough, wood fiber tubes with coal tar pitch. The fibers possess unusual mechanical strength even before impregnation. A vacuum pressure impregnation process increases infiltration action and imparts maximum pitch content to the fiber tubes.

### What Does Bermico Do?

Bermico Conduit, encased in a concrete envelope, makes a permanent installation. The smooth interior bore of the conduit allows cables to be pulled in without damage to the lead sheath. It's resistance to attack by ground waters insures a permanent, trouble-free installation.

### How Is Bermico Made?

Bermico is made to precise standards as to physical and chemical properties and dimensions. The tubes are formed of fibers in moist state and then dried slowly to prevent case hardening or blistering. Made to a uniform wall thickness, free of laminations and voids. After drying, tubes are impregnated with a special pitch compound under close technical control.

# General Information

Furnished in standard 8-foot lengths, including one coupling, in all sizes ranging from 2 to 6 inches. Bermico conduit and fittings are interchangeable with other makes of bituminized fiber conduit as required by Federal Specification WC581. All necessary attachments are available to meet your specific requirements.

# Gas Pressure Cable Testing

For gas pressure testing of aerial or underground cables and cable splices, we offer a complete line of plugs, valves, cylinders of gas and all necessary equipment. These are shipped with complete instructions for using.

Ask for further information and prices.

# Natco Standard Multiple Duct Conduit





Made of asbestos-cement; cannot rust-re-

sists corrosion and all

normal soil stresses; im-

Furnished with plastic

coupling which was especially designed for telephone service. Plastic

coupling permits use of

pneumatic rodding in-

stead of expensive hand

rodding; cleaning is elim-

Duct Flexibility Pneumatic Rodding

8. Lowest Maintenance Costs

inated.


mune to electrolysis.

Provides long lengths and multiplicity of duct holes; through dowel holes in all shapes permit positive means of alignment. For low tension, telephone, railway signal and other service. Scarified around outside near each end to provide anchorage for joint mortar.

Nom. Bore In.	No. _Ho Duct	LES_	- Std. - Lgth. In.	Duct Ft. per Pc.	Actual Size Duct Holes In.	Approx. Outside Dimen. In.	Made in Short Lengths In.	Min. Car- load Duct Ft.
31/4 Sq.	$^{2}_{3}$	2	24	4	336	434x 834	6, 8, 12	7600
31/4 Sq.		4	24	6	33%	4¾x12¾	6, 8, 12	7500
31/4 Sq.	4	5	36	12	33%	834x 834	6, 9, 12	8400
31/4 Sq.	6	2	36	18	33%	834x1234	6, 9, 12	9000
31/4 Sq.	9	4	36	27	33%	12¾x12¾	6, 9, 12	9000
31/2 Sq.	4 6 2 3	2	24	4	35%	51/8x 93/8	6, 8, 12	6400
31/2 Sq.	3	4	24	6	35%	51%x135%	6, 8, 12	6900
31/2 Sq.	4	5	36	12	35%	936x 936	6, 9, 12	7500
31/2 Sq.	6	2	36	18	35%	93/8x135/8	6, 9, 12	8100
41/4 Sq.	2	2	24	4	43%	515/16x11	6, 8, 12	5200
41/4 Sq.		2 2 4 5	24	6	436	515/16x161/16	6, 8, 12	5400
41/4 Sq.	4	5	36	12	43%	11 x11	6, 9, 12	6000
41/4 Sq.	$^{4}_{6}$	2	36	18	43%	11 x16 <sup>1</sup> / <sub>16</sub>	6, 9, 12	6300
41/4 Sq.	9	4	24	18	438	161/16x161/16	6, 8, 12	6300

Other short lengths made special to order.

# J-M Transite Telephone Ducts With Plastic Coupling



Transite Duct Are Installed in Direct Contact, Saving Trenching Time and Backfilling.

### Advantages 5. Smaller Construction Crews

- 1. Narrow Trench 2. Faster Installation
- 3. **Tight Joints**
- 4 Cleaner Ducts

Furnished in 10-foot lengths.

Specify Transite C if ducts for direct burial or for exposed locations are desired; Transite B if concreteencased ducts are desired.

6.

Complete information and prices on application.

# Irvington Filled Splice Sleeves

Moisture and Corrosion Resistant



Specially formulated plastic sleeve imparts vastly improved sun and weather resistance. Filled with silicone grease with special inhibiting agent which imparts long time resistance to copper corrosion as well as an effective moisture barrier. Has constant viscosity at temperatu re extremes. Allows re-entry to splice as a result of nonsetting properties. Each size distinctively colored for ready identification. Sleeves are  $2\frac{1}{2}$  inches long.

				No.	Price
Cat. No.	Mfr. No.	1.00 -	Size In.	per Box	pe: Box
L-9826	TS121	Yellow	055	110	\$2.95
L-6802	<b>TS122</b>	Greet	105	110	3.35
L-6804	<b>TS123</b>	Clear	.125	110	3.75
L-6806	TS124	Red	.145	110	4.15
L-6808	TS125	Blue	.165	110	4.75

# Irvington Open Splice Sleeves

Sleeves are 3 inches long.

Cat. No.	Mfr. No.	Gauge of Conductors	Type of Splice	Color	Diam. In.	No. per Box	per Box
L-7038	TS-102-1	24 AWG	Straight	Green	.106	250	\$1.40
L-7054	TS-102-2	22 AWG	Straight	Black	.125	250	1.46
L-7056	TS-102-3	<b>19 AWG</b>	Straight	Red	.148	250	1.50
L-7056	TS-102-3	24 AWG	Bridge	Red	.148	250	1.50
L-7056	TS-102-3	22 AWG	Bridge	Red	.148	250	1.50
L-7058	TS-102-4	<b>19 AWG</b>	Bridge	Yel.	.208	250	2.16

### Hope Anhydrous Prepared Cotton Sleeves



Furnished in single wall type in a variety of sizes. Length,  $3\frac{1}{4}$  inches plus or minus  $\frac{1}{4}$  inch. Approximate melting point of treatment, 123°F.

Meets A.T. specification No. 6351.

Packed in moistureproof boxes. Inside diameters are uniform. Also available in double wall type.

		-	Approx. No.	Price
Cat. No.	Mfr. No.	Size In.	per Box	per Ctn.
L-6902	20	3/82	900	\$1.63
L-6896	21	1/8	700	1.27
L-6898	22	5/32	400	1.06
L-6900	23	1/4	200	.95
L-6904	24	3/8	100	1.25





# Hammond Drierite Desiccant

An improved method of drying out cable splices. A granulated compound, it is placed in among conductors after wires have been spliced. Wrapping with muslin and covering with lead sleeve is then done in the usual manner.

Cat. No.	Mfr. No.	Description	Each	
L-5956	DES-18	1/8 Pt. 50 Grams	\$ .13	
L-5959	DES-12	1/2 Pt. 200 Grams	.26	

# Davison Protek-Sorb Desiccant



For drying cable splices. Eliminates hazards of boiling out cable splices with hot, melted paraffin. To dry splice, pour recommended quantity of desiccant into splice before it is closed. Protek-Sorb Desiccant is granular and chemically inert and non-corrosive. Will not dust, cake, powder or liquefy when used; has high dielectric constant. Moisture-absorbing quality is very high. Open cans only when ready to use. Packed 12 cans to a case. Dring

Each
\$.45
1.38

### Cable Splicers' Muslin Tape

For wrapping cable splices.

			Length	Price
		Width	Roll	per
Cat. No.	Mfr. No.	In.	Yards	per Roll
L-5370	410	4	10	\$.45



Mfr. No.

**CP-100** 

# Lipp Cable Pasters

Paper gummed on one side for use in limiting the length of a wiped joint and giving it a neat and finished appearance.

	Length	Price
Width	Roll	per
In.	Feet	per Roll
<b>2</b>	100	\$.25

Prices shown are subject to change without notice.

Cat. No.

L-5646

( I L Fairmount Pipe Bends and Conduit Fittings



Pipe bends serve many purposes in subsidiary conduit construction and are used particularly where cable emerges from the ground at poles or at buildings. They are made of a good grade of cast iron with ends flanged as illustrated for the fittings. All bends are 90°.

The fittings are formed as shown with one end to fit under the "U" cable guard and the other end to fit the pipe bend.

		Pipe Bends		
Cat. No.	Inside Diam. In.	Rad. of Curve In.	Wt. Lbs.	Price Each
L-2466	2	24	27	\$9.65
L-2468	3	30	54	16.55
		Pipe Caps		

Cat. No.	Joins Cable Guard Cat. No.	To Pipe Bend Size, In.	Wt. Lbs.	Price Each
L-3272	L-4512	2	11/4	\$.55
L-3270	L-4512	2	$3\frac{1}{2}$	.75
L-3268	L-4514	3	$3\frac{1}{2}$	.75

### U-Cable Guards Hot Dip Galvanized

Used for the protection of telephone and power cables.

Made from 14-gage sheet steel, formed into a U shape. This U shape provides the additional strength necessary against collision and the rounded surface protects the pedestrian.





A non-hardening adhesive plastic compound made with an asbestos base. Used like putty, Duxseal will stick to any clean surface—will not slump, flow or harden in service. It is insoluble in water, unaffected by ordinary gases and condensates, and will not injure user's hands. Used for sealing openings of ducts, sealing terminal boxes, filling cracks in brick work, etc.

Cat. No.	Mfr. No.	Wt. Lbs.	Pound
L-4095	DX-1	1	\$.54
L-4090	DX-5	5	.38

# Lead Sleeving

Furnished in a wide range of lengths and diameters to meet specific requirements. Listed below are the most commonly used sizes and lengths. These sizes can also be furnished in six foot mill lengths for greater economy; other sizes available on order. Inside diameters are given below. All sleeves under three inches have a wall thickness of  $\frac{1}{8}$ -inch; those with a diameter of three inches or more have a  $\frac{3}{16}$ -inch wall.

### Cut Lengths

a ne	edestrian										
, b.	Jucisti lan							I.D.	NT-		Wt.
				7 . 11	Wt.	<b>D</b> :		and	No. of	8	Lbs.
			Table	Inside	Lbs.	Price	Chit No	Length	Pairs	B & S Ga.	Each
	Cat. No.	Mfr. No	Lgth.	Width Inches	per 100	per 100	Cat. No.	In.	( 6		124011
						and the second second			11	19, 22	
	L-4510	J985	5	$1\frac{1}{8}$	540	\$179.48	L-6819	3/4x15	16	19, 22, 24 19, 22, 24	2.12
	L-4511	J984	8	$1\frac{1}{8}$	600	221.09			26	24	
	L-4512	J987	8	$2^{3}_{16}$	1280	359.14		- CN	51	24	0.07
	L-4531	<b>J</b> 988	5	33/16	1080	351.21	L-6820	1 x 15	26	19, 22	2.87
	L-4514	J989	8	33/16	1800	499.76		11/15	51	22 {	3.5
				07.10			L-6821	$1\frac{1}{4}x15$	1 76	24	5.5
									6 51	19 )	
		Mo	untin	g Stro	aps		L-7059	$1\frac{1}{2}x15$	76	22 }	4.00
						14 (ar)			101	22, 24	
	Mad	e from	flat	steel a	nd is	shaped	L-7062	$1\frac{3}{4}x17$	{ 76	19	5.38
	to fit th	he guar	rd.				1242 (1945) (2012)		$\left. \begin{array}{c} 152\\ 101 \end{array} \right.$	$ \begin{array}{c} 24 \\ 19 \end{array} $	
							L-7064	2 x17	152	$\frac{13}{22}$	5.81
	The	Nos.	L-730	)4 and	L-73	306 are	E-1004	2 ALI	202	24	0.01
	fastene	d with	1/_in	ch lag	Sereu	s		01/ 18	202	22 {	0.50
	Tastene	u min	/4 m	ion nag	Seren	5.	L-6822	$2\frac{1}{4}$ x17	303	$\left. \begin{array}{c} 22 \\ 24 \end{array} \right\}$	6.52
	The	No. L	-7308	strap	is lag	gged to	L-6823	$2\frac{1}{4}x20$	152	19	7.67
	the pol								( 202	19	
	the por	e with	×16-111	en lag	screw	5.	L-6825	$2\frac{3}{4}x20$	303	22 }	9.67
									404	24	
				Used			L-6827	3 x20	$\begin{cases} 404 \\ 455 \end{cases}$	$\left. \begin{array}{c} 22\\ 22, 24 \end{array} \right\}$	15.00
			200	with		t.			303	19	
			Size	Cable			L-6829	$3\frac{1}{2}x20$	606	$\{22, 24\}$	18.00
	C.L.N.	Me. Nr. 1	Steel	Guard					404	19	
	Cat. No. 1			No.	10		L-6831	4 x20	455	19	20.83
1	L-7304	J995	$\frac{1}{8}x^{3}/4$	L-4510	) 1	8 \$10.62			909	22, 24	
	L-7306	J996	1/8x3/4	L-4512	2 3	0 13.71	L-6833	$4\frac{1}{2}x20$	1212	24	22.67
	L-7308	J997	16x1	L-4513	3-14 7	0 35.61	Also av	ailable in 6-fo	ot mill length	s; prices on app	lication.
			0.000								

### **Rubber Insulating Bandage**



Used for temporary insulation to protect cable splices from moisture or as temporary insulating barrier for protecting from high-tension wires. Tests to withstand 10,000 volts.

10.1			Length		
		Width	Roll	Wt.	Price
Cat. No.	Mfr. No.	In.	Feet	Oz.	Each
L-2343	427	4	14	12	\$1.40

Cable Wrapping Cloths



Closely woven cotton fabric impregnated with waterproofing compound. For use in temporarily closing splices and openings in sheath of aerial cables to protect them from weather.

When ordering, specify sheets or yardage; if yardage, give length desired.

Cat. No.		Price
L-3708	24x40-Inch Sheet.	\$59.34 per 100
	Yardage-Approx. Width, 39 In	

Johnson Cable Dressers



Used for dressing out dents and irregularities from lead cable sheaths, or for beating-in the ends of lead sleeves.

			Price
Cat. No.	Mfr. No.	Description	Each
L-3950	295	Boxwood Lead Dresser	\$1.70

### Williams Vertical Joint Wiping Cloths Ticking Facing



In four sizes to handle all sizes of cables, from the largest to the smallest. For rugged use and longer wear. Wiping surface free from stitches, seams, etc. Made of herringbone ticking.

	Center Opening	0.D.	Price
Cat. No.	In.	In.	Each
L-3743	1	9	\$1.15
L-3744	13/4	11	1.60
L-3745	$2^{3}_{4}_{33}_{4}$	12	2.00
L-3748	334	14	2.20
1.000		-	

### 40

### Williams Wiping Cloths



Cloth ticking with a curved shape to give a symmetrical wiping surface. Can be worked up to any desired flexibility by bending in the fingers. Has a slick, smooth surface to which solder cannot stick.

### Formed Cloths

		Wt. Lbs.	
Cat. No.	Size, In.	per 100	Price Each
L-3712 L-3714	$2 x^2$ $2^{1/2}x^{2^{1/2}}$	614 914	\$.24 .32
L-3716	3 x3	$12\frac{1}{2}$	.40
L-3718	$3\frac{1}{2}x3\frac{1}{2}$	1834	.40
L-3720	4 x4	213/4	.48

### Catch Cloths

Flat, straight edged cloths made of ticking.

L-3736	5x 5	25	\$.64
L-3738	6x 6	311/4	.72
L-3740	6x 7	371/2	.80
L-3741	7x 8	463/4	.96
L-3742	8x 8	53	1.04
L-3737	8x10	69	1.28
L-3739	10x12	98	1.68

### Johnson Plumbers' Scrapers or Shave Hooks



Made so that the blade may be taken off or put on by means of the set-screw.

Packed 1 dozen in a box. Approximate weight per dozen,  $2\frac{1}{2}$  pounds.

the second s	P. WITH ER BLADE	SCRAPEI	R BLADE	-	PRICE E Comp.	ACH-
Cat. No.	Mfr. No.	Cat. No.	Mfr. No.	Description Blade	with Blade	Blade Only
L-4863 L-4864 L-4862	$\begin{array}{c} 304 - 1 \\ 304 - 2 \\ 304 - 3 \end{array}$	L-2846 L-2847 L-2848	$\begin{array}{c} 305 - 1 \\ 305 - 2 \\ 305 - 3 \end{array}$	Oval Half Oval Triangle	\$1.04 1.04 1.04	\$.44 .44 .44

### Klein Cable Sheath Splitting Knives



A heavy duty knife for splitting cable sheaths. Blade is finest cutlery steel shaped to a keen edge. Strong leather handle is securely riveted. Tempered blue finish.

Cat. No. Mfr. No. L-5082 1515-1	Overall Length Inches 83⁄4	Blade Inches $4\frac{1}{2}$	Approx. Wt., Lbs. per Doz. 13	Price Each \$2.75
------------------------------------	-------------------------------------	-----------------------------------	--	-------------------------

Prices shown are subject to change without notice.

D.

### Fibre Test Boards

Used for classifying pairs when testing out cable. Large, easy-to-read numbers that will not wash off. Standard numbering. Weights, 6 lbs. per 100.

(1 · ) ·			Price
Cat. No.	Mfr. No.	Numbering	Each
L-2729	810	1-51	\$.36
L-2730	811	51 - 101	.36
L-2731	812	102 - 152	.36
L-2732	813	152 - 202	.36
L-2733	814	203 - 253	.36
L-2734	815	253 - 303	.36
L-2735	816	304- 354	.36
L-2736	817	354 - 404	.36
L-2737	818	405-455	.36
L-2738	819	455- 505	.36
L-2739	820	506- 556	.36
L-2740	821	556- 606	.36
L-2723	822	607-657	.36
L-2724	823	657-707	.36
L-2725	824	708- 758	.36
L-2726	825	758-808	.36
L-2727	826	809-859	.36
L-2728	827	859-909	.36
L-2699	828	910- 960	.36
L-2701	829	960-1010	.36
L-2702	830	1011-1061	.36
L-2703	831	1061-1111	.36
L-2704	832	1112 - 1162	.36
L-2705	833	1162 - 1212	.36
L-2693	834	1213-1263	.36
L-2694	835	1263-1313	.36
L-2698	836	1313 - 1364	.36
L-2700	837	1364-1414	.36
L-2707	838	1414 - 1465	.36
L-2709	839	1465-1515	.36
L-2711	840	1516-1566	.36
L-2715	841	1566 - 1616	.36
L-2717	842	1617 - 1667	.36
L-2719	843	1667-1717	.36
L-2754	844	1718 - 1768	.36
L-2756	845	1768 - 1818	.36

### **Linen Test Boards**

For use in tagging out the conductors in connection with making test splices in cables. Weight,  $\frac{3}{4}$  lbs. per 100. Consists of tag-linen strips  $1\frac{7}{8}$  inches wide and  $10\frac{1}{8}$  inches long having numbered holes and printed in the following sets of numbers:

Cat. No.	Numbering	Price per 100
L-2741	1- 51	\$8.00
L-2742	51 - 101	8.00
L-2743	102 - 152	8.00
L-2744	152 - 202	8.00
L-2745	203-253	8.00
L-2746	253-303	8.00
L-2747	304-354	8.00
L-2748	354-404	8.00
L-2749	405-455	8.00
L-2750	455-505	8.00
L-2751	506-556	8.00
L-2752	556-606	8.00

### Unique Pouring Ladles



A short ladle with wood handle. Air space around the shank keeps handle cool. Designed with lips lower than bowl and rounded to enable user to pour solder drop by drop or in a large stream without spilling over the edge. Handle easily attached or removed with only a screw driver.

Cat. No.	Diam. Bowl In.	Depth Bowl In.	Cap. Pt.	Wt. Oz.	Price Each
L-5170	3	11/4	1/8	12	\$2.65
L-5172	31/2	11/2	1/4	16	2.85
L-5174	4	$13\overline{4}$	3/8	18	2.95

### Unique Grey Iron Solder Pots

Features handle clearance for removing cold metal.

UNIQUE	Cat. No.	Size In.	Lead Cap. Lbs.	Wt. Lbs.	Price Each
NO 41	L-5938	6	24	31/2	\$1.60
	L-5940	8	60	8	4.25

### American Beauty Soldering Irons 110-120 Volts A.C. and D.C.



High quality soldering irons with heating element cores of solid steel rod, chrome nickel heating element, sturdy super-flexible cord and many other features. All are equipped with baffle plate construction to keep handle cool. All have special non-oxidizing tips which are easily replaced or exchanged for a different style tips. Tips are pure drawn copper rod. Irons are for 115V

1104.		Tip				
Cat. No.	Mfr. No.	Diam. In.	Watts	Length In.	Wt. Lbs.	Price Each
L-4973	3128	1/4	60	121/4	1/2	\$4.25
L-4966	3138	3/8	100	127/8	1	6.50
L-4970	3158	5/8	200	135/8	13/4	7.80
L-4974	3178	7/8	300	143/8	25/8	10.40
L-4975	3198	11/8	550	15	33/4	13.00

### American Beauty Tips and Elements

Replacement tips and elements are immediately available for all American Beauty Irons. Order tips and elements from following listing:

	Tips			Volt nents	-Fits	Iron
Cat. No.	Diam., In.	Price, Ea.				Mfr. No.
L-5877	1/4	\$.30	L-4107	\$2.30	L-4973	3128
L-5878	3/8	.43	L-4108	2.70	L-4966	3138
L-5882	5/8	.98	L-4114	3.60	L-4970	3158
L-5880	7/8	1.95	L-4116	4.95	L-4974	3178
L-5884	11/8	3.30	L-4118	6.80	L-4975	3198

### Kester Acid-Core Solder



Meets all general soldering requirements.

Easy to use. Saves time and labor. Makes long-lasting job.

40% tin; 60% lead; .125-in. diam.

		Size Spool	Price per
Cat. No.	Mfr. No.	Lbs.	Lb.
L-7100	AC-1	1	\$1.11
L-7102	AC-5	5	1.07

# Kester Plastic Rosin-Core Solder



Very efficient solder for all electrical and radio work, automotive work, etc.

It eliminates all possibility of corrosion, resistance or leakage.

Plastic rosin enables the user to solder perfectly and with ease.

40% tin; 60% lead; .092-in diam.

C + N-	Mfr. No.	Size Spool Lbs.	Price per
Cat. No.	MIIF. NO.	1,08.	$D_{D^*}$
L-7092	RC-1	1	\$1.11
L-7094	RC-5	5	1.07

# Kester Stearine Flux-Core Solder



Contains an organic type flux.

It is an intermediate between rosin and acid flux-core solders.

Suitable for spot or quick soldering. 40% tin; 60% lead; .125-in. diam.

		Size	Price
		Spool	per
Cat. No.	Mfr. No.	Lbs.	Lb.
L-7104	SC-1	1	\$1.11
L-7097	SC-5	5	1.07

# Kester Solid Wire Solder



The same high quality in metals and fabrication found in Kester fluxcore solders.

Every spool carries positive alloy identification.

40% tin; 60% lead; .125 in. diam.

- 8)			Size	Price
Ŋ	Cat. No.	Mfr. No.	Spool Lbs.	100 Lbs.
/	L-6303	SW-1	1	\$90.55
	L-6302	SW-5	5	85.03

# National Bar Solder

(000) The NATIONAL LEAD CO. CAR (000)

Standard package, 100-lb. boxes.

		Bar	per
Cat. No.	Description		100 Lbs.
L-7105	34.50/64.15 Wiping Solder Arsenical	11/2	\$60.84
L-7106	37/63 Wiping Solder	11/2	59.52
L-9863	40/60 Wiping Solder	11/2	60.00
L-7110	50/50 Wiping Solder		73.60
L-7126	90/Tin, 10/Zinc Alum. Tinning Solder	$\frac{11/2}{1/3}$	146.96
L-7133	AT7319 Type C Sealing Solder (Replaces		
	Type B)	*1/2	212.40
*Stick			

### Prices shown are subject to change without notice.

Size

Price

# Wall "Trig-R-Heat" Soldering Guns



Revolutionary "idling" feature automatically reduces wattage when gun is not soldering. Contains no moving parts. Long six-inch reach; built-in spotlight with separate switch. Operates on AC or DC, 110-120 volts. Recommended for light maintenance and terminal work. Steel-clad <sup>1</sup>/<sub>4</sub>-inch tips.

		Wattage	Wt.	Price
Cat. No.	Mfr. No.	Range	Oz.	Each
L-4969	214-LTN	400-150	12	\$9.97

### **Replacement Element and Tip Assembly**

Cat. No.	Description	Wt. Lbs. per Doz.	Price Each
L-4125	Element and Tip Assembly for No. L- 4969 Gun	3	\$3.32

# Paraffin

Specification grade for boiling out paper insulated telephone cable. Should not be confused with ordinary commercial grades. Melting point, 125-127°F.

Can be supplied in any quantity desired, but is usually furnished in 11-pound cakes.

Cat. No.	Mfr. No.	Description	per 100
L-5626	P-211	11-Lb. Cake of Paraffin	\$15.65

### Beeswax

Finest quality beeswax in 1-lb. cakes. Used for impregnating or boiling out cable forms, cores of acetate and cotton cables to render them moisture-resisting and prevent the insulation from fraying.

Cat. No.	Mfr. No.	Description	Each
L-2397	BW-1	1-Lb. Cake of Beeswax	\$.75

# Nokorode Soldering Paste

Will flux all metals except aluminum. Takes the place of acid in all soldering work.

Absolutely non-corrosive, safe as resin and rapid as acid.

Not affected by heat and does not spatter.

The solder will not turn dark after using, and the work has high tensile strength.

Cat. No.	Description	Each
L-5632	2-Oz. Can	\$.13

TCI Library- http://www.telephonecollectors.info/



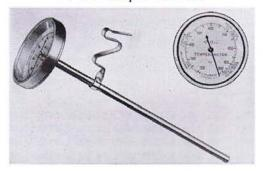
# 4-Inch Stearine Candles

Stearic molded (stearic acid). For application to lead sheath prior to pouring on hot lead in making splices.

Stearine candle is wickless and is sold by the pound: approximately 7 to the pound.

			Price
		Length	per
Cat. No.	Mfr. No.	Inches	Pound
L-7190	SC-7	4	\$.65

### **Dillon** Temperometers




Registers correct temperatures of paraffin, compounds, wiping solder, impregnation wax, cable damming waxes, etc. Unbreakable metal. Head, bezel and stem of 18-8 stainless steel Large dial: diameter 24 inches

steel. Large dial; diameter, 2¼ inches. Working range, 200 to 1000°F.

		Tube Diam.	Overall Length	Tube I.ength	Price
Cat. No.	Mfr. No.	In.	In.	In.	Each \$9.50
L-7464	1936	1⁄4	83⁄4	7 <sup>13</sup> /16	

Paraffin Dippers



Drawn from 20-gage steel. Rolled bead completely around top with pouring lip on each side. Sturdy 93/4-inch handle securely riveted to dipper body.

		Cap.	Depth	Top Diam.	Btm. Diam.	Wt.	Price
Cat. No.	Mfr. No.	Qt.	In.	In.	In.	Lbs.	Each
L-3940	6679	1	$3\frac{1}{4}$	413/16	$37/_{8}$	1	\$2.10

Cable Splicers' Paraffin Pans



Made from 18-gage steel. Top edges double hemmed. Corners welded and drain plug bushings brazed into bottom. Dee ring and handle straps securely riveted.

Cat. No.	Mfr. No.	Length In.	Width In.	Depth In.	Wt. Lbs.	Price Each
L-5619	6681	24	14	$3\frac{1}{4}$	9	\$10.65

Prices shown are subject to change without notice.

Prest-O-Lite

5-in | Outfit



Can be quickly converted to any one of five distinct outfits for all heating, soldering, and brazing. Attach any one of four open-flame torch or soldering iron stems to a common handle. Precision model complete with Nos. 1, 3, 4, and 5 Torch Stems, No. 8 Soldering Iron Stem. No. 401 Torch Handle, R-411MC adjustable pressure regulator for MC tank, and a 6-ft.,  $\frac{3}{16}$  in. ("A" size) fitted hose assembly. Packed in green enameled, steel carrying case with pop-up tray. Order MC tank separately.

Cat. No.	Mfr. No.	Description	Wt. Lbs.	Price Each
L-7555	30x.02	Precision Model—		
	0.0	with Regulator	5	\$41.00
L-7556	30x.03	Standard Model—		
		without Regulator	4	28.65

### Clayton & Lambert Blowtorches

### For Gasoline



A general utility torch. Oversize generating area plus exclusive two-piece burner results in large and powerful steady blue flame. Specially designed control needle with detachable cleaner pin permits positive flame adjustment. Heavy durable windshield for protecting the gas generator in cold or windy weather.

			Ship.	
C + N	Mr. M.	Cap.	Wt.	Price
Cat. No.	Mfr. No.	Qt.	Lbs.	Each
L-7536	32A	1	$5\frac{1}{2}$	\$15.70

# Unique Heavy Duty Utility Furnaces For Gasoline



Used by plumbers for melting solder, paraflin, etc. Withstands abuse of splicing service. Made for burning unleaded gasoline. Melts 50 pounds of solder in 10 minutes. Furnished with type A open hood (as illustrated) or type B soldering iron hood which accommodates irons up to 12 pounds per pair with heating time of 4 minutes and which should be specified on order. Steel tank copper brazed throughout with powerful pump. Rugged top-plate with lug support for large pots and kettles.

		Tank		
		Cap.	Wt.	Price
Cat. No.	Mfr. No.	Gal.	Lbs.	Each
L-4262	53	1	13	\$31.20

# **Telephone and Electrical Outfits**



An especially handy outfit for telephone line crews, installers, maintenance men, etc. The lineman can take this outfit up the pole with him as a self-contained unit. Ideal for soldering lugs, ground clamps, bridle wires, and transformer leads: loosening frozen nuts on cross arm bolts and guy clamps; heating impregnating wax; many other jobs.

### Type 30x35 Outfit Includes:

Cat. No.	Mfr. No.	Description	Each
L-4703	401	Torch Handle	\$7.25
L-7229	3	(Light) Torch Stem	2.65
L-6056	R-411	Regulator for MC Tank	11.85
L-4865		6-Ft. Length 3/16-In. (A Size)	
		Fitted Hose Assembly	1.84
Note Handle		use without regulator, specify L-4704	Torch

### Order Separately the Following Items Illustrated Above:

Cat No. Mfr. No.	Description	Price Each
L-7404 L-4696 A-3321	MC Gas Tank (Filled) with L505 Key MC Handle Assembly	

### **Torch Stems and Handles**

Prest-O-Lite torch stems and soldering iron fit interchangeably on either of the two torch handles.

Cat. No.	Mfr. No.	Description	Wt. Lbs.	Price Each
L-7227	1	Superfine Torch Stem	1/8	\$2.65
L-7197		Fine Torch Stem	1/8	2.65
L-7229	2 3	Light Torch Stem	1/8/8/8/8/8	2.65
L-7233	4	Medium Torch Stem	1/8	2.65
L-7237	4 5 8	Heavy Torch Stem	1/8	2.65
L-4992	8	Soldering Iron for Most Light Soldering	3/4	6.30
L-4703	401	Torch Handle with Shutoff Valve and Pilot Flame Con-		
L-4704	402	trol for Use with Regulator. Torch Handle for Use with-	3/4	7.25
		out Regulator	1/2	4.65

Cable Lashing Clamps Hot-Dip Galvanized



For securing cable lashing wire at end of span. Bolt end is peened over to prevent nuts running off. Can be securely attached to messenger before taking up tension on cable lashing wire. Square hole in plate and square shoulder under head of stud bolt prevent rotation of bolt while tightening clamp.

# Aerial Cable Supports



Supports cable at poles, preventing ring cut. Adjustable to any height. Supports without wires are used on spun cable, with cable spacers. "U" shaped wires are 5 inches long.

SIZE (	CABLE		Wt.	Wi	th Wi	ire	Wit	hout W	ire
OR SI I Diam.	LEEVE, L N S Cir.	engtl Strap In.	hLbs. per 1000	Cat. No.	Mfr. No.	Price per 100	Cat. No.	Mfr.	Price per 100
3/4	2516	10	84	L-7366	891	\$8.03	L-7377	L-891	\$7.88
13/16	35/8	16	110	L-7368	892	9.78	L-7378	L-892	9.46
2	65/16	22	130	L-7370	893	11.53	L-7379	L-893	11.39
25/8	85/16	28	162	L-7372	894	14.02	L-7380	L-894	13.87
31/8	10	34	186	L-7374	895	15.91	L-7381	L-895	15.70
5	1513/16	50	256	L-7385	896	20.44	L-7387	L-896	20.22
61/2	201/2	64	350	L-6735	897	24.31	L-6738	L-897	24.09
61/2	201/2	64	350	*L-6737	898	28.54			

### **Cable Spacers**

Provides a separation between cable and strand. Upper concaved surface bears against underside of strand: lower concaved flanges fit curve of cable.

### Lead Spacers

Cat. No.	Mfr. No.	Size In.	Wt., Lbs. per 100	Price per 100
L-7144	7092	1/4	121/2	\$6.75
L-7145	7092	1/2	20	8.75
L-7155	7092	3/4	25	11.25

### Lashing Wire



For use in lashing lead sleeves and also for attaching aerial cable to supporting strand.

Consists of No. 16 B&S gage annealed tinned copper wire.

CL 1

n.

44			hown are subject				12.0	
L-3463	900	151/2	\$17.94	L-7810	LW-1	1	50	\$85.00
Cat. No.	Mfr. No.	Wt. Lbs. per 100	Price per 100	Cat. No.	Mfr. No.	Spool Lbs.	Ctn. Lbs.	per 100 Lbs.
						Size	Std.	Price

## Cable Spinning Wire



All types of spinning wire are furnished with a cone-shaped hub, the standard hub on all Neale Spinning Machines. Straight hub, standard on Western Electric Pull Type Spinner, can also be furnished. Spinning wire packed 6 coils per carton. In figuring the amount of spinning wire, add 10% to the length of the cable that is to be spun.

or the ca	ble that is to be spun.		
Cat. No.	Description	Type Hub	Price per Coil
L-7769	.045 Type 430 Stainless Steel Lashing Wire- 1200 Ft. per Coil	Cone Hub	\$7.86
L-7770	.045 Type 430 Stainless Steel Lashing Wire- 1200 Ft. per Coil	St. Hub	7.86
L-7783	.065 Type 430 Stainless Steel Lashing Wire- 650 Ft. per Coil	St. Hub	8.14
L-7778	.065 Type 430 Stainless Steel Lashing Wire- 650 Ft. per Coil	Cone Hub	8.14
L-7785	.065 Type 316 Stainless Steel Lashing Wire- 650 Ft. per Coil	Cone Hub	13.72
L-7767	.065 Type 316 Stainless Steel Lashing Wire— 650 Ft. per Coil	St. Hub	13.72
L-7793	.061 Galvanized Lashing Wire-650 Ft. per Coil.	Cone Hub	2.84
L-7739	.091 Alum. Lashing Wire 325 Ft. per Coil	Cone Hub	2.95
L-8009	.061 Galvanized Lashing Wire—650 Ft. per Coil	St. Hub	2.30
L-7775	.061 Galvanized Lashing Wire-650 Ft. per Coil	Cone Hub	2.30
L-7791	.091 Copperweld Lashing Wire-325 Ft. per Coil	Cone Hub	5.48
L-7809	.091 Galvanized Lashing Wire—325 Ft. per Coil	St. Hub	2.67
L-7790	.091 Galvanized Lashing Wire—325 Ft. per Coil	Cone Hub	2.67
	Special Note: Please Specify 1	vpe of Hub	

Special Note: Please Specify Type of Hub Required When Ordering This Material.

# Lashing Wire Clamps



Positive action clamp to keep spinning wire from stacking off when terminating at pole.

Made of bronze alloy with cadmium-plated screw.

		INC	GTH HES	Wt.	Price
Cat. No.	Mfr. No.	Closed	Open	Lbs.	Each
L-3430	LC-5	$3^{3}_{4}$	$4\frac{1}{2}$	1	\$6.49

## **Pull-Type Spinners**

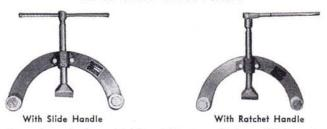


The Model "S" Spinner was designed for spinning small cables. It will spin cable from the smallest to approximately 1 inch diameter. Easy to use as there are no settings or adjustments to be made. Simply place the spinner on the strand and cable, thread the spinning wire in the machine and it is ready to operate. Forms a spiral approximately 12 inches long with the correct tension.

Length, 15 inches. Height 7 inches.

Model "S"	Model "S"	13	\$149.75
Cat. No.	Mfr. No.	Wt., Lbs.	Each
			Price

Little Giant Slack Pullers



Length, 15 inches. Height, 13 inches. Rollers, lifting ring and screw are cadmium-plated steel with cast bronze alloy nut and foot. Yoke is painted steel.

Cat. No. Mfr.	No. Description	Wt. Price Lbs. Each
	-1 With Slide Handle -12 With Ratchet Handle	

# **Double Eye Platform Hooks**



For use on splicer's platform ropes which are not adjustable. By threading supporting ropes through double eye, platform ropes are easily adjusted. Made of cadmium-plated steel.

Cat. No.	Mfr. No.	Length	Wt. Lbs.	Price Each
L-4856	DPH19	81/2	1	\$5.31



# Handline Blocks

Aids splicer in lifting tools and material from ground to platform.

Will not slip on a grade or damage spun cable. Swivel neck allows use of tool from any position on ground.

Made of cast bronze alloy and cadmiumplated screw.

Wt.

Lbs.

31/2

No wrench is needed.



Prices shown are subject to change without notice.

Price

Each

\$21.70

# **Cable Placing Shoes**



Used ahead of spinner when placing and spinning cable in one operation. Helps lift cable from reel to strand; may also be used for pulling in cable. Cast aluminum shoe with steel arms and rollers. Lock pins prevent rollers from coming off strand.

Cat. No.	Mfr. No.	Length Inches	Height Inches	Wt. Lbs.	Price Each
L-3347	CS8	18	18	6	\$26.41

### **Diamond Manhole Cover Hooks**



For quick and easy removal of heavy manhole covers. It cannot break or bend, since it is made of a high quality electric tool steel which has been suitably heattreated.

		Overall	
		Length	Price
Cat. No.	Mfr. No.	Inches	Each
L-4828	860	$261/_{2}$	\$2.50

### Needle-Point Test Picks

For identifying wires in making test splices. Brass sleeve covers a brass shell with a brass nipple holding a number of sewing needles screwed in one end.

Cat. No.	Mfr. No.	Description	Each
L-7482	$6491 - 1 \\ 6491 - 2$	Test Point Complete	\$1.54
L-7489		Extra Needle Point Only	.52

### Drift Plugs



Made of hard maple, sanded smooth and sized to prevent wood from checking. Tapered one third of plug length.

	Diam.	Wt.	Price
Cat. No.	In.	Lbs.	Each
L-5848	1	1/8	\$.71
L-5849	11/4	1/8	.95
L-5850	11/2	14	1.04
L-5851	134	1/4	1.12
L-5852	2	3/8	1.44
L-5853	$2\frac{1}{4}$	34	1.84
L-5854	21/2	7/8	2.01
L-5846	23/4	11/8	2.47
L-5856	3	13/8	2.96

Larger sizes available; order by diameter.

### Prices shown are subject to change without notice.

# Diamond Steel Conduit and Cable Clamps

# I-Hole Standard Type Hot Dip Galvanized



Made of rolled steel. Hot dip galvanized after fabrication. Available in other finishes and metals.

		-DIMEN	ISIONS.	Inches_		Approx. Ship.	Price
Cat. No.	Mfr. No.	Size Cable	Size Pipe	Thinwall Conduit	Std. Pkg.	Wt., Lbs.	per 100
L-3456	L- 3	3/16			500	1	\$.60
L-3466	L- 4	1/4			500	1	.75
L-3468	L- 5	5/16			500	1	.85
L-3472	L- 6	3/8	1/8		500	1	.95
L-3474	L- 7	7/16			500	1.1	1.05
L-3476	L- 8	1/2	1/4	3/8	500	1.2	1.15
L-3477	L- 9	9/16			500	1.2	1.20
L-3478	L-10	5/8			500	1.3	1.25
L-3479	L-11	11/16	3/8	1/2	500	4	2.25
L-3480	L-12	3/4	1/2		500	4.5	2.85
L-3481	L-14	7/8		3/4	500	5.0	3.00
L-3482	L-16	1	3/4		250	7.0	3.45
L-3485	L-20	11/4	1		100	15	4.95

# Enameled One-Hole Cable Clamps

### Offset Type



Similar to the one-hole steel clamp except that it is finished in brown or ivory enamel for interior work. Order color from listing below.

Screw

Wt.

Cat. No.	Mfr. No.	Color	CABLE -SIZE, IN Min. Max.	Size Mtg. Hole	Lbs. per 100	Price per 100
L-3499	13	Brown	3/16 to 1/4	8	3/8	\$.44
L-3457	13	Ivory	3/16 to 1/4	8	3/8	.44
L-3500	15	Brown	1/4 to 5/16	8	1/2	.50
L-3458	15	Ivory	1/4 to 5/16	8	1/2	.50
L-3501	16	Brown	5/16 to 3/16	12	7/8	.75
L-3459	16	Ivory	516 to 316	12	7/8	.75
L-3502	18	Brown	7/16 to 5/8	12	11/4	.81
L-3460	18	Ivory	7/16 to 5/8	12	11/4	.81
L-3491	112	Brown	5/8 to 7/8	12	2	1.88
L-3493	112	Ivory	5% to 7/8	12	2	1.88

# Lead Serving Tape



Used with grade clamps to protect cable sheath. Standard 1-lb. rolls of six ft. Width, 1½ in. Thick., ½2 in. Can be furnished in other sizes. Price

Cat. No.	Mfr. No.	per Lb.
L-7444	LST	\$ .33

### Bonding Ribbon

Consists of spools of 3/8x.051inch copper strips used for bonding cable.

Furnished in 5-pound spools.

Approximately  $18\frac{1}{2}$  feet to the pound.

		Price
-		per
Cat. No.	Mfr. No.	100 Lbs.
L-6062	BR5	\$94.50

# Alphaduct Copperweld Drop Wire



Drop wires have size 18 AWG lead-alloy coated, highstrength Copperweld conductors. Twisted-pair conductors are individually insulated with rubber insulation, and individually jacketed with Neoprene. Highly resistant to weather, abrasion, sunlight, oils and greases, acids, alkalis and flame.

In parallel constructions, polarity identification is provided by two longitudinal ridges molded into one side of the over-all Neoprene jacket. In twisted pair constructions, identification is provided by two longitudinal ridges molded in the Neoprene jacket of one conductor.

Furnished in standard 1000-foot cartons except that approximately 10 per cent of an order may contain paper-wrapped coils, not less than 200 feet long. Actual length in each carton or coil is clearly indicated. Minimum eye of coil is  $15\frac{1}{2}$  inches.

### Size 18 AWG Copperweld Conductors

Minimum breaking strength per conductor before insulating, 200 lbs. Max. 22 ohms per 1000 ft. at 68 degrees F.

Cat. No.	Mfr. No.	Size AWG.	Conductor Assembly	Diameter over Jacket, Inches	Wt., Lbs. per 1000 Ft.	*Price per 1000 Ft.
L-7817	N-182-PDCW	18	Parallel	.175x.280	35	\$31.30
L-7816	N-182-TDCW	18	Twisted Pair	. 155	35	35.25
L-7902	†NR-182-PDCW	18	Parallel Reinforced	.193x.298	39	37.85
L-7811	NE-182-PDCW	18	Parallel Figure 8	.155x.310	34	30.50

### Alphaduct Bronze Drop Wire



Conductors of bronze drop wires are made of solid lead alloy coated, hard drawn Signal grade bronze, in size 17 AWG. Wires are available in two standard types—twisted pair and parallel.

### Size 17 AWG Bronze Conductors

Minimum breaking strength per conductor before insulating, 170 lbs. Max. 17 ohms per 1000 ft., at 68 degrees F.

					11 U.9 AAAG.	
Cat. No.	Mfr. No.	Size AWG.	Conductor Assembly	Diameter over Jacket, Inches	per 1000 Ft.	*Price per 1000 Ft.
L-7906	N-172-PD	17	Parallel	.180x.290	40	\$39.85
L-7904	N-172-TD	17	Twisted Pair	.160	40	42.10

\*Prices shown are for standard package to 24,999 feet.

†REA Listed.

Prices shown are subject to change without notice.

W+ Lbe

### TCI Library- http://www.telephonecollectors.info/

### Neoprene Jacketed Bridle Wire

ALPHADUCT N-202-TCB

Conductors of Bridle Wire are soft-drawn copper, tinned or lead-alloy coated. Rubber insulation jacketed with Neoprene. Identification is provided by longitudinal ridges molded in the neoprene covering of one or two conductors. Std. ctn., 500 ft. (except L-7835, which is 750 ft.).

		Size	Conductor	Diam. over	Wt., Lbs.	*Price per
Cat. No.	Mfr. No.	AWG	Assembly	Jacket In.	/1000 Ft.	1000 Ft.
L-7829	N-202-TCB	20	Twisted Pair	.125	25	\$30.90
L-7831	N-203-TCB	20	Triplex	.125	38	46.35
L-7832	N-182-TCB	18	Twisted Pair	.145	31	35.50
L-7833	N-183-TCB	18	Triplex	. 145	47	53.25
L-7835	N-142-TCB	14	Twisted Pair	. 226	78	76.20

# Alphaduct Interior Wire

Furnished in twisted pair, triplex and quadded constructions. Conductors are made of solid, annealed, uncoated copper having a tough thermoplastic covering. Ridge tracers on conductors provide positive identification. In addition, colored rayon markers threads laid parallel to the conductor under the insulation: 2-conductor-red and green rayon, 3-conductor-red, green and yellow rayon, 4-conductor-red, green, yellow and black rayon. Std. etn., 500 feet.

Cat. No.	Mfr. No.	Size AWG	Conductor Assembly	Color	Diam. over Insul., In.	Wt., Lbs. /1000 Ft.	*Price per 1000 Ft.
L-7942	VL-222-TC	22	Twisted Pair	Ivory	.076	9	\$13.10
L-7943	VL-223-TC	22	Triple	Ivory	.076	14	19.65
L-7945	VL-222-TC	22	Twisted Pair	Brown	.076	9	13.10
L-7946	VL-223-TC	22	Triple	Brown	.076	14	19.65
L-7954	VL-224-TC	22	Quad	Brown	.076	18	26.20
L-7928	VL-222-TC	22	Twisted Pair	Beige	.076	9	13.10
L-7930	VL-223-TC	22	Triple	Beige	.076	14	19.65
L-7933	VL-224-TC	22	Quad	Beige	.076	18	26.20
L-7955	VL-192-TC	19	Twisted Pair	Brown	. 086	15	18.70
L-7956	VL-193-TC	19	Triple	Brown	. 086	23	28.05

### Alphaduct Plastic-Jacketed Inside-Outside Station Wire

No. 22, for wiring from outside protector or terminal to instrument. Insulated with plastic, color-coded. Paper separator between conductors and jacket facilitates stripping. Plastic jacket protects conductors from mechanical injury, dampness. Single unit construction permits installation with staples. Std. ctn., 500 ft.

Cat. No.	Mfr. No.	Size	No. Cond.	Jacket Color	Outside Diam. In.	Wt, Lbs. /1000 Ft.	*Price per 1000 Ft.
L-7911	J-222-PW	22	2	Brown	.168	18	\$25.30
L-7915	J-223-PW	22	3	Brown	.175	19	27.50
L-7921	J-224-PW	22	4	Brown	.185	24	32.95
L-7913	J-222-PW	22	<b>2</b>	Ivory	.168	18	25.30
L-7917	J-223-PW	22	3	Ivory	.175	19	27.50
L-7929	J-224-PW	22	4	Ivory	.185	<b>24</b>	32.95
L-7899	J-222-PW	22	2	Beige	.168	18	25.30
L-7892	J-223-PW	22	3	Beige	.175	19	27.50
L-7901	J-224-PW	22	4	Beige	.185	24	32.95

### REA Approved Inside-Outside Station Wire

Specify outside color-brown, ivory or beige.

Cat. No.	Mfr. No.	Size AWG	No. Cond.	Outside Diam., In.	Coil Length Ft.	*Price Per 1000 Ft.
REA-J-222	REA-J-222	22	2	.150	300	\$29.20
<b>REA-J-223</b>	<b>REA-J-223</b>	22	3	.160	300	32.75
REA-J-224	REA-J-224	22	4	.175	300	40.35

# Alphaduct Conduit or Duct Wire

No. 22 solid, annealed, tinned-copper conductor, insulated with a semi-rigid thermoplastic.

Highly resistant to abrasion and extreme moisture. Strips easily and clean. Conductors are color-coded to provide quick identification. Std. ctn., 500 feet.

		Size	Conductor		Diam. Over	Wt., Lbs.	*Price per
Cat. No.	Mfr. No.	AWG	Assembly	Color	Insul., In.	/1000 Ft.	1000 Ft
L-7940	VL-222-TC	22	Twisted Pair	Red & Black	.076	9	\$13.10
L-7944	VL-223-TC	22	Triplex	Red-Ivory-Black	.076	14	19.65

\*Prices are for standard package to 24,999 feet.

### Alphaduct Jumper Wire

Annealed tinned copper conductors insulated with a semi-rigid thermoplastic. Clear, bright colors on conductors, high dielectric strength, and marked resistance to deformation, abrasion, flame, moisture and chemicals. Standard carton, 1000 feet.

Cat. No.	Mfr. No.	Size AWG	No. of Cond.	Color	Diam. over Insul., In.	Wt., Lbs. /1000 Ft.	*Price per 1000 Ft.
L-7938	VS-222-TC	22	Twisted Pair	Red & White	.056	7	\$12.20
L-7939	VS-223-TC	22	Triplex	Red-White-Blue	.056	11	18.30
L-7941	VS-222-TC	22	Twisted Pair	Red & Black	.056	7	12.20
L-8076	VS-222-TC	22	Twisted Pair	Black & White	.056	7	12.20
L-7993	VS-223-TC	22	Triplex	Red-White-Black	.056	11	18.30

A	phac	luct	Ground	Wire

ALPHADUCT V-141-CT GROUND WIRE MANUFACTURED 1960


A single, plain, soft-drawn copper conductor, insulated with thermoplastic, for grounding protectors and terminals. Standard carton, 500 feet.

		Size		Diam. over	Wt., Lbs.	*Price per
Cat. No.	Mfr. No.	AWG	Color	Insul., In.	/1000 Ft.	1000 Ft.
L-7834	†V-141-CT Solid	14	White	.130	19	\$22.60
L-7836	V-141-CT Solid	14	Black	.130	19	22.60
L-7897	†V-141-CT Solid	14	Beige	.130	19	22.60
L-7840	V-121-CT Solid	12	Black	.147	28	34.25
L-7842	†V-61-CT Solid	6	Black	.291	112	142.20
L-7844	V-61-CT Stranded	6	Black	.312	119	163.80
L-7900	†V-61-CT Solid	6	Beige	.291	112	142.20

### Armored Underground Distribution and Service Wire



Nos. VA-192-PBC and VA-162-PBC direct burial. All thermoplastic construction. The conductors are soft annealed copper one being bare and one tin coated for polarity identification, both are insulated with black high dielectric strength polyethylene of a grade chosen for suitability underground as well as for long exposure to sunlight, low temperature and the elements. Over the parallel insulated conductors are applied steel strips .009 inch thick. These steel strips provide a high degree of mechanical protection to the wire for increased service life. In addition to mechanical protection, this armor provides electrical shielding. A flooding compound is



Twisted Pair Outside and Direct Burial Distributing Wires



Copper conductors, rubber-insulated, jacketed with Neoprene. Longitudinal ridge indicates polarity. L-7869 and L-7891 for aerial and on-the-ground emergency use; others for burial. Standard coil is 750 ft. (except L-7869, which is 1000 ft.). applied to the steel strip covered core before jacketing to block water passage between jacket and core should rodents chew through the jacket. It also protects the steel armor from rusting. An outer jacket of high grade polyvinyl chloride is then applied.

The surface is permanently marked by imprinting Alphaduct's name, catalog number, date, and is also sequentially footage marked every two feet, so the user can readily determine the length.

Standard length: 5000 ft., non-returnable reel for 16-gage; 6000 ft., non-returnable reel for 19 gage.

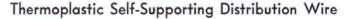
Overall	Wt., Lbs.	Price per
Size, In.	/1000 Ft.	1000 Ft.
.255x.380	76	\$78.00
.225x.310	59	51.25

### Alpha-C Polyethylene-Insulated Line Wire

A new design, single-pair, self-supporting line wire, for economical rural service. Recommended for laterals branching from open wire or through trees. Its parallel, extra-high-strength conductors are insulated with outdoor-grade polyethylene. Excellent weather and moisture-resistance, low capacitance and attenuation permits long spans. Standard lengths, 5,000-ft. or 15,000ft.; non-returnable reels. Wt.,

			Wt., Lbs.		ft.; non-r	eturnable re	els.			Wt.,	
Cat, No.	Mfr. No.	Wire Size AWG	per 1000 Ft.	*Price per 1000 Ft.				Е	reaking	Lbs. g per	
L-7869 L-7871	N-162-TOC N-162-TOC-DB	16 16	52 56	\$54.45	Cat. No.	Mfr. No.	Size AWG	No. Cond.			Price per 1000 Ft
L-7891	N-142-TOC	14	73	76.20	L-7839	P-142-PLCW	14 Copperweld	1 2	1100	39	\$33.30
L-7894	N-142-TOC-DB	14	79	86.20	L-7847	P-122-PLCW	12 Copperweld	1 2	1800	55	45.60
L-7895	N-122-TOC-DB	12	112	126.30	P-122-PLS	P-122-PLS	.083" Steel	2	1600	55	31.50
			*Prices are	o for standard	I neckage to	04 999 feet					

Trices are for standard package to 24,999 feet.





Rural Distribution Wire, No. RDT-19 (No. 19 AWG), is recommended for use where subscriber stations are a long distance from the central office. Twisted pairs, No. 19 AWG paired and cabled around a steel wire. Each conductor solid, annealed, uncoated copper; .020 inch black polyethylene insulation, .010 inch tough, color-coded Gencaseal jacket; conductors paired with staggered lays. Support wire, .109 inch galvanized, solid, steel, insulated with .025 inch high-molecularweight black polyethylene.

Suburban Distribution Wire, No. SDT-22 (No. 22 AWG), is designed for intermediate distances between the central office and subscriber area. Twisted pairs, No. 22 AWG paired and cabled around a steel wire. Each conductor solid, annealed, uncoated copper; .015 inch black polyethylene insulation; .010 inch tough, color-coded Gencaseal jacket, conductors paired with

### 19 AWG Soft Copper Conductors

staggered lays. Support wire, .109 inch galvanized, solid, steel, insulated with .025 inch high-molecular-weight black polyethylene.

Urban Distribution Wire, No. UDT-24 (No. 24 AWG), was developed for use in areas where relatively short distances are to be covered. Twisted pairs, No. 24 AWG solid, annealed, uncoated copper; .020 inch colorcoded Gencaseal insulation; conductors paired with staggered lays. Support wire, .109 inch galvanized, solid steel, insulated with .025 inch high-molecular-weight black polyethylene. Paired conductors assembled into 4 groups of 4 pairs each and cabled around insulated support wire in one layer; binder of Nylon or Orlon overall.

Distribution wire furnished on 2000 or 4000 ft. non-returnable reels.

### 22 AWG Soft Copper Conductors

Cat. No.	Mfr. No.	Total Pairs	Approx. O.D. Inches	Approx. Net Wt., Lbs. per 1000 Ft.	Price per 1000 Ft.	Cat. No.	Mfr. No.	Total Pairs	Approx. O.D. Inches	Approx. Net Wt., Lbs. per 1000 Ft.	Price per 1000 Ft.
1-RDT-19	1-RDT-19	1	.55	51	\$39.00	6-SDT-22	6-SDT-22	6	.46	85	\$81.60
2-RDT-19	2-RDT-19	2	.55	65	52.00	12-SDT-22	12-SDT-22	12	.68	126	144.00
3-RDT-19	3-RDT-19	3	. 55	79	68.00	16-SDT-22	16-SDT-22	16	.68	167	188.50
4-RDT-19	4-RDT-19	4	.55	93	85.00	18-SDT-22	18-SDT-22	18	.68	177	211.50
5-RDT-19	5-RDT-19	5	. 55	107	96.50	18-SDT-22-LS	18-SDT-22-LS	18	.71	187	218.00
6-RDT-19	6-RDT-19	6	. 55	121	107.50						
12-RDT-19	12-RDT-19	12	.94	203	188.50				<b>.</b>		
12-RTD-19-LS	12-RDT-19-LS	12	.97	211	195.00		24 AWG Soft C	opper	Conducto	ors	
16-RDT-19	16-RDT-19	16	.94	261	239.00	16-UDT-24	16-UDT-24	16	. 61	139	\$151.50
18-RTD-19	18-RDT-19	18	.80	287	264.00	18-UDT-24	18-UDT-24	18	.61	137	169.50

### Color Code

Pair No.		r Code	Pair No.	Col	or Code	Pair No.	Color	Code
1	White	Blue	7	Red	Orange	13	Black	Green
2	White	Orange	8	Red	Green	14	Black	Brown
3	White	Green	9	Red	Brown	15	Black	Slate
4	White	Brown	10	Red	Slate	16	Yellow	Blue
5	White	Slate	11	Black	Blue	17	Yellow	Orange
6	Red	Blue	12	Black	Orange	18	Yellow	Green

### Plastic Underground Service Wire

No. VA-204-TSCW wire consists of four No. 20 AWG 40 per cent conductivity annealed copper-steel conductors insulated with heat stabilized primary dielectric grade polyethylene. Colors of insulation are red, green, black, and yellow.

The four wires are carefully cabled together in a star quad. Over the assembled conductors is applied an inner jacket of brown polyvinyl chloride chosen for excellent electrical and mechanical properties as well as moisture resistance. A soft temper aluminum tape is helically wrapped over the inner jacket and a tough outer black polyvinyl chloride jacket of excellent electrical, mechanical and weathering qualities is applied over the aluminum shield.

This wire is used in direct burial service from the pole to subscribers' premises.

Standard length: 5000 feet, non-returnable wooden reel.

		Size	Overall Size	Wt., Lbs. per	Price per
Cat. No.	Mfr. No.	AWG	Inches	1000 Ft.	1000 Ft.
L-7947	VA-204-TSCW	20	.150	41	\$82.50

TERMS:  $\frac{1}{2}$  of 1% 10 days, net 30 days.

50

### Prices shown are subject to change without notice.

### TCI Library- http://www.telephonecollectors.info/

# Crapo Galvanized Telephone Wire and Strand

Ca

L-

Ŀ

### Crapo Galvanized Telephone Wire



No. 12 BWG (.109-In. Dia.)—Approx. Wt. per Mile, 170 Pounds

Cat. No.	Grade	Min. Breaking Strength Lbs.	Resist- ance per Mile Ohms	Approx. Wt. Lbs. per Coil	Approx. Length Coil	Price per 100 Lbs.
L-7800	BB	476	34.12	85	1/2 Mile	\$17.67
L-7802	HTL-85	793	34.12	85	1/2 Mile	18.47
L-7806	HTL-135	1213	38.23	150	4659 Ft.	19.49
L-7807	HTL-195	1800	38.80	160	4970 Ft.	23.50
No. 14	BWG (.083	-In. Dia.)—	-Approx	. Wt. per	Mile, 99	Pounds
L-7804	BB	277	58,59	50	1/2 Mile	\$19.00
L-7803	HTL-85	460	58,59	50	1/2 Mile	19.87

804	BB	277	58.59	<b>DG</b>	$\frac{1}{2}$ Mile	\$19.00	
803	HTL-85	460	58.59	50			
	•						

### Crapo Galvanized Tie Wire

Manufactured specially to facilitate tying in telephone line wire at the supports. Galvanized by Crapo process.

.109x14-In. for use in making standard horseshoe ties. .109x30 and .095x30-In. for use with No. L-8002 tie splint.

.095x18-In. for use with Galvanized Steel Pre-Tied Splint.

			STANI BUNI		
Cat. No.	Gauge	Length Inches	Approx No. Pieces	Wt.	Price per 100 Lbs.
L-8015	12 BWG (.109")	14	675	25	\$21.08
L-8003 13 BWG (.095")	12 BWG (.109") 13 BWG (.095")	30	$\begin{array}{c} 620 \\ 1390 \end{array}$	50 50	20.33
13 BWG (.095")	13 BWG (.095") 13 BWG (.095")	$\frac{18}{30}$	835	50 50	22.35 21.30

### **Crapo Pre-Tied Splints**



Splint, tie and insulator can be pre-assembled on the ground. Simple, easy to install. Saves time and labor. Protects line wire from abrasion. Permits resagging line wire without removing tie wire. Made of spring steel wire (Class B Coated) and copper covered steel.

Galvanized Pre-Tied Splints	Galva	nized	Pre-Tied	Splints
-----------------------------	-------	-------	----------	---------

Cat. No. 109 <b>PT</b> 134	Mfr. No. 109PT134	Diam. Inches .134	Length Inches $17\frac{1}{2}$	Wt., Lbs. per 100 Pcs. 8	Price per 100 Pcs. <b>\$12.00</b>	
	Copper/St	eel Pre-Tie	d Splints			Pedestal Type Illustrated
080 <b>PT</b> 114 102 <b>PT</b> 128	$080PT114 \\ 102PT128$	$.114 \\ .128$	${}^{161\!\!\!/_2}_{171\!\!\!/_2}$		\$12.00 14.00	No. GSBD1 or GSBD2 at Left No. GSBD3 at Right

Crapo Galvanized Steel Strand Specification Grade (AT&T) 7-Wire Strand Class A Coating



On 2500 and 5000-Foot Reels

### When ordering, be sure to specify reel size.

at. No.	Nom. Diam. Inches	Min. Strength Lbs.	Wt., Lbs. per 1000 Ft.	Price per 1000 Feet
-7219	$\frac{3}{16}(2200)$	2,400	80.3	\$28.30
-7230	5/16 (6000)	6,000	225.0	56.35
-7234	3% (10000)	11,500	273.0	69.73

### On 500-Foot Coils

L-6366	<sup>3</sup> / <sub>16</sub> (2200)	2,400	80.3	\$28.30
L-6367	5/16 (6000)	6,000	225.0	56.35
L-6368	$\frac{3}{8}$ (10000)	11,500	273.0	69.73

### Indiana Terminal Housings

### For Buried Wire and Cable

Indiana Terminal Housings embody all of the essential elements which make for ease of installation, long life, effective operation and low maintenance cost. Each unit is a quality product carefully designed and engineered to meet the requirements of the service for which it is intended.

All parts are hot-dipped galvanized after forming to provide the utmost protection against corrosion.

	Pedesta	l Type		
			10 or	EACH_ Less
Cat.	Mfr.	Nom. Wt.	More of a	than 10 of a
No.	No.	Lbs.	Size	Size
GSBD1	GSBD1	21	\$10.35	\$11.80
GSBD2	GSBD2	25	11.60	13.15
GSBD3	GSBD3	30	17.30	19.75
*GSBD4	GSBD4	56	27.25	30.85
*Similar t	o No. GSB	D3 bu	t large	r.

	Pole Mounted Type							
GSBD1A	GSBD1A	13	\$10.35	\$11.80				
GSBD2A	GSBD2A	13	11.60	13.15				
GSBD3A	GSBD3A	21	17.30	19.75				
GSBD4A	GSBD4A	40	27.25	30.85				

DI MULT

# Copperweld Line Wire



Copperweld line wire consists of an outer layer of copper, molten-welded to an inner core of steel. In this way it provides the strength of steel with the high conductance and rust resisting properties of copper. Light in weight, pliable and easy to string—Copperweld has that high degree of strength necessary for safe, long-span construction as well as the ruggedness needed to withstand sleet, ice and high winds. In addition to long-life protection against corrosion, Copperweld line wire provides much better transmission characteristics for voice and high frequency circuits.

			RESISTANCE					
			Feet	Breaking	Он	MS	Wt, Lbs.	Price
Cat. No.	Diam. Inches	Type Steel	per Lb.	Load Lbs.	per 1000 Ft.	per Mile	per 1000 Ft.	per 100 Lbs.
	.128	HS 40%	21.99	1,647	1.614	8.52	45.47	\$45.75
L-7799	.104	HS 40%	33.32	1,177	2.445	12.91	30.01	45.90
	.104	HS 30%	33.32	1,283	3.260	17.21	30.01	41.55
*****	.102	EHS 30%	34.71	1,460	3.396	17.93	28.81	43.25
L-7797	.080	HS 40%	56.30	770	4.133	21.82	17.76	46.00
L-7792	.080	EHS 30%	56.30	900	5.509	29.09	17.76	41.65

F.O.B.-Glassport, Pa.

Terms-1/2 of 1%, 10 Days, 30 Days Net

### Type M Copperweld Guy and Messenger Strand



Copperweld Type M Strands are especially designed for guy and messenger applications on overhead lines. The high strength of the strands together with their light weight and non-rusting properties, makes them particularly well suited for low-cost, long-lasting installations.

All sizes available on 5,000-foot reels when specified.

			Nom.		DARD
Cat. No.	Mfr. No.	Rated Strength Lbs.	Strand Diam. In.	Coil Length Feet	Approx. Wt. Lbs.
2.2M	2.2M	2,200	.157	1000	45
4M	4M	4,000	. 209	2 - 500	80
6M	6M	6,000	.237	500	65
8M	$\mathbf{SM}$	8,000	.276	500	85
10M	10M	10,000	. 303	500	100
12.5M	12.5M	12,500	.345	*250	65
16M	16M	16,000	.386	*250	80

\*Available in 500-foot coils when specified.

Copperweld Engineering data on Guy and Messenger Strand, and Sag Data for installing light weight cables are available upon request.

Prices on Application

# **Copperweld Grip-Flex Ties**

The recommended tie for Copperweld telephone conductors. Provides an improved method for securing solid conductors to side-tie insulators. Simple in design, easy to apply and has high strength. Holds conductor secure to insulator and also reinforces conductor over whole length of tie. Especially developed for solid wire conductors.

Securing of conductor to insulator is made with a simple binding of annealed Copperweld wire. Grip-Flex tie is based on having reinforcing portion of tie placed on conductor as a separate unit from binding to the insulator. Reinforcing portion is made from harddrawn wire and extends over full length of tie. It is preformed to a helical shape so as to make a tight, snug fit on conductor.

		Line	Price
		Wire	per
Cat No.	Mfr. No.	Size, In.	100 Units
L-7514	GFC-78	.128	\$11.71
L-7504	GFC-910	.104 or .102	8.69
L-7503	GFC-1012	.080	8.13
	1222 (1221) 1222 (1222)		

F.O.B.-Glassport, Pa. or Oswego, N. Y. Terms-1/2 of 1%, 10 Days, 30 Days Net

 $10 \text{ ms} - \frac{1}{2} \text{ of } 1\%$ , 10 Days, 30 Days Net

### Copper Tie Wire

Made of pure copper annealed wire. Tie wire is sold by the pound. Standard bundle, 25 pounds. When ordering, specify Cat. No. and size.

			Wt., Lbs.	Price
		Length	per	per
Cat. No.	Gauge	Inches	100 Pcs.	Lb.
L-8006	10 B & S or .104	22	53/4	On
L-8004	12 B & S or .080	21	31/2	Appl.

# INSULATORS

# Hemingray Communication Insulators



No. 9 Pony



No. 16 Long Distance



No. 42 Double Petticoat



No. 12 Double Groove Pony



No. 17 Toll Line



Hemingray Glass Insulators—used by telephone companies for more than 50 years—are manufactured by the Hemingray Division of the Kimble Glass Company. They are fabricated from a colorless glass which is non-porous, of high dielectric strength, and is highly resistant to temperature changes.

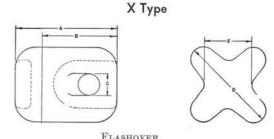
Supplied in clear glass only and packed in corrugated cardboard containers with each insulator in a separate compartment.

All insulators above have pin hole size of 1 inch.

Cat. No.	Mfr. No.	Diam. at Base In.	Over- all Ht. In.	No. in Ctn.	Wt. Lbs. per Ctn.	Approx. Wt., Lbs. per 1000	Price per 1000
L-4910	9	$2\frac{1}{4}$	33/4	50	311/2	630	\$89.90
L-4912	12	23/8	35/8	50	311/2	630	93.00
L-4915	16	213/16	33/4	50	521/2	1050	116.95
L-4943	17	213/16	3%	50	521/2	1050	116.95
L-4916	42	33/4	315/16	40	60	1500	147.00
L-4927	56	31/8	31/4	40	59	1475	212.90

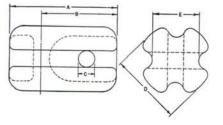
# Porcelain Strain Insulators

Available in wet or dry process. Wet process will be shipped unless otherwise specified.



		_		, KV	Mechan-	Max.		
Cat. No.	Mfr. No.	Rated Volt. Ky.	60 Cy. Dry	60 Cy. Wet	ical Str. Lbs.	Cable Size In.	Ship. Wt. Lbs.	Price per 100
L-4883 L-4882	$287 \\ 284$	$2.2 \\ 4.4$	30 35	$\frac{14}{18}$	$10000 \\ 12000$	1/2 5/8	$1\frac{1}{4}$ $1\frac{3}{4}$	\$36.36 66.66

Standard Type



		-		HOVER	Mechan-	Max.		
Cat. No.	Mfr. No.	Rated Volt. Kv.	60 Cy. Dry	60 Cy. Wet	ical Str. Lbs.	Cable Size In.	Ship. Wt. Lbs.	Price per 100
L-4932 L-4934 L-4936 L-4938	$500 \\ 502 \\ 504 \\ 506$	$2 \\ 2.2 \\ 4.4 \\ 6.6$	20 25 30 35	$     \begin{array}{c}       12 \\       15 \\       18     \end{array}   $	$\begin{array}{r} 8000 \\ 10000 \\ 12000 \\ 20000 \end{array}$	14/8/21/8	$\frac{1}{4}$ $\frac{1}{2}$ $\frac{1}{2}$ $\frac{1}{2}$ $\frac{1}{2}$	\$11.92 32.54 40.73 61.04

# Strand Connectors



Accommodates up to 25,000-pound strand. Enlarged oval-shaped holes facilitate threading strand through connector. Large body diameter (around which strand is looped in connector) distributes pressure over more of the strand. Deep grooves follow smooth, continuous arc, forming perfect seat for strand, thus eliminating wear from vibration.

· · ·

5.95			Net.	
5.95			Wt.	Price
7.00	Cat. No.	Mfr. No.	Lbs.	Each
2.90	L-3846	867	1	\$.84
		( ) ( ( ( ( ( ( ( ( ( ( ( ( ( ( ( ( ( (		+

# **PROTECTION EQUIPMENT AND TERMINALS**

### **Reliable Outdoor Station Protectors**



Provides excellent protection against static and crosses with electric circuits. Neoprene base has integral wire entrance sealing slots; weathertight, insect tight cover. Molded phenolic fuse mount pro-vides full insulation for wiring. Ceramic fuse bodies are used; it is unnecessary to remove fuses or bracket to wire and mount protector. Clearly marked binding posts are on side opposite fuses. Fuse mount reversible by removing one screw. All metal parts are nonrusting. Aluminum cover and mounting bracket. Mounting bracket has two 1/22-inch holes and 2 key-slots.

Size, 7x3 inches (31/2 inches with bracket).

						-NET	PRICE H	ACH_
Cat. No.	Mfr. No.	Fuse No. A		Discharge Blocks	Carbon	1 to 49	50 to 99	100 & Over
*L-8290	2000	55L	7	P-495	P-1384	\$2.70	\$2.55	\$2.42
*L-8292	2000C	55L	7	Type 27	P-663	2.70	2.55	2.42
*L-8293	2000D	77L	7	10	P-663			
*L-8294	2000H	77L	7	P-495	P-1384	2.40	2.28	2.16
L-8296	2000F	27L	7	P-495	P-1384	2.20	2.08	1.97
* 1	mod and	listed	har	Undoww	itors' Tr	borate	arios	

'Approved and listed by Underwriters' Laboratories.

### **Reliable Fuseless Station Protectors**



All units carry U.L. approval for use on circuits connected to open wire as well as with circuits from cables having metallic sheaths or shields. Basic unit consists of a molded phenolic base, silicon bronze terminal and grounding posts, and a stainless steel groundposts, and a stanless steel ground-ing plate mounting two No. 504 Station Protector Units. Units are self-contained, weather-proof, screw-in type consisting of a mold-ed phenolic body with plated cop-per hex-screw cap. A contact molded into the body carries an ex-um conper contact spring.

Chin

ternal beryllium copper contact spring. Available in three types: No. 801, for outdoor use, has weathertight neoprene snap-on cover. No. 800, also for outdoor use has a sliding aluminum cover. No. 700, with no cover, is for indoor use. NEW PRICE FACE

				Smp.	-MEL	L'EUCE I	ACH_
			Std.	Wt.,Lbs			100 &
Cat. No.	Mfr. N	o. Description	Pkg.	per 100	1 to 24	25 to 99	Over
L-2241	801	Outdoor	2	31	\$2.15	\$2.03	\$1.92
L-2236	800	Outdoor	2	40	2.80	2.65	2.51
L-2237	700	Indoor	2	27	1.90	1.82	1.72 100 &
					10 to 49	9 50 to 9	9 Over
L-2238	504	Protector Unit	10	$2\frac{1}{2}$	\$.65	\$.63	\$.60
*Lister	l by I	Inderwriters' Lab	orate	ories.			

Cook O-9u Sub-Station Protectors

A single-circuit protector for indoor and outdoor use.

The body is a single piece of heavy, white-glazed, low-absorb-ent porcelain. Fuse and arrester clips are of phosphor bronze. Equipped with two Tru-Gap dischargers and two A-9u 7-ampere lavite fuses. Neoprene gaskets havie fuses. Neoprene gaskets keep out insects, dust, snow. Re-movable locking device on base. Dimensions: 6 inches long, 2<sup>1</sup>/<sub>4</sub> inches wide, 1<sup>3</sup>/<sub>4</sub> inches deep. Listed as standard by Under-writers' Laboratorice

writers' Laboratories.

-NET PRICE EACH-Wt.

Cat. Mfr. Amps. Lbs. 1 to 24 25 to 99 Over No. Description No. L-8600 O-9u With A-9u Lavite Fuses 7 13/4 \$2.40 \$2.28 \$2.16

TE)

### Cook O7 and O12 Protectors

These protectors are of the same basic design as the O-9u shown above except for length and type of fuses. D D

				-NET1	RICE LACH-
Cat.	Mfr.			Wt.	100 &
No.	No.	Description	Amps.	Lbs. 1 to 24	1 25 to 99 Over
L-2201	07	With A-7 Wood Fuses	5	13/4 \$2.20	\$2.09 \$1.98
L-8532	07	With A-7 Wood Fuses	7	134 2.20	2.09 1.98
L-2206	O12	With A-12 Lavite Fuse	es 5	11/2 2.10	1.99 1.89

### Cook Interceptor Fuseless Substation Protectors



The Interceptor is a fuseless substation protector for use with drops from aerial cable where the omission of fuses is sanctioned by the National Electric Code. When used indoors it mounts directly in any convenient location, and when used outdoors it is fitted with a mounting bracket and weather tight cover for house, pole, or cross arm installation. The subscriber's circuit is protected by Minigap arresters with a gap setting of .005 inch to the ground terminal.

For indoor installation the Interceptor is furnished complete as de-scribed above but without the housing.

\_NET PRICE EACH\_\_\_

Cat. No.	Mfr. No.	Type	Description	1 to 24	25 to 99	100 & Over
*L-2231	501 - 150	Outdoor	With Housing	\$2.75	\$2.61	\$2.48
*L-2232	506-165	Indoor	Less Housing	1.85	1.75	1.66
L-2233	41-350	Minigap	.005-In. Gap	.65	.62	. 59
*Listed	by Und	erwriters'	Laboratories.			

Equipped with No. 520 Fuseless Plastic Insulated

Cable and Wire Protector Units

# **Reliable Fuseless Cable Protectors**

No. 801

#### Equipped with No. 506 Fuseless Paper Insulated **Cable Protector Units**

		Cubie Frore	CIOI	Onna						Cuble ullu	THE	TOTECT	OI VIIIIS		
		le items provide power faults.	e pro							e items pro ower fault			ction ag	gainst lig	htning
				Ship.	-NET	PRICE	EACH-					Ship.	NE	T PRICE E.	ACH
				Wt.,Lł	With the second second		100 &				Std.	Wt., Lb			100 &
Cat. No.	Mfr. No.	Description	Pkg.	per 10	) 1 to 24	25 to 99	) Over	Cat. No.	Mfr. No.	Description	Pkg	per 100	1 to 24	25 to 99	Over
L-2244	801A	Outdoor	<b>2</b>	31	\$2.15	\$2.03	\$1.92	L-8283	801B	Outdoor	2	31	\$2.15	\$2.03	\$1.92
L-2240	800A	Outdoor	<b>2</b>	40	2.80	2.65	2.51	L-8282	800B	Outdoor	$\overline{2}$	40	2.80	2.65	2.51
L-2243	700A	Indoor	<b>2</b>	27	1.90	1.82	1.72	L-8281	700B	Indoor	2	27	1.90	1.82	1.72
							100 &								100 &
					10 to 49	9 50 to 9	9 Over						10 to 4	19 50 to 99	Over
L-7541	506	Protector Unit	10	$2\frac{1}{2}$	\$.65	\$.63	\$.60	L-8288	520 Pr	otector Un	it 1	$0 2^{1/2}$	\$.65	\$.62	\$.60
54					Prices s	hown ar	e subject	to change w	ithout no	tice.					

## Reliable Fuse Type Indoor Station Protectors



One piece design simplifies mounting and installation. Special low absorption porcelain is used for base. Listed by Underwriters' Laboratories. Furnished with two ceramic type fuses. Binding posts are silicon bronze and are equipped with brass washers and nuts.

Reliable self-cleaning sawtooth discharge blocks are standard equipment. Static discharges or surges are instantly drained without leaving the line grounded.

Size,	31/2X0/16X21/2	inches.

				Dis-		Ship.	_NET	PRICE ]	EACH_
		Fuse		charge					100
Cat. No.	Mfr. No.	No.	Amps.	Blocks	bons	Lbs.	1 to 24	25 to 99	& Over
L-2216	955	55L	7	P495	P197	<b>2</b>	\$2.20	\$2.08	\$1.97
L-2214	955A	77L	7	P495	P197	<b>2</b>	2.15	2.03	1.92
L-8289	955C	55L	7	Grd.	Grd.	<b>2</b>	2.30	2.18	2.07

### **Reliable Five Pair Protectors**



The No. 222 ten wire crossarm arrester effectively drains static from exposed lines. It is recommended for use with unprotected cable terminals where open wire or drop wire leads are too long to be left unprotected. Entrance slots at the base of this outdoor arrester permit bridle wires to loop through on the way to the terminal. These entrance slots are plugged with plastic tape which remains tight until re-

tape which remains tight until removed. Used at underground rural railroad crossings, also for protection of line repeating coils and similar work. Size, 8½x33%x4½ inches.

	- NO 70 - 10 - 10 - 10 - 10 - 10 - 10 - 10 -			Ship.	NE	T PRICE E.	ACH
Cat. No.	Mfr. No.	Discharge Blocks	Carbon Blocks	Wt. Lbs.	1 to 24	25 to 99	100 & Over
L-2211	222	P495L	P663	4	\$6.55	\$6.22	\$5.89
L-8200	222B	WE30	P1385	$2\frac{1}{4}$	6.55	6.22	5.89
L-8201	222C	11	P663	$2\frac{1}{4}$	6.55	6.22	5.89
L-8202	222D	P495Y	P663	$2\frac{1}{4}$	6.55	6.22	5.89

# **Cook High Potential Protectors**



Protects drop wires and cables terminating in unprotected cable terminals where constant static drain is required. Five-pair capacity.

Non-corrosive metal hood, Everdur studs, and galvanized mounting bracket. Phosphor bronze spring clips accommodate non-grounding Tru-Gap Dischargers.

	-NET	PRICE	EACH_
t.			100

 No.
 Description
 Lbs. 1 to 24
 25 to 99
 & Over

 L-2193
 7
 Complete with Dischargers
 3
 \$6.55
 \$6.22
 \$5.91

### **Reliable Indoor Protectors**



Cat. Mfr.

Supplied with sawtooth discharge blocks and carbons. Air gap provides path to ground, protecting against static and lightning discharges. Threaded phenolic cap keeps the air gaps dust-free. Base is low absorption, electrical grade glazed porcelain.

Size, 35/8x21/2x25/16 inches.

				Ship.	-NET	PRICE E	ACH
		Discharg		Wt.			100
Cat. No.	Mfr. No.	Blocks	Carbons	Lbs.	1 to 24	25 to 99	& Over
L-2223	977AA	P495	P197	1	\$1.25	\$1.20	\$1.14

## Cook RDW Tap Wire Terminals



A compact wire terminal for rural distribution, having all the advantages of the Cook Stranterm cable terminal. The line wires run directly through the terminal and are terminated without cutting. This is accomplished by using a unique sliding split grommet sealing arrangement on each side of the unit. It

can be installed unprotected and later on protected on a pairby-pair basis, using Cook 41-290 Minigap arresters.

			6 Pc	ir	124	Net .	-NET	PRICE E	ACH_
Cat.	Mfr.		L	W		Wt.			100 &
No.	No.	Description	In.	In.	In.	Lbs.	1 to 24	25 to 99	Over
352-1610	352-1610	Less Arrester	9	4	2%	$2\frac{1}{4}$	\$9.95	\$9.45	\$8.98
352-1611	352-1611	With Arrester	9	4	2%	$2\frac{1}{2}$	14.95	14.20	13.49
		1	I P	air					
352-1615	352-1615	Less Arrester	16	4	27%	21/2	13.00	12.35	11.73
352-1616	352-1616	With Arrester	16	4	21/8	3	20.95	19.90	18.90
		1	16 P	air					
352-1620	352-1620	Less Arrester	16	4	21%	33/4	15.50	14.73	13.99
352-1621	352-1621	With Arrester	16	4	27/8	$4\frac{1}{2}$	26.75	25.41	24.13

# **Cook High Potential Lightning Arresters**



This arrester was developed for station protection and static drain on rural circuits where lightning is the principal hazard. The unit employs the Cook Tru-Gap dischargers with carbon

The unit employs the Cook Tru-Gap dischargers with carbon blocks mounted on a porcelain block assembled to formed aluminum mounting bracket protected with zinc hood. A neoprene gasket seals the wire entrances. The hood is secured by a removable locking device.

Size 31/2x21/2x21/2 inches.

			net	-NE1	PRICE E	ACH
Cat.	Mfr.		Wt.			100
No.	No.	Description	Lbs.	1 to 24	25 to 99	& Over
L-2188	1	With 7½ Mil Gap	3/4	\$1.70	\$1.61	\$1.53

Num Dates Elect

### **Reliable Ceramic Fuses**

		Rat-	Length Shoulder	NET PER	PRICE
11221	V26210 010	ing	to Shoulder		500
t. No.	Mfr. No.	Amps.	Inches	1 to 499	& Over
4340	27L	5	43/4	\$18.00	\$16.19
4342	27L	7	43/4	18.00	16.19
4378	77L	5	434	25.60	23.06
4379	77L	7	434	25.60	23.06
4370	55L	5	41/16	33.00	31.34
4372	55L	7	41/16	33.00	31.34

### Cook Precision Rated Fuses

				_NETPRICE PER 100_		
			Rating		500	
Cat. No.	Mfr. No.	Type	Amps.	1 to 499	& Over	
L-4330	A7	Wood	5	\$13.85	\$13.16	
L-4331	A7	Wood	7	13.85	13.16	
L-4334	A9	Lavite	5	18.00	17.10	
L-4311	A9U	Lavite	7	23.75	22.56	
L-4336	A12	Lavite	5	16.60	15.77	
L-4360	A45	Lavite	1	18.00	17.10	
L-4315	A52	Fibre	7	33.00	31.35	



# Cook Testerm Drop Wire Connectors

An inexpensive, safe way to make drop wire connections to open line wire. Mount the Testerm on the crossarm. Attach tie wires to the open line wires with split sleeves and terminate them on the two studs. Drop wires attach to the same studs. No soldering or taping. To test, just lift the one-piece rust-proof cover.

Contraction of the		N	NET PRICE EACH			
0				100		
Cat. No.	Mfr. No.	1 to 24	25 to 99	& Over		
L-3799	563-30	\$1.25	\$1.19	\$1.13		

# **Reliable Single Pair Protectors**



Designed to drain lightning and static voltages from open wires and long drop wires that are connected to cable. When used with a good ground, it can be depended upon to reduce these voltages at the cable-open wire junction, thereby reducing cable trouble. Equipped with

sawtooth discharge blocks, porcelain base, aluminum cover with stainless bead chain and cover locking screw. Aluminum bracket has two  $\frac{1}{22}$ -in. round holes for wood screw mounting, and one  $\frac{1}{22}$ -in. square hole for carriage bolt mounting.

		Dis-		ShipNET PRICE EACH					
		charge	Carbon	Wt.		12/11/11/11/12/201	100		
Cat. No.	Mfr. No.	Blocks	Blocks	Lbs.	1 to 24	25 to 99	& Over		
L-8298	450	P495	P1385	1	\$1.70	\$1.61	\$1.53		
L-8299	451	P495L	P1385	1	1.70	1.61	1.53		
L-8278	452	P495Y	P1385	1	1.70	1.61	1.53		

### Reliable High Voltage Protectors



Designed to be used in conjunction with station and cable protection where communications circuits are exposed to high voltage power circuits. Equipped with heavy cylindrical carbons, aluminum cover and bracket with stainless cover locking screw. The cover can be removed for inspec-tion or cleaning of carbons. Three poly-ethylene insulated No. 10 AWG copper wires are permanently attached to the car-

bons. Two of these wires are two feet long for line wire termination, and one is six feet long for ground termination. Bracket has two 1/22-in. round holes for wood screw mounting and one <sup>13</sup>/<sub>32</sub>-in. square hole for carriage bolt mounting.

		Approx. Air Gap	Ship.	Nei	PRICE, E.	ACH
Cat. No.	Mfr. No.	Breakover Volts	Wt. Lbs.	1 to 24	25 to 99	100 & Over
L-8279 L-8280	$20\mathrm{HVP}$ $30\mathrm{HVP}$	$2000 \\ 3000$	$1\frac{1}{4}$ $1\frac{1}{4}$	\$3.60 3.60	\$3.42 3.42	\$3.24 3.24



# Hy-Cap Power-Cross Protectors

Dimensions: Single pair-height, 6 inches; width, 3 inches; depth, 3 inches. Five pairheight, 8 inches; width, 41/2 inches; depth, 41/2 inches.

		Sing	e Pair		
		Net Wt.	-Net	r Price, F	CACH 100
Cat. No.	Mfr. No.	Lbs.	1 to 24	25 to 99	& Over
L-8542	501-40	1	\$3.55	\$3.37	\$3.20
		Five	Pair		
L-8543	501-50	$4\frac{1}{2}$	\$19.00	\$18.05	\$17.15

# Reliable Wire Terminals

Protected and Unprotected



For use with rural distribution wire and plastic cable.

5 Pair				
	Ship.	-NET	PRICE ]	EACH_
Protector	Wt.			100
Unit No.	Lbs.	1 to 19	20 to 99	& Over

	Mfr.	Type	Protector	Wt.		1 101010 1	100
Cat. No.	No.	of Block	Unit No.	Lbs	. 1 to 19	20 to 99	& Over
*L-8336	5503	Porcelain	Unprotected	2	\$3.45	\$3.30	\$3.10
			6 Pair				
+L-8337	5504	Resin Filled	504	5	\$16.00	\$15.20	\$14.40
†L-8338	5505	Resin Filled	Unprotected	4	7.80	7.40	7.05
†L-8339	5506	Resin Filled	506	5	16.00	15.20	14.40
*L-8340	5507	Resin Filled	Unprotected	<b>2</b>	4.25	4.05	3.85
			11 Pair				
†L-8344	5524	Resin Filled	504	6	\$22.75	\$21.65	\$20,50
+L-8345	5525	Resin Filled	Unprotected	5	9.80	9.35	8.85
†L-8346	5526	Resin Filled	506	6	22.75	21.65	20.50
			12 Pair				
†L-8356	5541	Resin Filled	504	7	\$26.40	\$25.10	\$23.80
+L-8357	5542	Resin Filled	Unprotected	6	10.00	9.50	9.00
†L-8358	5543	Resin Filled	506	7	26.40	25.10	23.80
			16 Pair				
†L-8347	5544	Resin Filled	504	8	\$29.80	\$28.35	\$26.85
†L-8350	5545	Resin Filled	Unprotected	6	10.85	10.30	9.80
†L-8352	5546	Resin Filled	506	8	29.80	28.35	26.85
			18 Pair				
*L-8359	5571	Resin Filled	504	9	\$37.15	\$35.30	33.45
*L-8365	5572	Resin Filled	Unprotected	8	12.55	11.95	11.30
*L-8366	5573	Resin Filled	506	9	37.15	35.30	33.45
			26 Pair				
*5574	5574	Resin Filled	504	10	\$46.00	\$43.70	\$41.40
*5575	5575	Resin Filled	Unprotected	8	14.00	13.70	13.00
*5576	5576	Resin Filled	506	10	46.00	43.70	41.40
	0010				10.00	10.10	11.10

\*Formed aluminum housing for pole or cross arm mounting. \*Cast aluminum housing for strand, pole or wall mounting.

### **Reliable Protector Units**

Cat. No. 1	Mfr. N		*10	50	Each 100 & Over
L-2238	504	For Use with Fuseless Station Protectors	\$.65	\$.63	\$.60
L-7541	506	For Use with Strand Cable Ter- minals			
*Minin	mum	package 10 units.			

### Cook Minigap Units

			_Net ]	Price E	Lach_
Cat. No.	Mfr. No.	Description	1 to 19	20 to 99 d	100 kOver
L-2234	41-290	Snap in Type for Stranterm and RDW Terminals	\$.38	\$.36	\$.34
L-2229	41-310	For PLX and RDX Cable Ter- minals	100	2000 - 2000 - 2000 2000 - 2000	

# **Cook Stranterm Cable Terminals** With 24-Gauge Lead Stub

Cable stubs are soldered to heavy Everdur studs imbedded in an unsaturated Polyester thermal setting plastic with fiber-glass filler. Assures indestructible, moisture-proof, gas tight potting of terminal core. The 11 and 16-pair cable stub and core are interchangeable in standard terminal housing. Left and right-hand cable entrance to terminal box is also

possible. Alternate arrangements are accomplished by removal and reinsertion of one screw. Drop wires are dressed and supported by 3 corrosion resistant steel wire retaining loops.

Other features are the quick opening cover lock and weatherproof cover design, embossed Mini-Gap snap-in sockets, spring bronze ground strip, and Neoprene self adhering drop wire entrance seal.

11, 16 and 26-pair terminals with protectors are available with 51/2-foot lead stubs.

		6 Pair	Net	N1	ET PRICE EAC	ен
			Wt.			100
Cat. No.	Mfr. No.	Description	Lbs.	1 to 19	20 to 99	& Over
L-8660	352 - 1600	With 31/2-Ft. Stub less Protectors	21/4	\$13.25	\$12.58	\$11.95
L-8661	352 - 1601	With 312-Ft. Stub with Protectors	$2\frac{1}{4}$ $2\frac{3}{4}$	17.80	16.91	16.06
		11 Pair	11 11 12 12 1 <del>2</del>			
L-8662	352 - 1211	With 31/2-Ft. Stub less Protectors	41/2	\$15.70	\$14.91	\$14.16
L-8663	352 - 1240	With 312-Ft. Stub with Protectors	$4\frac{1}{2}$ $4\frac{3}{4}$	25.80	24.51	23.28
		16 Pair				
L-8664	352 - 1216	With 3½-Ft. Stub less Protectors	434	\$18.85	\$17.91	\$17.01
L-8665	352 - 1241	With 312-Ft. Stub with Protectors	$\frac{4^{3}_{4}}{5^{1}_{8}}$	32.95	31.30	29.73
		26 Pair				
L-8666	352 - 1360	With 31/2-Ft. Stub less Protectors	634	\$29.75	\$28.26	\$26.85
L-8667	352 - 1361	With 31/2-Ft. Stub with Protectors	$\frac{63}{4}{71/2}$	53.55	50.87	48.33

Reliable RU Unprotected Cable Terminals A reversible unprotected terminal equipped with a detachable, mounting bracket for easy installation to prevent harming the box when driving lag screws. Jumper wires enter through wide vince of any formed to terminal binding parts guide rings at base and are famed to terminal binding posts over a flat surface. Gravity catches on faming plate will hold cover in a raised position; also secured with a chain so it cannot be dropped. Insulation is molded bakelite and terminal binding posts are sealed in back to prevent turning. Binding posts are treated for protection against season cracking. Beveled washers simplify the placing of jumpers.

		6 Pair	O/A	Net	N	ET PRICE E	ACH	
12000			Ht.	Wt.			100	
Cat. No.	Mfr. No.	Description	In.	Lbs.	1 to 19	20 to 99	& Over	
L-8310	RU- 6	Less Stub	11	5	\$8.40	\$7.98	\$7.56	
L-8311	RU- 6	With 6-Ft. Stub	11	9	11.45	10.88	10.31	
		11 Pair						Historic
L-8312	<b>RU-11</b>	Less Stub	11	6	\$10.00	\$9.49	\$8.99	RU
L-8313	<b>RU-11</b>	Less Stub With 6-Ft. Stub.	11	10	15.10	14.35	13.59	
		16 Pair						Constant of
L-8314	<b>RU-16</b>	Less Stub	$12\frac{1}{2}$	7	\$11.90	\$11.30	\$10.71	
L-8315	<b>RU-16</b>	With 6-Ft. Stub	$12\frac{1}{2}$	11	18.00	17.10	16.20	
		26 Pair						
L-8316	<b>RU-26</b>	Less Stub	17	11	\$17.00	\$16.16	\$15.31	Sie a ch
L-8317	<b>RU-26</b>	With 6-Ft. Stub	17	17	24.85	23.62	22.38	0-0

### **Reliable Strand Cable Terminals**

For strand, pole and surface mounting. Uses reinforced cast resin binding post terminal blocks with a choice of lead or plastic cable stubs. Suitable for use in cable systems maintained under gas pressure. Cast aluminum housings are equipped with stub cable entrance holes at opposite ends for reversal of stubs. Stub entrance is sealed with ring grommet; the opposite entrance with a solid grommet. The two entrances also provide means for connecting a plastic and a lead cable, where direct splicing is not desirable. The 26 pair terminal housing and stub are reversible without changing the terminal block. The 11 and 16 pair terminals can be strand mounted while the 26 cannot.

### \*Protected Cable Terminals with No. 506 Protector



# **Unprotected Cable Terminals**

			6 Pair						Lgth.	6 Pair			
		Lgth. Std. Stub	Ship. Wt.	Ne	T PRICE E				Std. Stub	Ship. Wt.	Ne'	r Price E.	ACH
Cat. No.	Mfr. No.	Ft.	Lbs.	1 to 19	20 to 99	100 & Over	Cat. No.	Mfr. No.	Ft.	Lbs.	1 to 19	20 to 99	& Over
L-8322	ST- 6P	41/2	10s. 7	\$17.80	\$16.91	\$16.06	L-8318	ST- 6	$4\frac{1}{2}$	6 11 Pair	\$13.25	\$12.58	\$11.95
			11 Pair				L-8319	ST-11	41/2	61/2	\$15.70	\$14.91	\$14.16
L-8323	ST-11P	41/2	8	\$25.80	\$24.51	\$23.28		17 T. T.T.	-/2	16 Pair	+	4	+
			16 Pair			C. 600 (1997) (1997) (1997)	L-8320	ST-16	41/2	8	\$18.85	\$17.91	\$17.01
L-8324	ST-16P	$4\frac{1}{2}$	10	\$32.95	\$31.30	\$29.73	†L-8321	ST-26	7	26 Pair 10½	\$29.75	\$28.26	\$26.85
			26 Pair							51 Pair			
† <b>L-8325</b>	ST-26P	7	13	\$53.55	\$50.87	\$48.33	ST-51	ST-51	7	18	\$50.10	\$47.64	\$45.13

\*No. 504 Protector Unit also available; specify whether No. 504 or No. 506 is desired.

†For pole and wall mounting only.

PLASTIC CABLE STUBS: No additional charge, 24-gauge polyethylene sheathed will be supplied when plastic stubs are specified. Polyvinyl chloride sheathed stubs are available. Specify plastic when placing order.

### Cook XB Unprotected Cable Terminals

Terminal cable box and bracket are formed of heavy rust-resisting iron, riveted together and hot galvanized. Hood is formed of heavy sheet zinc. A galvanized steel chain is attached to the hood. The terminal may be mounted with cable stub carried out of either top or bottom.

Cable enters through a well in steel box in which solder is puddled so that tight connection is made. Face plate and fanning strips are made of a single piece of moulded bakelite. The 12/24 studs are set in face plate so they cannot turn.

		XB-6, 6 Pair	O/A	Net	NE'	r Price E.	ACH
			Ht.	Wt.			100
Cat. No.	Mfr. No.	Description	In.	Lbs.	1 to 19	20 to 99	& Over
L-8740	452 - 3502	Less Stub	9	4	\$8.40	\$7.98	\$7.58
L-7441	452 - 3506	With 51/2-Ft. Stub	9	7	11.45	10.88	10.33
		XB-11, 11 Pair					
L-7475	452 - 3503	Less Stub	$12\frac{1}{2}$	6	\$10.00	\$9.50	\$9.02
L-7476	452 - 3509	With 51/2-Ft. Stub	$12\frac{1}{2}$	141/2	15.10	14.34	13.62
		XB-16, 16 Pair					
L-7477	452-3504	Less Stub	$12\frac{1}{2}$	$6\frac{1}{2}$	\$11.90	\$11.30	\$10.73
L-7479	452 - 3512	With 51/2-Ft. Stub	121/2	15	17.90	17.00	16.15
		XB-26, 26 Pair					
L-7480	452 - 3505	Less Stub	151/4	10	\$17.00	\$16.15	\$15.34
L-7481	452 - 3515	With 51/2-Ft. Stub	1514	21	24.85	23.61	22.43
2		Reliable Type "B" Protected C		Termi	nals		



Square weather-tight aluminum alloy cover holds securely in any raised position and cannot be tilted into contact with live parts.

Heavy silicone bronze binding posts are at the front, accessible without removing fuses or reach-ing around the terminal. Binding post insulation is high-grade molded phenolic. Discharge blocks are held by individual springs

and cannot be accidentally loosened or crossed.

Easily accessible at sides of terminal. The detachable bracket is mounted without gaining the pole.

Heavy binding posts are treated to prevent season cracking. All metal parts are rounded for safety to linemen. Beveled washers on binding posts make it easy for linemen to insert wires. Type B Cable Terminals are equipped with No. 27L 5-ampere ceramic fuses. No. P495L saw-

tooth discharge blocks and No. P1384 carbons.

		6 Pair	O/A	Net.	NE	T PRICE E.	ACH
	Mfr.		Ht.	Wt.			100
Cat. No.	No.	*Description	In.	Lbs.	1 to 19	20 to 99	& Over
L-8349	B27-6	Less Stub.	141/2	10	\$21.35	\$20.30	\$19.23
L-8351	B27-6	With 7-Ft. Stub	141/2	16	24.00	23.20	21.98
		11 Pair					
L-8300	B27-11	Less Stub	141/2	11	\$28.90	\$27.45	\$26.01
L-8301	B27-11	With 7-Ft. Stub	$14\frac{1}{2}$	17	37.20	35.32	33.46
		16 Pair					
L-8302	B27-16	Less Stub	$17\frac{1}{2}$	13	\$41.20	\$39.15	\$37.09
L-8303	B27-16	With 7-Ft. Stub	171/2	$19\frac{1}{2}$	50.70	48.16	45.63
		26 Pair					
L-8304	B27-26	Less Stub	$23\frac{3}{4}$	21	\$56.50	\$53.65	\$50.83
L-8305	B27-26	With 7-Ft. Stub	$23\frac{3}{4}$	27	68.45	65.04	61.62
*Plastic	cable stub	os at no extra cost. 24-gauge (PE) Polvet	hylene o	color cod	led plastic	stub will	be sup-

plied when specified.

Extra length stubs and special 24-gauge polyethylene or polyvinyl chloride sheathed stubs are available when specified.

### Cook UX Unprotected Underground Cable Terminals

Designed to facilitate installation and service in manhole termination and distribution of underground cable systems.

Body and cover of cast, non-porous red brass; locking screw and hinge pins of brass. Silicon bronze mounting bracket.

Cable enters through a well in a cable chamber in which solder is puddled for a tight connection. Terminal may be mounted with cable stud out of top or bottom.

Service outlets are provided in sides of terminal and are sealed with a <sup>3</sup>/<sub>8</sub>-in. brass pipe plug. Lead sheath of instrument distribution cables are terminated in heavy brass stuffing boxes set in service outlets.

Cat.		6 Pair			Net Price
No.	Mfr. No.	Description Less Stub	In.	Lbs	. Each
L-8751	512 - 3702 512 - 3703	W/5-Ft. Stub.	73/4		26.25
		II Pair Less Stub. W/5½-Ft, Stub.			
L-8755	512 - 3706	16 Pair Less Stub W/5½-Ft. Stub. Stuffing Box Con	111/2	29	50.65

# Reliable Type RUG Unprotected Underground Cable Terminals

Designed for use in manholes for the termination and distribution of underground cable systems.

Silicon bronze binding Silicon bronze binding posts set in a phenolic face plate; provided with bevelled washers to facili-tate wiring. A gravity catch in terminal proper slips over top of hot-dip galvanized bracket and is belted into position at bot bolted into position at bottom. Brackets are detachable and reversible. Re-

movable brass plugs close box entrances until solder-dipped brass stuffing boxes to accommodate entering instrument cables are installed. No. 24 AWG stub is standard. 6 Pair

			O/A	Net	_NET	PRICE	EA.
Cat.							
No.	No.	Description	In.	Lbs	.1 to 19	20to 99	Over
RUG-6	RUG-6	W/6-Ft. Stub	81/4	25	\$26.25	\$24.96	\$23.65
RUG-6	RUG-6	W/15-Ft. Stub	81/4	31	28.45	27.03	25.61
		II Pair					
L-8360	RUG-11	W/6-Ft. Stub	81/4	26	\$38.10	\$36.20	\$34.29
L-8361	RUG-11	W/15-Ft. Stub	81/4	32	41.00	38.95	36.90
		16 Pair					
L-8362	RUG-16	W/6-Ft. Stub	101/2	32	\$50.65	\$48.11	\$45.58
L-8363	RUG-16	W/15-Ft. Stub	1012	37	54.95	52.20	49.45
L-8364	P-3757	Stuffing Box Comp.		3/10	.95	.90	.85







Terminal blocks used in the wire terminals are sold separately for use in building boxes or similar housings. Blocks with No. 506 protector units are for cable protection; blocks with No. 504 protector units are for station protection.

			6 Pair	-NET	PRICE H	ACH
	Mfr.	Type of	Protector	11		100
Cat. No.	No.	Block	Unit No.	1 to 19	20 to 99	& Over
L-8210	5514	Resin Filled	504	\$10.05	\$9.55	\$9.05
L-8211	5515	Resin Filled	Unprotected	1.85	1.75	1.65
L-8212	5516	Resin Filled	506	10.05	9.55	9.05
L-8213	5561	Resin Filled	Unprotected	1.78	1.70	1.60
			11 Pair			
L-8214	5554	Resin Filled	504	\$16.50	\$15.70	\$14.85
L-8215	5555	<b>Resin Filled</b>	Unprotected	3.55	3.40	3.20
L-8216	5556	Resin Filled	506	16.50	15.70	14.85
			16 Pair			
L-8217	5564	<b>Resin Filled</b>	504	\$23.50	\$22.35	\$21.15
L-8218	5565	<b>Resin Filled</b>	Unprotected	4.55	4.35	4.10
L-8219	5566	Resin Filled	506	23.50	22.35	21.15
			26 Pair			
5584	5584	<b>Resin Filled</b>	504	\$39.00	\$37.05	\$35.10
5585	5585	Resin Filled	Unprotected	7.40	7.05	6.70
5586	5586	<b>Resin Filled</b>	506	39.00	37.05	35.10

**Reliable Neoprene Splicing Sleeves** 



For housing straight-through type or terminal type splices where plastic jacketed, plastic insulated cable is used. One series of sleeves has a built-in watertight ground post for connecting the shield of the plastic cable to an external ground. A second series has an air valve for pressure testing. Sleeves are simple to install, can be tested for air tightness (air valve type) after installation and are easily accessible. Instructions packed with each kit.

Sleeve with Valve (No G	round Post)
-------------------------	-------------

			Ship.	-NE	T PRICE EA	CH
		Main Cable	Wt.			100
Cat. No.	Mfr. No.	O.D. In.	Lbs.	1 to 19	20 to 99	& over
L-8390	5400	3/4 to 15/16	23/4	\$9.45	\$8.95	\$8.50
L-8391	5401	5% to 3/4	23/4	9.45	8.95	8.50
L-8392	5402	7/16 to 5/8	23/4	9.45	8.95	8.50
	Slee	eve with Grou		(No Val	ve)	
L-8393	5406	3/4 to 15/16	23/4	\$9.45	\$8.95	\$8.50
L-8394	5407	5% to 3/4	$2\frac{3}{4}$	9.45	8.95	8.50
L-8395	5408	7/16 to 5/8	23/4	9.45	8.95	8.50

Also available with ground posts and valves.

NOTE: All sleeves are supplied with the <sup>5</sup>/<sub>5</sub>-inch entrance hole closed with a removable plug. Leave the plug in for straight through splices.

## Reliable Unprotected Single Pair Watchcase Terminals



Two post wire terminal simplifies unprotected single pair connections between drop or bridle wire and RD or Urban Distribution Wire. It is a compact unit, comprised of a molded phenolic body with molded-in binding and mount-

ing post. Flexible, snap-on neoprene cover. Measures only  $3\frac{1}{4}$  inches in diameter.

			Ship.	_NET	PRICE E	ACH
			Wt.			100
Cat. No.	Mfr. No.	Type Block	Lbs.	1 to 19	20  to  99	& Over
L-3796	5500	Molded Plastic	1/2	\$.90	\$.85	\$.80

### Reliable Ready Access Series Cable Terminals and Closures



This easily installed and easily maintained terminal and splicing facility is designed for use with plastic jacketed, plastic insulated conductor. Up to four 6-pair Reliable No. 105 Terminal Blocks can be added, or the space can be used for loading coils. The flexible neoprene cover is conveniently folded back while internal wiring is altered to meet changing requirements. Series 300 and 400 provide four entrance nozzles for branch splicing, terminal and loading facilities. Terminal blocks are not supplied in Ready Access units. They must be ordered separately.

#### For Straight Splices and Terminals

			Ship.	-NET	PRICE	EACH_
			Wt.			100
Cat. No.	Mfr. No.	Cable, O.D.	Lbs.	1 to 19	20 to 99	& Over
L-8370	100-A-0	Up to 1.0 Inch.		\$6.50		\$5.90
L-8396	200-0	1.0 to 2.2 Inches.	$5\frac{3}{4}$	15.00	14.25	13.50
	F	or Branch Splices ar	nd Terr	minals		
300-0	300-0	Up to 1.0 Inch	6	\$14.10	\$13.40	\$12.70
400-0	400-0	1.0 to 2.2 Inches.	11	21.00	19.95	18.90

### Reliable Terminal Blocks For Use in Ready Access Series Cable Terminals

Must be ordered separately. Not included in cable terminals as shipped from factory. All wires (color-coded) and binding posts are imbedded in thermosetting reinforced polyester resin. Two brass washers and one  $\frac{3}{6}$ -inch hex brass nut furnished for each binding post. Protected and unprotected units available.

			-NET	PRICE E	ACH
					100
Cat. No.	Mfr. N	b. Description	1 to 19	20 to 99	& Over
		6-Pair Block, Unprotected			
L-8234	105-P	6-Pair Block, Protected	3.35	3.20	3.00




Designed for independent telephone installation as a splice maker, protected or unprotected cable terminal, (optional) wye branch splice, test point.

			Unprotected	-NET	PRICE .	EACH-
	Cat.	Mfr.				100
	No.	No.	Description	1 to 19	20 to 99	& Over
	81-99	81-99	No Terminal Block	\$7.30	\$6.95	\$6.60
	81-100	81-100	One 6-Pr. Block	10.90	10.40	9.85
	81-312	81-312	Two 6-Pr. Blocks	14.50	13.85	13.10
	81-318	81-318	Three 6-Pr. Blocks	18.10	17.30	16.35
ľ	81-324	81-324	Four 6-Pr. Blocks	21.70	20.75	19.60
	Also	availa	ble completely protec	cted wi	th or w	ithout
			inigap arrester in 6, 1			
		Iso ava				0

Complete information available on request.

Prices shown are subject to change without notice.

Non Doron El or



# STORAGE BATTERIES

# Storage Batteries

In selecting the proper battery for telephone installation, purchaser should consider requirements of his particular ex-change and ratio of cost to potential life of battery which will

meet these requirements. Generally, life of a battery is determined by two factors: type of plates and method of charging. There are two general types of plates: Planté and Faure. Both types have been proved in telephone work; however, long life is generally conceded to Planté type, while Faure type usually has lower unit capacity cost.

Planté plates are formed from lead with active material electrochemically deposited on ribbons or grooved strips. Faure (or pasted) plate is formed by mechanical pasting of active material into open spaces of grid-shaped lead-antimony sheet. This construction is used by virtually all manufacturers of Faure cells.

Storage batteries are available in lead antimony and lead calcium types. All-steel battery racks for the various types and sizes of batteries are available as well as maintenance equipment such as thermometers and hydrometer syringes.

### **Exide Batteries**

Assembled in heat-resistant and shock-absorbing polystyrene jar and cover. The cover is permanently sealed to the jar against leakage. Molded glass jar type also available. Can be furnished in single, two and three-cell units.

Exide-Manchex (Planté) Type

Exide-Manchex (Plante) Type Positive plates of heavily corrugated pure lead strips rolled into spiral buttons and forced under pressure into a heavy Silvium alloy grid (lead, antimony, silver and other elements patented by Exide). Negative plates are designed to match the positive plates. Elements are hung from ledges molded into jar ends. Capacities from 8 to 960 amp.-hr. are available. Batteries with elements suspended from cover also available. Evide-Tytex (Pasted-Plate) Type

Exide-Tytex (Posted-Plote) Type A superior type of flat plate battery. The active material of both positive and negative plates is pasted into the Silvium grid of framework of interlocking rib and bar design and locked in place by the horizontal bars. Plates are separated by microporous separators combined with Vitrex retainers. Capacities from 10 to 1680 amp.-hr. are available. Exide Lead-Calcium Type Positive and portive plates of lead-calcium.

Positive and negative plates of lead-calcium. Capacities from 50 to 1680 amp.-hr. are available.

### **Gould Batteries**

All posts have bolt holes in two directions that permit assembling cells end-to-end or sideto-side. Assembled in acrylonitrile styrene co-polymer clear plastic jar with leak proof plastic cover. A molded ledge on each end of the jar supports elements.

### Gould Plante (Pure Lead) Type

Positive plates of pure lead are scored to raise many evenly spaced ridges on both sides of plate. Negative plates are balanced to match positive plates. Durable rubber separators. Capacities from 8 to 960 amp.-hr. are available.

Gould Kathanode Lead Antimony Type Positive plates consist of Diamond Z grid (heavy diagonal mem-bers of solid lead beveled to wedge active material in place), Durapor separators, spun glass retainer mats and plastic unit-seal perforated envelope. Negative plates are balanced to match positive plates.

Capacities from 10 to 7000 amp.-hr. are available. Gould Lead-Calcium Type Positive plates consist of Diamond Z grid—heavy diagonal members of solid lead beveled to wedge active material in place, Durapor separators, spun glass retainer mats, and plastic unit-seal perforated envelope. Negative plates are balanced to match positive plates.

Capacities from 50 to 1680 amp.-hr. are available.

### C & D Batteries

Plates have triple insulation consisting of thick fiberglas mat, microporous separators, and perforated plastic retainer. Plates are extra thick (.266 inch) and are both suspended and supported so as to allow normal plate growth. Cells are assembled in a clear polystyrene container with a Hi-Impac cover. Cells have a Saftee-Vent which guards against the danger of accidental explosion. Sparks or flames cannot enter cell, yet, gasses may pass through freely. Vent also acts as a funnel to simplify water additions and hydrometer readings. Cell sizes up to 660 ampere hours have a Plastite post seal. Sizes 720 to 1680 ampere-hours have a lead insert in cover welded to the post. Both types of construction eliminate acid creepage.

C & D PlastiCal Lead-Calcium Type Positive and negative plates of lead-calcium. Capacities from 50 to 1680 amp.-hr. are available. C & D PlastiCell Lead Antimony Type

Positive and negative plates of lead anitmony. Capacities from 10 to 1680 amp.-hr. are available.

### Complete Information and Prices on Application





Lead-Calcium Type



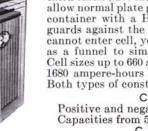
PlastiCell Lead Antimony Types



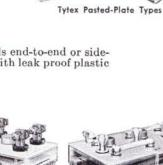
Manchex Type



Planté Type







Kathanode Lead-Antimony Type



# **POWER AND TEST EQUIPMENT**

# Lorain Flotrol Battery Chargers



An automatic charger of the floating charge type. Its regulation is controlled by saturable magnetic reactors. Rectification is accomplished by the use of longlife selenium rectifiers. The operation of this charger does not depend on the use of tubes, relays, motors or other expendable equipment.

Unless otherwise specified, the output voltage is maintained constant within plus or minus 1 per cent, from 10 per cent load to 100 per cent load.

On overload, the charger is automatically protected against damage by changing from a constant voltage type charger to a constant current type charger. Compensation for variation in input voltage is automatic and almost instantaneous.

Operates from 115 and 230-volt, 60-cycle, a.c. input, with various output range of d.c. voltages and amperes.

# Warren Transistor Float Rectifiers



A solid state, constant voltage, fully automatic battery charger. Employ silicon rectifiers with a transistor-magnetic amplifier control circuit to obtain line-load regulation of  $\pm \frac{1}{2}$  per cent from 0 load to 125 per cent load. Include no moving parts, no aging adjustments are required.

Operates from 115 and 230-volt, 60 cycle a.c. input, with various output range of d.c. voltages and amperes.

# **Raytheon Rectichargers**



A constant-voltage battery charger designed primarily for the float-charging of telephone batteries.

Magnetic amplifier automatically compensates for variations in output caused by aging of the selenium rectifiers.

Maintains the battery at full charge under all normal load conditions, and at the same time supplies full power requirements of the load. Battery furnishes power only when an overload occurs or when the input power to the Recticharger fails.

The constant voltage output of the unit regulated to within  $\pm 1$  per cent by a magnetic amplifier control circuit, prevents battery gassing and water loss caused by overcharging and undercharging.

Operates from 115/230-volt,  $\pm 10$  per cent, 60-cycle, a.c. input with various d.c. voltage and ampere outputs.

# Schauer Electrox Battery Eliminators

### For Single-Phase Operation




For operator's circuit on magneto switchboards. Delivers constant, hum-free direct current. With power-off relay for automatically transferring power to standby dry cells in the event of a.c. power failure.

Component parts consist of a transformer, full-wave copper-oxide rectifier, filter choke and condenser.

Operates from 115-volt, 60-cycle a.c. input with output of 4 bolts, d.c. at .5 ampere.

Complete Information and Prices on Application

# Lorain Sub-Cycle Frequency Converters



Supplies an output frequency which is one-third the input frequency. The converter supplies 20-cycle ringing current when supplied from a 60-cycle line or 162/3cycle ringing current when supplied from a 50-cycle line.

The frequency conversion is accomplished through the action of an inductance containing a saturable magnetic core, and a capacitor connected in a circuit with the inductance. There circuit elements are static, and do not make use of any mechanical movements, therefore they do not wear out or change their characteristics, even after prolonged use.

# Lorain K-5 Sub-Cycle Ringing Converters For Decimonic Ringing Systems



The Decimonic Ringing System used with the Sub-Cycle Converter provides a reliable selective ringing system using tuned bells. Has 10-cycle spacing between ringing frequencies which are 20, 30, 40, 50 and 60 cycles.

Features freedom from cross ring and elimination of frequency drift. The ringing frequencies are positively locked with the 60-cycle supply frequency so that the bells when once set to the proper frequen-

cy are always operated at their peak efficiency.


# Lorain Transistor Sub-Cycles For All Ringing Frequencies



Each output frequency generator is individually controlled with a screwdriver operated frequency adjustment accessible through the front panel. Once the frequency is set it is not subject to significant variation.

Operates directly from 50volt exchange battery. D.C. operation eliminates switch-

ing in case of a.c. power failure. Rated output current is .20 amperes per frequency, and full load can be carried on all five frequencies simultaneously. When using commutated ringing current distribution, this provides adequate capacity for 4000 lines or more.



### Leich Ringing Converters

Converter is vibrator type unit which converts a d.c. battery supply to an a.c. or pulsating current of wave form suitable for operating any of commercial telephone ringers tuned to proper frequency.

Vibrator consists of reliable tuned reed driven by motor coils energized from same battery supply. The tuned reed is adjustable to proper frequency by means of weights, and maintains its set frequency within close limits over long periods of time. However, frequency is somewhat dependent upon stable battery voltage.

Converters furnished for operation on either 24 or 48-volt battery supply. The regular telephone system battery is normally used. A self-regulated battery charging unit is recommended.

Code No.	Stock List No.	D.C Oper ating Volt	to and the second second	Price Each
40	08996	24	20 Cycle, 1 Vibrator	\$121.60
50-A	015138-A	48	20 Cycle, 1 Vibrator	113.50
50-B	015138-B	48	20 Cycle, 1 Vibrator Superimposed	116.90
50-C	015138-C	48	20 Cycle, 1 Vibrator Pulsating	114.00
50-D	015138-D	48	30 Cycle, 1 Vibrator	100.00
50-E	015277	48	60 Cycle, 1 Vibrator	218.40
328	012185	24	5 Frequency Synchromonic, Single Vibrators	469.40
329	012186	24	5 Frequency Harmonic, Single Vibrators	513.50
428	012189	24	5 Frequency Synchromonic, Twin Vibrators	653.40
429	012190	24	5 Frequency Harmonic, Twin Vibrators	668.20
875	013621	48	5 Frequency Decimonic, Twin Vibrators	700 00
070	013343	40	Start & Transfer Circuit	760.00
878	013343	48	5 Frequency Synchromonic, Twin Vibrators Start & Transfer Circuit.	707.00
879	013344	48	5 Frequency Harmonic, Twin Vibrators	
			Start & Transfer Circuit.	749.00
935	013603	48	5 Frequency Decimonic, Single Vibrators.	474.80
938	013606	48	5 Frequency Synchromonic, Single Vibrators	502.00
939	013607	48	5 Frequency Harmonic, Single Vibrators	482.00
945	014218	48	*5 Frequency Decimonic, Single Vibrators	
			Start & Transfer Circuit	615.80
948	015802	48	*5 Frequency Synchromonic, Single Vibrators	
			Start & Transfer Circuit	632.00
949	015803	48	*5 Frequency Harmonic, Single Vibrators Start & Transfer Circuit.	639.50

\*Arranged to transfer from primary source on power failure and frequency failure.

# Lorain Sub-Cycle RT, T and BC Units For PBX and Small Switchboards



Provide ringing and talking power in one compact cabinet.

Operate from  $117 \pm 5$  volts a.c., and has additional transformer taps for 111 or 123 volts input.

Frequency changing circuits deliver dependable 20-cycle or 30-cycle ringing current with excellent voltage regulation.

# Stewart Linemen's Test Sets



A highly accurate fault-locating instrument that quickly locates shorts, crosses, grounds, and wet spots—to the *inch!* Contains an exploring coil which is neutral to the tone on the sheath and messenger; the tone heard in the head

phone is only that of a pair which is at fault. Unit is also useful for locating high-resistance water leaks. Furnished complete with fishtail pickup coil and head phones. Operates on two No. 6 dry cells (order batteries separately).

		Wt.	Price
Cat. No.	Dimensions, In.	Lbs.	Each
L-6774	113/4 x 101/2 x 4	10	\$83.00

# Stewart Cable Testers and Locators



Combines all the outstanding features of the Cable Tester with a special Depth Coil that quickly locates and tells the depth of buried pipe and cable. The unit will save its cost many times in locating and determining the depth of old cable and conduit, the exact location of which is not known, or for

which records have been lost. It will end many hours of fruitless search, and possibility of accidentally injuring buried cable.

The Stewart Cable Tester and Locator uses four No. 6 dry cells and is equipped complete with fish-tail and depth coils, head phone and cord. All are self-contained in one sturdy carrying case. Order batteries separately.

		Wt.,	Price
Cat. No.	Dimensions, In.	Lbs.	Each
L-6773	11 x 12 <sup>1</sup> / <sub>2</sub> x 7 <sup>1</sup> / <sub>4</sub>	17	\$112.00

### Stewart Exploring-Coil Amplifiers



Cat. No.

L-6771

This dependable amplifier unit acts as a booster for cable testers and locators when low-resistance faults, noisy locations, and windy days make it difficult to get a clear signal. It increases the strength of the pickup tone. This handy,

Wt.,

Lbs.

11/2

pocket-sized unit is ready for work by connecting the pickup coil to the input posts, and the head phone to the output posts.

The voltage or signal strength gain of the amplifier is approximately 50 times. Operates on A and B batteries with panel-mounted volume control. Order batteries separately. Uses one each L-2381— $1\frac{1}{2}$  Volt A and L-2383—45 Volt B batteries.

Dimensions, In.

5 x 3 x 2



A simple self-contained instrument that will accurately locate water in cables, shorts of all kinds in cables, crosses, grounds, split pairs, etc. It uses only one dry cell. Its tone is like that of a woodpecker on a pole and cannot be confused with other noises. Can be used for locating trouble on open wire circuits as well as on cable circuits. (Furnished without batteries.)

	Wt.	Price
Cat. No.	Lbs.	Each
L-6777	15	\$86.00

## Weston Circuit Testers



A small, portable instrument, especially designed for the resistance and continuity method of checking circuits. The Type 1-E scale is calibrated with a double range, with resistance readings from 0-5000 ohms and 0-50,000 ohms. The Type 1-F has ranges 10 and 1000 ohms. A  $1\frac{1}{2}$  volt, No. 2 unit-cell battery is mounted inside the case, and adjustments for variation in battery voltage are made through a magnetic shunt available for adjustment outside of the case—a method that insures high accuracy at all times, as it in no way alters the internal resistance of the instrument.

Furnished with battery and test leads. Dimensions are 5 in. x  $2\frac{7}{8}$  in. x  $1\frac{7}{8}$  in.

		Wt.	Price
Cat. No.	Mfr. No.	Lbs.	Each
L-5580	689-1E	1	\$33.25
L-5582 689-1F		1	33.25
	Leather	Cases	
L-3300	*****	1/4	\$11.00

63

Prices shown are subject to change without notice.

Price

Each

\$65.00

### Triplett Volt-Ohm-Milliammeters



Pocket-size portable tester for a.c. and d.c. voltage, direct current and resistance analyses to 3 megohms. Unit construction of tester eliminates chance for shorts; resistors, shunts, rectifier, batteries are housed in a molded base, with direct connections made without cabling. Enclosed selector switch keeps dirt out, retains contact alignment permanently, eliminates loss between contacts. Only one switch adjustment is needed to select the range for any a.c. or d.c. voltage up to 5000, at 1000 ohms per volt; direct current from 0 to 100 ma. and 1 amp. Greater accuracy assured by precision film or wire-wound resistors-each in its own compartment. Black molded case is completely insulated, 3<sup>1</sup>/<sub>16</sub> x 51/8 x 29/16 inches. Three 11/2 volt, plug-in type selfcontained batteries. 50-inch test leads with clips and plugs. Ranges are:

D-C Volts 0-10-50-250-1000-5000, at 1000 Ohms/Volt. A-C Volts 0-10-50-250-1000-5000, at 1000 Ohms/Volt. D-C Milliamperes: 0-10-100, at 250 M.V.

D-C Amperes: 0-1, at 250 M.V. Ohms: 0-3000-300,000 (20-2000 at center scale) Megohms: 0-3 (20,000 Ohms center scale)

Cat. No.	Mfr. No.	Description	Each
L-7690	666-R	Meter	\$29.50
L-3537	666-RL	Black Leather Case and Strap	6.60

### Paragon Battery Boxes




A compact, convenient box for subscribers telephone batteries.

Made of sheet steel.

Insulator lined. Punched top and side for wire. Black lacquer finish.

Cat. No.	Description	Price Each
L-3007	For Two No. 6 Dry Cells	\$1.40
L-3008	For Three No. 6 Dry Cells	1.65

Sterling Pocket Meters



These pocket ammeters and voltammeters are built in a wide range of capacities to cover every current measuring requirement. All these meters have correct scale calibrations, are durable, have clearly marked dials, and nickel finish.

### Ammeters

For testing dry cells. Reading from 0 to 35 amperes.

Cat. No.	Mfr. No.	Diameter Inches	Wt. Lbs.	Price Each
L-2003	24	$2\frac{1}{4}$	1/4	\$2.10

### Voltammeters

For D.C. voltage and testing dry cells or storage batteries. Reading 0 to 35 amperes and 0 to 10 volts.

Cat. No.	Mfr. No.	Diameter Inches	Wt. Lbs.	Price Each
L-7680	44	$2\frac{1}{4}$	1⁄4	\$2.63

Telohms



For testing and locating telephone and switchboard trouble, shorts, grounds, high resistance, and open circuits in coils of all kinds, also partially shorted coils, high resistance transmitters, cutouts in receiver, desk stand and switchboard cords, hook-switch contacts, etc.

Equipped with a Weston 0-3 Volt Direct Reading Ohmmeter, 0-10,000 ohm scale, with glass protector mounted in a solid black walnut case that fits the pocket. Employs two standard flashlight type dry cells. The binding posts are arranged for loop, spade or straight tips.

Furnished complete with battery, "on-and-off" battery switch, cords and test clips.

Each
\$17.50
\$6.35

# **BOOTHS AND PAYSTATIONS**

### Alcoa Outdoor Telephone Booths

TELEPHONE

TELEPHONE

An outdoor, twenty-four hour Alcoa aluminum booth provides a tremendous potential source of revenue.

Constructed of high strength heat-treated Alcoa aluminum extruded shapes. Six interchangeable subassemblies interlock into a solid structure. If one side of the booth is damaged, it can be easily replaced. Alumilite finish is very hard and abrasion resistant; pencil marks and grease smudges can be easily re-

and grease sinuages can be called moved by washing. Full length backboard of heavy aluminum alloy plate with eight threaded inserts to accommodate coin collector. Available with aluminum directory rack and porcelain enameled steel shelf or aluminum continuous shelf without directory rack.

Equal leaf folding doors with in-tegral kick plates. Closing mecha-nism automatically returns the door



Booths in Tandem Assembly

to the partially closed position after use. Hardware is Alumilite finished aluminum and stainless steel.

Standard floor is concrete which must be furnished by customer. A heavy aluminum alloy floor plate with diamond thread surfaces and Alumilite finish is optional at extra cost.

Air circulation is obtained through stack-effect of louvers at bottom and concealed opening all around the roof.

Hamilton Temper-Tuf glass panels are used throughout. Temper-Tuf glass is 5 times stronger than ordinary glass and thus resists damage from vandalism. There are no sharp edges if broken; will not shatter. Red is standard color; blue and green are optional. Four glass telephone sign panels with white letters on colored background. Fluorescent lamps provide illumination through the four glass telephone signs and the one-piece light and ceiling assembly. Booths are also available in tandem assembly which eliminates the gap created

when two or more single booths are placed together. Overall dimensions of a single booth: width, 33½ inches; depth, 33½ inches; height, 86½ inches. Weight erected, 360 pounds.

### Unassembled Booths

Provided with 3-115-2 red panels less glass panels, telephone sign panel, and fluorescent lamps. See glass panels and accessories listed below.

MIIT. NO.	Description	Lach
AL1-55020B-KD	Outdoor Booth with Continuous Shelf	\$360.00
AL2-55020B-KD	Outdoor Booth with Directory Rack	365.00

### Standard Temper Tuf Glass Panels and Accessories

Please specify color of panels and telephone signs.

Cat. No.	Mfr. No.	Description	Each
L-9654	17	<sup>7</sup> / <sub>2</sub> x15 <sup>15</sup> / <sub>16</sub> x25 <sup>7</sup> / <sub>16</sub> -Inch Side Panels	\$1.94
L-9655	18	<sup>7</sup> / <sub>2</sub> x9 <sup>5</sup> / <sub>16</sub> x32 <sup>15</sup> / <sub>16</sub> -Inch Door Panels	1.50
L-9659	22	4% x22% Inch Telephone Front Panel (1 per Booth)	1.06
L-9658	32	57/6x257/6-Inch Telephone Side Panels (3 per Booth)	1.20
L-5197	FC16T10/CW/RS	40-Watt White Circline Fluorescent Lamps. (2 per Booth)	3.15
		Optional Accessories	
135	135	Apparatus Blank	\$1.79
140	140	Alumin'um Floor Plate	18.00
PRO-3	PRO-3	Protect-O-Lite (See Pg. 66 for Ordering Information)	

### Soundcraft-Acoustacolor Phone Booths

A welcomed addition to your paystation program. Available in a range of colors to blend with the decor of hotel lobbies, department stores, restaurants, specialty shops, office building lobbies, auditoriums, airport terminals and all places where the ability to hear and be heard on the telephone

A neat appearing unit, sturdily constructed; requires little maintenance. The most economical of its type . . . compare and see. Constructed of durable metal and fiber glass with hardwood inserts. Exterior is an embossed aluminum; inside is perforated aluminum. The top of the shelf is stainless steel. Between the layers is inclusible fibered as a substainly and the stainly statement of the shelf is stainless. steel. Between the layers is inch-thick fiberglass insulation, which supplements acoustical properties of perforated interior. Finish colors are hard-baked over special primer.

Mfr. No.	Color	Each	Mfr. No.	Color	Each	Mfr. No.	Color	Each
							100 C C C C C C C C C C C C C C C C C C	
61	Turquoise Green	\$66.50	63	Sand Beige	\$66.50	65	Sea Green	\$66.50
62	FMN Blue	66.50	64	Jet Black	66.50	66	Powder Blue	66.50
0	ther decorator color	s are ava	ailable	e at small additional	cost.			



# Churchill Indoor Booths

Here is one of the finest Indoor Booths made. It features better lighting with automatic door switch, new electric ventilator and all metal lining. Wood writing shelf included. A seat may be ordered separately. Booth does not have floor.

Available in Medium Oak Finish and Medium Mahogany Finish.

The overall dimensions are  $30\frac{1}{2}$  in. wide,  $30\frac{1}{2}$  in. deep and  $89\frac{3}{4}$  in. high.

Shipped knocked down, weight 400 lbs.

Mfr. N	o. Description	Price Each
100A	Medium Oak Finish, Complete, less Seat	\$310.00
100B	Medium Mahogany Finish, Complete, less Seat.	310.00
	Seat for Nos. 100A or 100B, Finished	
	Fan Unit and Motor	42.50

# TBM Service Entrance Masts

Simple installation takes only 30 minutes. Furnished complete with insulators, wire holders and en-

trance devices. Rust-O-Leum finish will not rust.

Cat. No.	Mfr. No.	Description	Wt. Lbs.	Price Each
L-5303	TBM-12	12-Foot Mast with 2 Conduits	45	\$44.90
L-5305	TBM-12-S	12-Foot Mast with Meter Socket and Breaker Box	75	71.95
L-5307	TBM-12-SL	12-Foot Mast with Meter Socket, Breaker Box, 2 Floodlights and Time Switch.	90	94.00
L-5304	TBM-14	14-Foot Mast with 2 Conduits	50	46.90
L-5306	TBM-14-S	14-Foot Mast with Meter Socket and Breaker Box	80	74.00
L-5308	TBM-14-SL	14-Foot Mast with Meter Socket, Breaker Box, 2 Floodlights and Time Switch.	95	97.00

# Ad-Pact Illuminated Signs



Plexiglas face on two sides, with aluminum case. Large white letters, blue background. Four 58-watt incandescent lamps.

		Wt.	Price	
Cat. No.	Description	Lbs.	Each	
L-6792 L-6793	Illuminated Sign, with Flashers Illuminated Sign, without Flashers	$\frac{25}{25}$	\$53.80 45.90	

### **Burgess-Manning Acousti Booths**



Rigid, all-steel construction with handsome, durable, gray wrinkle finish adds distinction to booth wherever it is installed. Telephone users enjoy a comparative "zone of quiet" regardless of the noise and confusion nearby. Thick walls of sound-absorbing material soak up both direct and reflected noises. Heavy-gauge perforated steel sheets protect this acoustic material.

The No. 601 is a similar type booth but of reinforced plywood construction with rich walnut stain exterior finish.

Outside dimensions of both models are 28 inches wide x 26 inches deep x 32 inches high. Shipped fully assembled.

Drian

Mfr. M	o. Description	Each
602	Wall Model—Gray Wrinkle Steel	\$90.00
601	Wall Model—Walnut Stain Wood	110.00

### Protect-O-Lite



This is an important telephone booth accessory. Automatically turns lights on at night and off at dawn.

Just plug Protect-O-Lite into wall socket . . . plug in the light cord . . . face the photo electric eye towards the outside natural light. At night a delayed action prevents car lights or flashlights from turning off the lights.

For 110-125 volts, A.C. Up to 600 watts—Rated at 6 amps. Furnished with 6 feet of cord with plug.

Size,	$3x2\frac{1}{2}x1$	inches.	Shipping	weight,	12 oz.

	PRICE EACH		
			50 &
Mfr. No.	1 to 19	20 to 49	Over
PRO-3	\$10.47	\$9.71	\$8.97

### Small Telephone Signs



A complete selection of small telephone signs are available for both indoor and outdoor use.

Complete information and prices will be furnished upon application.

## Autelco Paystations

### Self-Contained "80" and "LP90" Series

Both the "80" and "LP90" series of paystations include assemblies to meet every requirement of central-battery paystation service.

The "80" series paystations offers the talking circuit provided by the Automatic Electric Type 80 Monophone; the new "LP90" series has a talking circuit having high gain circuit comparable to the Western Electric 500 Telephone.

The "80" series paystations may be ordered in the following colors: Sand Beige, Dawn Grey, Sunlight Yellow, Turquoise, Jade Green, Garnet Red, Classic Ivory, Gardenia White, Camellia Pink and Forget-Me-Not Blue. Prices shown are for black paystations; for full color, add \$6.20; for two-tone color (with black handsets and dials), add \$4.00. Black supplied unless otherwise specified.

Paystations of either series are regularly equipped with complete telephone transmission equipment including handsets and dials as specified, but no ringers. If it is desired to permit incoming calls, these paystations can be used with ringer boxes.

Shipping weights, approximately 32 pounds.

### Local Prepay

These paystations combine advantages of pre-pay service on local calls and semi-postpay service on toll calls. Central office equipment is simpler and less costly than required for regular prepay paystations. They can be used with any automatic exchange which provides reverse battery for collecting initial deposit when called party answers and requires only 60-volt booster battery for refund.

Mfr. No.	Description	Each
89	Automatic Electric Circuit Components	\$146.00
89-55	Like Above, but for 10-Cent Local Service	163.50

### Prepay—Manual or Automatic

These paystations provide prepay service with automatic or manual central offices which have 110-volt facilities to operate coin-control. Coins are deposited before connection is made and can be refunded if call is not completed.

Mfr. No.	Description	Each
82	*Automatic Electric Circuit Components	\$134.05
82-55	Like Above, but for 10-Cent Service	151.55
LP92	*Western Electric Circuit	134.05
LP92-55	Like Above, but for 10-Cent Service	151.55
*Dial a	unplied upless menual is enceified. For menu	al some

\*Dial supplied unless manual is specified. For manual service, specify "without dial," and deduct \$7.80.

### Semi-Postpay (Reverse-Battery)

These paystations permit collection of charges for local paystation service without the aid of an operator. They can be used in any automatic exchange which provides for reversal of transmission battery when the called party answers. They do not provide for ready conversion to prepay operation.

Mfr. No.	Description	Price Each
86	Automatic Electric Circuit Components	\$143.95
86-10	Like Above, but for 10-Cent Service	157.95
LP96	Western Electric Circuit	143.95
LP96-10	Like Above, but for 10-Cent Service	157.95



Postpay Manual (Convertible to Prepay)

No control equipment required at central office. Used in manual exchanges where operator supervises coin deposits. Can be used in automatic exchanges only if free local service is provided. By adding a coin-control relay and hopper assembly, these paystations can be converted to prepay manual and then to prepay dial service if desired. Price

Mfr. No.	Description	Each
84	Automatic Electric Circuit Components	
LP94	Western Electric Circuit	110.15

### Postpay Manual (Convertible to Semi-Postpay)

Operation is the same as for Types 64 and 94 above except convertible to semi-postpay service instead of prepay.

prepay.		Price
Mfr. No.	Description	Each
88	Automatic Electric Circuit Components	\$114.75
LP98	Western Electric Circuit	114.75

### Type IIJ Paystation for Handset Telephones



This is a complete unit equipped with a coin-signal transmitter and a "universal" mounting plate. It can be used with either desk or walltype handset telephones—magneto or central battery. It does not require mechanical connection with the telephone; just connect the paystation signal transmitter into the telephone transmitter circuit, at the telephone or at the ringer box. Cash compartment has approximate capacity of \$10.00. Type 11 AJ has larger cash compartment with capacity of \$13.50.

The Type 11 paystation is for use with wall sets having hand receivers. Mounting plate extends behind telephone and conducts coin signals to transmitter. Cash compartment holds approximately \$10.00. Type 11A holds about \$13.50.

Mfr. No.	Dimensions, In.	Wt. Lbs.	Price Each
11J	4 <sup>1</sup> / <sub>2</sub> x3x 9	16	\$36.40
11AJ	4 <sup>1</sup> / <sub>2</sub> x3x11	16	37.50
11	$4\frac{1}{2}x3x$ 9	13	29.90
11A	$4\frac{1}{2}x3x11$	13	31.00

# Type 23J Handset Paystations



Has cradle hook and wiring for connecting handset (not included unless specified). Can be used with any standard ringer box containing induction coil, condensers, etc. Paystation has coin-signal transmitter and "universal" mounting plate for mounting on wall or shelf. Cash compartment has capacity of approximately \$20.00. When ordering, please specify type of handset and ringer box which will be used.

Mfr. No.	Dimensions, In.	Wt. Lbs.	Price Each
23J	6x41/2x101/2	18	\$51.30
68		Prices s	nown are subject t

### Anti-Stuffing Coin Returns



With this Anti-Stuffing Coin Return, your customers get their coins—and you avoid complaints. It makes the blocking of coin return chutes impossible. When the coin return is closed, nothing can be inserted. When opened to remove refunded coins, access to chute is blocked.

The anti-stuffing device is recommended for prepay and local prepay service because all coins are refunded if the called party does not answer. It is not essential for semi-post pay service because no coin refund is made. This anti-stuffing device is available as an accessory at \$2.00 per unit when ordering an 80 or LP90 paystation.

# How to Order

- Specify type of service and Series (80 or LP90) that is desired. (See table below).
- Specify type of extended dial number plate desired; otherwise blank dial number plate and a metropolitan extended dial number plate are furnished.
- Specify one of the following types of dials when ordering LP90 Paystation:

A.E. Co. Dial Kellogg Dial Stromberg Carlson Dial

 Specify one of the following handsets when ordering LP90 Paystation:

> Leich Electric Co. Handset Stromberg Carlson 26C Handset North Electric Co. Handset Kellogg Handset Stromberg Carlson 27C Handset

- 5. Specify self-locking coin receptacle, if open type is not desired.
- 6. Specify anti-stuffing coin return if desired.

Coin signal transmitter, locks and regular card holder, etc. will be furnished where required and need not be specified.

Service	Operation	The "80" Series	The "LP90" Series
Prepay	{ Automatic Manual	$\frac{82}{82}$	LP92 LP92
Prepay-Ten Cents	Automatic	82 - 55	LP92-55
Postpay	Manual	84	LP94
Semi-Postpay (Reverse-Battery)	Automatic	86	LP96
Semi-Postpay-Ten Cents	Automatic	86 - 10	LP96-10
Postpay Convertible to Semi-Postpay (Reverse-Battery)	brace Manual	88	LP98

# **Paystation Accessories**

### Coin Receptacles

Non-locking, for collecting coins in standard Autelco paystations. Approximately \$30.00 capacity. Furnished as standard unless other type receptacle is specified.

	the type reception in the	
Cat. No.	Mfr. No.	Price Each
L-9198	2A	\$1.05

# Self-Locking Coin Receptacles

To save the collector's time, and his handling of money, "self-locking" receptacles can be supplied. They are equipped with a shutter over the coin opening, which admits coins as the receptacle is inserted, but closes and locks as the receptacle is withdrawn. The collector neither sees nor handles any money—as the receptacle is opened at the office, by breaking a lead seal. Receptacle, cover, and rail included. Coin capacity, approximately \$30.00. When ordering extra self-locking receptacles, please specify "without rails."

Toering reet practice,	Incare obcours	Wittentytet i ternyt
Cat. No.	Mfr. No.	Price Each
L-9174	P6001B	\$4.50

# Receptacle Carrying Cases

This handy collector's case holds 9 self-locking coin receptacles. Sturdy fibre material and equipped with a hasp so it may be sealed for shipment. Supplied with "snap-on" handle, if requested.

Cat. No.	Mfr. No.	Price Each
L-5651	P51513	\$16.25

### **Corner Brackets**

Bracket for mounting all paystations (except attachment and compact types) in corner of telephone booth or other confined space. Cast iron, finished in black japan. Provision is made for line wires. Shipping weight, 18 lbs.

Cat. No.	Mfr. No.	Price Each
L-9313	153A	\$6.25

### Shelf Brackets

For mounting all paystations (except attachment and compact types) on a horizontal surface such as a shelf or counter. Attractively designed and finished in black japan to match the paystation. An opening is provided for line wires. Shipping weight, 15 lbs.

Cat. No.	Mfr. No.	Frice Each
L-9314	139A	\$6.80

### Wood Backboards

For mounting paystatio	n and ringer box.	
Cat. No.	Mfr. No.	Price Each
L-5650	P51351	\$4.80

### Lead Seals

Package of 100.	For self-locking coin	receptacles.
Cat. No.	Mfr. No.	Price per 1000
L-5648	P50197	\$6.00

### Sealing Tools

For self-locking coin receptacles where lead seals are used. Can be supplied engraved with company designation when specified.

Cat. No.	Mfr. No.	Frice Each
L-5649	P50649	\$7.50

# **Over-Sized Card Holders**

Over-sized card holder for supplementary information and instructions for the subscriber. Furnished with mounting material.

Cat. No.	Mfr. No.	Frice Each
L-9312	1-C	\$1.50





### For the Coin Collector Telephone

Telephone information provided at a glance on  $4\frac{1}{4}x6\frac{1}{4}$ -inch cards.

Mounts in existing holes on top of phone box with non-breakable shield.

Black enamel finish on metal.

Cat. No.	Mfr. No.	Description	Price Each
L-9799	5000-H1	Card Holder	\$2.50

# Popper Coin Gage Guards For the Coin Collector

Telephone

Prevents insertion of coin before following special instructions. Mounts on top of phone box in existing holes. Plastic "Read" sign hinges on black enamel finish metal.

Cat. No. Mfr. No. No.

L-9794 5000-G1 L-1

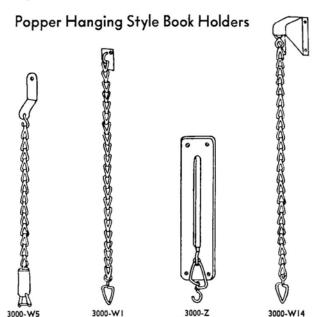
L-9792 5000-G1 L-2

5000

GI-LI

Style

holes. hinges netal. Price Each \$1.45 5000 GI-L2



Chain made of brass. Swivels avoid chain entanglement. Mounting screws included. Bronze-style plated finish protected with clear lacquer.

Slide Type

			11106
Cat. No.	Mfr. No.	Description	Each
L-9795	3000-W5	With Rubber Guard Swivel & Clevis	
		for Light Books with Punched Hole	\$1.45
L-9796	3000-W1	With Swivel for Special Mounting	
		Binders, Etc.	. 80
L-9797	3000-Z	Slide Type	.80
L-9798	3000-W14	With Swivel for Special Mounting	
		Binders, Etc. and Formed Bracket	
		with Built-In Shock Absorber	1.61

Prices shown are subject to change without notice.

### 69



# ELECTRONIC SECRETARY® MODEL DCR-1

... Automatic Telephone Answering and Recording Unit

- EASY TO INSTALL
- SIMPLE TO OPERATE
- LOW MAINTENANCE
- COMPACT
- ATTRACTIVELY DESIGNED

**The Model DCR-1** is used in conjunction with regular business or home telephones. In your absence, you can have the convenience of a professional private secretary . . . automatically.

venience of a professional private secretary . . . automatically. When necessary to leave your telephone unattended, the Electronic Secretary telephone answering and recording unit automatically answers your phone by means of a record player. A recorded voice on a record disk relays a message and asks the caller to leave a message. The incoming message is recorded on wire. Upon your return, all messages can be played back by flicking a single switch. As many as 240 fifteen-second messages can be recorded. No interference with normal telephone operations. The Model DCR-1 incorporates all of the features desired for convenience, dependability and ease of operation.

Headphone connection . . . for privacy when playing back recorded messages.

Automatic "erase" in re-wind . . . a switch will erase all recorded messages from the wire spool at your option.

Automatic "stop" switch . . . guards recording wire from traveling off spools in both forward and rewind settings.

Specifications: A.C. voltage: 117. Weight: 55 pounds. Size: 13x17x9 inches.

Finish: Rhinohide gray.

Model DCR-1.....each \$415.00

**Tape Adapter** 



The record player on Model DCR-1 Electronic Secretary automatic telephone answering and recording unit may be changed to a tape adapter. It is then possible to record your own answering messages and to change them whenever desirable. Tape Adapter

TA-2E.....each \$190.00

70

Foot Control



The foot control adapter used in conjunction with the automatic telephone answering and recording unit was designed to facilitate transcribing the recorded messages from the wire recorder.

The foot control device enables the transcriber to "stop," "start," and "re-wind" the wire recorder with the foot, leaving the hands free for typing.

Foot Control......each \$31.63

Prices shown are subject to change without notice.

Electronic Secretary<sup>®</sup> Model DCR-1-CB

Automatic Telephone Answering and Recording Unit with Remote Callback



The Remote Callback enables the subscriber to receive messages recorded on his answering unit from any distant point by telephone. By calling number being answered by the DCR-1-CB, a signal from a small tone oscillator starts the unit in operation for playback to you of all recordings left on the unit. Model **DCR-1-CB**.....each **\$630.00** 

Tone Oscillator (15-710).....each 22.50



#### Electronic Secretary® Model T-R

#### **Automatic Telephone Answering** Unit

Designed to automatically answer your telephone and deliver your recorded message to the caller by means of a standard 45-rpm. record.

Especially suited for business intercepts and vacations where your recorded message to callers does not change frequently.

This is an answering only de-vice. There is no provision for recording the incoming message. Model T-R,.....each \$175.00

#### Electronic Secretary® Model TT-2

#### Automatic Telephone Answering Unit

Designed to automatically answer your telephone with a recorded message that can be changed as frequently as desired.

Offers you the mechanical facilities to record various types of messages. A provided microphone permits you to record your message on a small tape cartridge. A new message can be recorded as often as you wish as old messages are automatically erased.

Has no provision for taking incoming messages. Model TT-2.... each \$275.00

#### Monitor Recorder Model MR-1



The MR-1 is a specialized type of tape recorder designed primarily for the telephone industry to be used in any application where the monitoring of telephone calls is desired.

The unit is provided with:

A supervisory and ringing circuit which will automatically start the tape recorder and keep it running whenever the local telephone line is loaded.

A beep tone which will transmit to the telephone line every 15 seconds.

A ceramic microphone for making manual recordings.

Monitor Recorder MR-1.....each \$260.00



Special adapter for the Electronic Secretary automatic telephone answering and recording unit where conditions of extreme temperatures 

# ELECTRONIC **SENTRY®**

Automatic Warning Device



#### Your Round-The-Clock Watchman!

Model W-30 Electronic Sentry automatic warning unit notifies by telephone a responsible person whenever a hazardous condition arises such as fire, loss of pressure, water levels, tem-perature, theft, or malfunctioning of machinery

or processes. The W-30 is connected to the telephone line and a primary detecting device is connected to the W-30. The detector may be a thermostat. pressure control, water level indicator, photocell or any control capable of closing a switching circuit. Detecting device not furnished by manufacturer.

When the detection device activates the Electronic Sentry warning device, a predetermined telephone number is dialed and the warning message is cut into a regular 6" phonograph record. At the end of the first call the W-30 disconnects itself from the telephone line, but it will dial the number again and again until the unit is disabled or the reported condition is corrected. or the reported condition is corrected.

NOTE: To avoid tying up a line by repeated calls, the W-30 is provided with a stepper timing relay which will place the warning call at time intervals determined by the subscriber.

Specifications: A.C. voltage: 110. Weight: 18 pounds. Size: 8x8¼x11¼ inches. Finish: Rhinohide gray.

Model w-30......each \$250.00

# ELECTRONIC SECRETARY® MODEL BPR-1

# Low-Cost Telephone Answering and Recording Unit

IDEAL FOR HOMES . . . SMALL BUSINESS




**The Model BPR-1** automatic telephone answering and recording unit is a low cost, dependable unit designed specifically for home or small business use.

Both the outgoing and the incoming messages are recorded on tape making it possible for the subscriber to change his message at any time.

As many as 12 thirteen-second incoming calls may be recorded.

Features simple operation, low maintenance, dependability, and most of all, convenience.





Intercept Recorder

Model INT-2A

A rack-mounted, completely transistorized magnetic recorder which can be adapted to a variety of intercept applications.

A microphone is provided so that the message on the twelvesecond tape loop may be changed whenever desired.

In its basic form, power available at the output of the unit will be ample for 5 trunks. This can be modified so that more lines can be handled if necessary.

Model INT-2A ..... each \$250.00



An electronic device for training students or subscribers in the proper use of the telephone. Useful for demonstrations when converting to dial.

Provides a means for communicating between two dial telephones for individually ringing either phone, and for introducing dial tone and busy tone into telephones. A loudspeaker permits others to hear conversations.

Also demonstrates special purpose telephones and Electronic Secretary answering equipment.

Teletrainer....each \$185.00 Carrying Case..each 12.00 Other features:


 $\ensuremath{\operatorname{\textbf{Beep}}}$  tone . . . to indicate start and end of incoming recording time.

Electric channel selector . . . for playback. Automatically disabled . . . after 12th call. Specifications: Voltage: 110. Weight: 28 pounds. Size: 11x14x6 inches. Finish: Rhinohide gray. Model BPR-1

Model BPR-1.....each \$220.00

### Voice Control Attachment VC-4

Test Tone and Continuity Tester



The VC-4, attached to the standard DCR-1, allows the answering and recording machine to accept calls up to one full hour or any shorter time depending on the type of information being called in. Thus, the machine is available for long order lists or lengthy reports. Voice Control Adapter

VC-4.....each \$51.25



Rugged line checker for tone and d.c. continuity tests, tracing dead drops, blocks, and for key system wiring. Features slip-out type allmetal container for durability, printed circuitry for low maintenance and alligator clips for best conductivity.

Shipped complete with 4½volt "A" battery. Test Tone and Continuity Tester 15-731......each \$15.00

Canvas Bag (43-2944)....each 3.00

"ELECTRONIC SECRETARY" and "ELECTRONIC SENTRY" are registered trademarks of Electronic Secretary Industries, Inc.

# MISCELLANEOUS

# No. TK-18 Neuses Tool Kits for Adjusting Relays

A set of tools exactly suited for any job of adjusting, checking, trouble shooting, etc. for all types of relays. Every type of tool required to perform a fast, efficient job is included in this kit.

Furnished with a vinyl plastic case with pockets to hold tools.

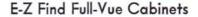
#### Contents

long.

- **Z** Type Wrench with oblique slots .120 in. wide x .047 in. deep.
- **2 Type Wrench** with oblique slots
  .008 in. wide x .047 in. deep. **2 Type Wrench** with 3 oblique
- I ype wrench with 3 oblique slots.1094 in. wide x.047 in. deep.
   Reverse Curve Type Wrench with .064-in. slots stepped down to .032-in. each end.
   Spring Adjuster, offset with .018-in. lengthwise slots.
- Spring Adjuster, offset with .032-
- in. lengthwise slots.
- Screwdriver, precision, No. 1 for Phillips head screws.
- Screwdriver, 3 in. long, precision, screw holding type for slotted screws.
- Adjuster Tool .040 and .028-in. slots crosswise.
  - slots crosswise. Inspection Mirror, magnifying. Box Wrench, 2% in. long, offset, ¼ and %:in. hex. openings. Open End Wrench, 3 in. long, ¼-in. opening at 15° end, ½:in. opening at 60° end. Contact Burnisher with 6 non-re-sidual blades pocket type

Two Offset Screwdrivers for mounted relay screws and general use. Flat Nose Precision Pliers, 3 in.

- sidual blades, pocket type. Spring Tension Gauge 50-0-50 gram
- range in 5-gram steps. Thickness Gauge Set, 13 leaves on ring, 3 in. long, offset.





All metal parts are covered with 1/2-in. Marvinol Plastic. Also features Follow-Flex backrest, improved spindle and bearing, larger glides and oval footring with extra-heavy coating of Marvinol. Choice of cane or aircell seat. Aircell seat is covered with tan Saran fabric.

#### With Cane Seats

Cat. No.	Mfr. No.	Seat Ht. Adj. In.	Price Each
L-3521	GT-40	18 to 22	\$59.40
L-3525	GT-80	20 to 24	57.11
L-3529	GT-100	24 to 28	57.97
L-3531	GT-120	28 to 32	59.26
	With Ai	rcell Seat	
L-3519	GT-30	18 to 24	\$51.18
L-3523	GT-70	20 to 24	48.89
L-3527	GT-90	24 to 28	49.74
L-3657	GT-110	28 to 32	51.03







No. 16V



Welded steel cabinet with clear plastic drawers. Features 4-in-1 drawer which is equivalent to 4 drawers each  $1\frac{7}{16}$  in. high x  $2\frac{7}{8}$  in. wide x  $5\frac{7}{8}$  in. deep. Each drawer may be divided into 2 or 3 lengthwise or crosswise compartments by inserting metal dividers which lock firmly in tapered grooves. Safety catch keeps drawers from spilling when pulled all the way out, yet drawer can be removed completely if desired.

Cabinet stands, stacks or hangs on wall.

Mfr. No	No. of Drawers C	No. of Compartments	Ht. In.	Width In.	Depth In.	Ship. Wt., Lbs.	Price Each
12V	12	36	6	$12\frac{1}{2}$	6	6	\$3.10
16V	16	48	71/2	$12\frac{1}{2}$	6	7	3.75
32V	32	96	14	$12\frac{1}{2}$	6	11	6.85

NOTE: Also available in 20, 24, 36, 48, 56, 72 and 112-drawer models.

Prices shown are subject to change without notice.

#### TCI Library- http://www.telephonecollectors.info/

#### Permacel

Permacel #27. A tan flatback electrical thermosetting tape made from an impregnated 4 mil rope paper with thermosetting pressure-sensitive adhesive.

Permacel #21. A glass cloth backed electric thermosetting tape for applications requiring great mechanical strength and heat resistance.

**Permacel #11.** An aluminum foil shielding tape with a high strength adhesive. Designed for interference shielding and protective covering on cable splices.

Cat. No.	Mfr. No.	Width In.	Length	Price per Roll
27	27	3/8	20 Yds.	\$.56
27	27	1/2	20 Yds.	.56
21	21	3/4	10 Yds.	1.45
21	21	1	36 Yds.	4.20
11	11	2	20 Ft.	1.08
11	11	4	20 Ft.	2.15

### **Dutch Brand Friction Tape**



Dutch brand tape is made from long warp cotton sheeting that resists raveling and is wound by a special process that eliminates the tight spots which usually cause raveling. You can depend on it for straight tearing. It provides superior insulation, lasts longer, sticks tighter. Each roll contains fully 68 feet of tape.

		Width		Price
Cat. No.	Mfr. No.	In.	Description	per Roll
L-7431	8	3/4	1/2-Lb. Roll	\$.42
L-7434	16	2	1-Lb. Roll	.84

### Dutch Brand Rubber Tape

A long-lived rubber tape of excellent insulating qualities. Contains a large percentage of new live rubber. Will not corrode copper wire.

		Width		Price
Cat. No.	Mfr. No.	In.	Description	per Roll
L-7433	9	3/4	1/2-Lb. Roll	\$.44
L-7435	18	2	1-Lb. Roll	.88

# Scotch Electrical Tape With Plastic Backing



Has a stretchy, rubber-like Vinyl Plastic backing that enables it to do the work of the rubber and friction tape combination.

Cat. No.	Mfr. No.	Width In.	Thick. Mils.	Feet per Roll	Wt. Lbs.	Price per Roll
L-7432 L-7543	$\frac{33}{22}$	$1^{\frac{3}{4}}$	.007 .010	66 36	$\frac{1}{4}$ $\frac{1}{4}$	\$1.50 1.50

## Scotch Electrical Tape

A paper tape used for repairing paper insulated cable. Natural tan color.

perse o cross		Width	Yards	Wt.	Price		
Cat. No.	Mfr. No.	In.	per Roll	Lbs.	per Roll	Cat. No.	
L-7415	3	1/2	20	1/4	\$.56	L-5524	

# Scotch Cold Weather Tape

Designed for extended temperature range handling. Retains excellent handling characteristics (i.e., easy unwind, good elongation, excellent pliability, and that important factor electricians call "feel") in all normal environmental conditions. 8½-mil caliper supersedes previous 7 and 10 mil cold weather tapes. Resistance to oil, moisture and abrasion. Black.

			Feet		Price
		Width	per	Wt.	per
Cat. No.	Mfg. No.	In.	Roll	Lbs.	Roll
L-7413	88	3/4	66	1/4	\$1.75

### Elco Steel Slotted Wood Screws



All types of steel wood screws normally used by telephone companies are carried in our warehouse stock. Round and flat head screws with either blue or galvanized finish, in sizes ranging from  $\#6x^3/8"$  to  $\#18x^3/2"$  are available. Regularly threaded ap-proximately two-thirds of length. Packed in 1 gross cartons. Prices on Application

# **Blake Insulated Staples**



Double fiber insulation protects wire from contact with metal of grounding. Nos. 1, 5 and 7 are for use with hard wood; Nos. 3 and 6 are for general use. Nos. 1 and 3 are for twisted pair and single wire; Nos. 5, 6, and 7 are for heavier wires. Packed 100 to the container. The container the container the container. the container-10 containers to carton. The illustrations are actual size.

Cat. No.	Mfr. No.	Size, In.	Wt., Lbs.	per 1000
L-7152	S-1	3/16X1/2	11/2	\$2.20
L-7150	S-3	3/16X3/4	$2\frac{1}{4}$	2.20
L-7154	S-5	1/4 x5/8	$2\frac{1}{4}$	2.20
L-7156	S-6	1/4 X3/4	$2\frac{1}{2}$	2.30
L-7158	S-7	1/4 x 7/8	3	2.30

#### Milonite or Perfection Nails

For installing twisted-pair interior wire. Insulated head, waterproof, dielectric finish on shank. Packed 100 per box, 10 boxes per carton. 13/4 lbs. per carton.

Cat. No.	Size	Color	per 1000
L-5454	1/2	Green	\$3.00
L-5458	1/2	Brown	3.00
L-5459	1/2	Ivory	3.00
L-5462	5/8	Brown	3.00
L-5468	5/8	Green	3.00
L-5470	5/8	Ivory	3.00
L-5474	3/4	Brown	3.00
L-5478	3/4	Green	3.00
L-5479	7/8	Brown	3.00
L-5480	7/8	Ivory	3.00

# **Ground Wire Staples**

Special galvanized staples with single shank and flat head designed for attaching ground wires.

No.	Width In.	Yards per Roll	Wt. Lbs.	Price per Roll	Cat. No.	Size	Std. Pkg.	Wt., Lbs. per 1000	Price per Lb.	
	1/2	20	1/4	\$.56	L-5524	5⁄8″x#14	1 Lb.	$2\frac{1}{2}$	\$.80	

74

# **Big Beam Portable Lamps**

#### With Sealed Beam Bulb and Flashing Red Signal Beacon



The handiest portable hand lamp you've ever seen. Brilliant, smooth patterned light for all night work and emergencies. Plus, a separate switch operated flashing, red signal beacon for safety on the highway. Bulb is sealed beam so it's never dimmed by dirt, moisture. Attractively chrome-plated, with rustproof, 20 gauge steel case. Two

separate switches-one for headlight, one for 2-position flashing beacon. Uses standard. 6-volt lantern battery. At this price it will pay you to equip every truck and service car with one.

Cat. No.	Mfr. No.	Description			
L-5259	164	Big Beam Beacon Lamp (less Battery)	\$8.40		

Other models of Big Beam Lamps are also available. These include the new transistor-type heavy duty barricade flash with two-directional head, tamper-proof concealed switch, in amber or red. Model 410T has 4-in. head, 417T has 7-in. head. Price on application.



# **Eveready Lantern Batteries**

This six-volt battery will fit in Big Beam Lamp, emergency truck signals and other electric lanterns. Small, compact and powerful to give you long service.

			Price
Cat. No.	Mfr. No.	Description	Each
L-2382	509	Six-Volt Lantern Battery	\$.79

## **Batteries**



If you have dated your batteries for a period of years, you know that the finest telephone batteries you can buy are the most economical in the long run. The two batteries pictured here—Columbia Gray Label and Ray-O-Vac—have been the standards of the in-



dustry for many years. We guarantee them to be the finest telephone batteries available, and we know that your own comparative tests will back up this claim.

A minimum quantity of 48 or 50 should always be ordered since freight is prepaid on this quantity or over. Batteries are always furnished with spring terminals unless screw terminals are specifically ordered.

Cat. No.	Mfr. No.	Description	Price Each
L-2373 L-2374	6-CGL 6-Ray	48 Gray Label Batteries (4 Cartons) 50 Ray-O-Vac Batteries (2 Cartons).	\$40.32 42.00
	Ter	ms: 2% 10 Days, Net 30 Days.	

# **Eveready Industrial Flashlights**

2-Cell-Prefocused



General purpose type made with sturdy brass inner flashlight and an outer casing of rubber and che nigum. Specially insulated to resist water, oil, grease, gaso-

line, alcohol and acid. Equipped with ring hanger for carrying and hanging. D.1...

Cat. No.	Mfr. No.	Description	Each
L-4228	1251-A	Uses Two No. 950 Batteries and	
		No. PR-6 Lamp	\$1.67



# **Flashlight Batteries**

Leak-proof flashlight batteries designed for general industrial use. Standard size, known for long life. They will give dependable service under all average conditions.

Price

			Wt.	per
Cat. No.	Mfr. No.	Size, In.	Lbs.	100
L-2389	2LP	22764x12164	1/4	\$13.00

### Flexiduct

Flexiduct is a superior floor duct made of rubber in two sizes. It is quickly and easily applied in any desired length, simply by cementing to the floor-thus eliminating noisy and expensive installations. Wiring in Flexiduct is completely protected from all usual hazards; brooms, sweepers and mops can be used with safety, and typewriters and other equipment on casters can be rolled over it without damage.

Smaller Size No. 1 is 234 inches at the base—only 7/16 inches high. Wire chase is  $\frac{1}{2}$  inch by  $\frac{1}{4}$  inch and will accommodate from two to eight conductors. Larger Size No. 2 will carry inside wire cable as well as switchboard cable up to a maximum of 1/2 inch. "L" and "T" fittings and risers are also made of rubber and are designed for easy installation with either size duct. When used with Size No. 2, cut lip from fitting and butt squarely to end of duct.

			PRICE		
		UnitPER FT		FT.	
		Wt.	Under	Over	
Cat. No.	Description	Lbs.	100 Ft.	100 Ft.	
L-4084	No. 1, 10 Ft. Length	4	\$.37	\$.35	
L-4085	No. 2, 5 Ft. Length	4	.58	.55	

#### Accessories

Cat. No.	Description	Wt. Oz.	Price Each
L-4081 L-4082 L-4079	"L" Fitting. "T" Fitting. Riser.	$\begin{array}{c} 4\\ 4\\ 4\end{array}$	\$.55 .55 .55
L-4083	Cement, 5 Oz. Tube for Approx. 30 Ft. of Size No. 1 Duct, or 18 Ft. of Size No. 2 Duct.	6	. 55

Prices shown are subject to change without notice.

(

#### C-O-Two Fire Extinguishers



These extinguishers are especially valuable in telephone exchanges because they snuff out fire at the squeeze of the handle without leaving any harmful residue on telephone equipment.

C-O-Two is a dry inert gas stored in the cylinder under pressure. When released it expands to about 450 times its volume, chokes up the fire-feeding oxygen in the air and instantly puts out the fire. It disappears without leaving any odor, stain, or damage. It will not freeze. Each cylinder is equipped with a squeeze grip, automatic shut-off valve, discharge hose and horn, and a wall hook for mounting.

Larger wheeled portables up to 100 lb. capacity shipped from factory on order.

a	Cap.	Wt.	Price
Cat. No.	Lbs.	Lbs.	Each
L-4153	5	$16\frac{1}{2}$	\$40.70
L-4154	10	34	64.65
L-4155	15	42	72.90

### Standard Pyrene Fire Extinguishers



Effective fire extinguishers for telephone offices. The liquid is non-conductive and will not injure equipment. Easy to operate-women can handle them easily. Double-acting pump with patented rotating pick-up, discharges a steady continuous stream 20 to 30 feet. Smothers all classes of fire in incipient stages. Approved by Underwriters' Laboratories. For fighting fires in oils, paints, gasoline, shellac or any other highly inflammable substance.

Furnished with wall bracket. Ordinarily supplied in polished brass finish.

Cat. No.	Mfr. No.	Capacity Quarts	Wt. Lbs.	Price Each
L-4156	C-21	1	7	\$13.70
L-4141	C-31T	11/2	101/2	16.65
L-4140	C-21T	1	714	14.45
L-4158	C-31	11/2	$10\frac{3}{4}$	16.65

NOTE: Letter T after Mfr. No. means for truck mounting.

## Pyrene Fire Extinguisher Liquid



The refill or charge for "Pyrene" extinguishers. Anti-freezing and non-corroding. Safe on electrical fires and will not injure telephone equipment. Furnished as follows:

			Wt.	Price
Cat. No.	Mfr. No.	Quantity	Lbs.	Each
L-5270	CR-2	1 Quart	31/4	\$1.56
L-5274	CR-4	1 Gallon	$14\frac{1}{2}$	5.09

### MSco First Aid Kits

No plant or truck should be with out them. First Aid Kits can be made up to fit individual requirements. More than 100 different types of medications, dressings and other first aid essentials are available in standardized unit cartons containing one or more individual treatments.

Cellophane wrapped units are all  $2\frac{1}{8}$  inches wide and 4 inches long. The majority of the units are  $\frac{5}{8}$  inch thick. Some units requiring larger quantities of medication, dressings, etc. are double or triple in thickness. Kit is constructed of 20-gauge steel with round safety corners; completely dustproof, weatherproof and moisture proof.

#### Assortments Consist of:

	nit o.			Description		-QUAN No. 500SA	No.
100/		1 Inch W	the state of Adha		ges (16 per Unit)	9	9
	AW	Ton A Da	Autor (Page Trace	sive Danua	ges (10 per Unit)	(i+) 1	ĩ
101/		Tan-A-Du	Irn (Durn 1 rea	ciment) (or	x 1/8-Oz. Tubes per Un	10) 1	1
		Poison Iv	y I reatment (	6 per Unit)			1
104/	A	Ammonia	Inhalants (10	per Unit).		1	1
105/	A	Iodine Sw	abs (10 per Un	nt)		1	1
106/	A	Eye Dres	sing Packet (3	per Unit).	<u> </u>		1
107/	A	4-Inch by	6 Yards Gauze	e Bandage	(1 per Unit)		1
108/	A	2-Inch Ba	ndage Compre	ss (4 per U	nit)	2	<b>2</b>
109/	A	4-Inch Ba	ndage Compre	ss (1 per ur	nit)	1	2
110		Ammonia	. Aromatic Sp	irits, 2cc A	Ampoules with Drink	ing	
A REAL PROPERTY AND A REAL		Cups (4	per Unit)	กระหว่าได้ประชาวารร			1
115/	Δ	40-Inch T	riangular Bane	lage (1 ner	Unit)	and a satur	1
111	AA	Army To	urniquet and F	orcen		1	1
All and a second s		miny 10	anniquee and r		Overall	Price	
		CL NT	3.66 . 35	No. of			
		Cat. No.	Mfr. No.	Units		Each	
		L-5040	500SA	10		\$8.42	
No. 550SA, 16-Unit Kit		L-5039	550SA	16	$9\frac{1}{16}x7  x2\frac{1}{2}$	12.05	

n r

Prices shown are subject to change without notice.

# TCI Library- http://www.telephonecollectors.info/

#### Scotchlite Signs



Effective as bumper stickers. Aid employee and community relations. 3" diameter.



This warning sign can be seen at 1,000 feet.



THE BEST KNOWN Gafety-DEVICE IS A Careful MAN

Good safety reminder to employees. Acts as delineator when used in dark areas inside plants.

These Scotchlite signs give years of service. Colors are fast. They work 24 hours a day. They're 250 times brighter than gloss white paint.

Can be applied to any smooth, non-porous surface.

Write for additional information and prices.

#### **Road Safety Signs**

Sign is plainly visible from afar, commands attention of oncoming motorists. All-steel sign, hot-dip galvanized frame with two flag sockets. Well braced, folds compactly, is easily set up or moved. Sways with the wind to prevent tipping. Sign itself is double-faced with big 5-inch letters. Mounted on frame, it stands 30 in. high.

	Size		Wt.,	Price
Cat. No.	In.	Sign Title	Lbs.	Each
L-6916		"Men Working"		\$14.70
L-7006	20x24	"Men and Equipment Working"	23	17.85

### Danger Flags



No. L-4227. Made of 3-oz. muslin, 12x14 inches. Staff is  $\frac{7}{8}$ x18 inches with tapered end.

No. L-4210. Similar to No. L-4227, but with 30-inch staff for use with No. L-4207 flag base. (Base is bowl-shaped and made of cast iron.) Shape of base makes flag difficult to knock over, and will roll back flag to upright position if tipped.

No. L-4232. A.T.&T. nylon Saflag that always stands erect. Bright red color can be easily seen from a distance. Size, 16inch square.

	mon by an er	
		Price
Cat. No.	Description	Each
L-4227	Muslin Flag with 18-Inch Staff	\$.42
L-4210	Muslin Flag with 30-Inch Staff	.45
L-4232	Nylon Flag with 27-Inch Staff	1.25
L-4207	Flag Base for Use with No. L-4210 Flag	1.09

#### Lacing Twine or Lockstitch

Furnished in 1-pound balls, 6 to standard package.

Cat. No.	No. Plies	Price per Lb.	Cat. No.	No. Plies	Price per Lb.
L-7632	6	\$2.80	L-7638	11	\$2.80
L-7634	8	2.80	L-7640	12	2.80
L-7636	9	2.80		••	

# Telephone Jacks and Plugs

Jacks and plugs for use in portable telephone installations. All items are 4 conductor. Flush type furnished with brackets and plates.



Drigo

Type	Color	Each
Jack, Surface Type	Ivory	\$.92
Jack, Surface Type	Brown	.92
Jack, Flush Type	Ivory	1.70
Jack, Flush Type	Brown	1.70
Plug	Ivory	1.00
Plug	Brown	1.00
	Jack, Surface Type Jack, Surface Type Jack, Flush Type Jack, Flush Type Plug	Jack, Surface Type Ivory Jack, Surface Type Brown Jack, Flush Type Ivory Jack, Flush Type Brown Plug Ivory

#### Murdock Interlocking Connecting Blocks

Partitions between each pair of connections prevent shorts.

Base and cover are molded bakelite. Mount with No. 8x<sup>3</sup>/<sub>4</sub> in. F.H. wood screw.

The M-53 has screw in center of block.

Cat. No.	Mfr. No.	Color	Each
L-2598	41 (2-Point)	Black	\$.21
L-2585	42 (3-Point)	Black	.27
L-2586	43 (4-Point)	Black	.33
L-2866	M-53 (3-Point)	Black	.40
L-2764	M-53 (3-Point)	Ivory	.40
L-2765	M-53 (3-Point)	Brown	.40

#### Diamond Wing-Ding Wall Anchors

An ideal wall anchor for securing telephone equipment to all types of hollow walls. Also handy for hanging mirrors, fans and other electrical fixtures.

Cat. No.	Mfr. No.	Description	per 100
L-2156	7922	Dry Wall Fastener	\$5.33
L-2169	7923	Plaster Wall Fastener	8.00

#### Diamond Wing-Ding Guns For Installation of Wing-Ding Wall Anchors



When Wing-Ding gun is used, Wing-Ding anchors can be furnished less screws or with screws of varying length, and with special heads, unassembled; prices on application.

Complete unit consists of Wing-Ding Gun; one No. 4SS arbor; two No. 4SL arbors; one No. 5SL arbor; and one Allen wrench.

Arbors are hardened tool steel. All points of wear are casehardened. Galvanized finish.

Cat. No.	Mfr. N	0.	Description			Each	
7925	7925	Complete	Unit in Metaledge	Box.	 7/8	\$5.00	

#### Edwards Bells and Buzzers

Fully adjustable, completely covered with chromium plated covers. Equipped with phosphor bronze springs, silver contacts: arranged for surface or concealed wiring with insulated and concealed binding posts.

Buzzer is  $1\frac{3}{4}x2\frac{3}{4}$  inches. Bell is larger. For standard 6-8 volt, 60 cycle A.C. or 3-6 volt D.C. circuits. Std. pkg., 12.

o o rore prov on ourouros.		bran prig., 12				
Cat. No.	Mfr. No.	Tune	Wt. Oz.	Price Each		
L-2402	720	Type Bell	8	\$.95		
L-3228	725	Buzzer	3	.81		

### Jefferson Bell Ringing Transformers



For use with bells and buzzers.

Transformer reduces 110 A.C. voltage to 6-10 volts.

			Wt.	Price
Cat. No.	Mfr. No.	Size, In.	Lbs.	Each
L-7566	230 - 201	21/2x17/8x2	3/4	\$2.00

#### Edwards Push Buttons

			Wt., Lbs.	Price
Cat. No.	Mfr. No.	Description	per Doz.	Each
L-3224	603	Round Brass Button	3/4	\$.23
L-3223	620	Flush Type Mounting	$2\frac{1}{2}$	.33

### Faraday Marlo Small Bells Double Magnet—Adjustable

6-8 Volts, 60 Cycles, A.C.-3-6 Volts, D.C.

Has pivoted armature and double lock spring tension adjustment. Mechanism fully insulated from frame. Built for hard service. Black case and gong.

			Size Bell	Price
	Cat. No.	Mfr. No.	Inches	Each
į.	L-2399	571	$2\frac{1}{2}$	\$2.10
	L-2400	572	3	2.30
	L-2403	573	4	2.80
	Special	windings are	available to 4	8 volts, a.c.

or d.c.

# Faraday Marlo Buzzers Double Magnet—Adjustable

6-8 Volts, 60 Cycles, A.C.--3-6 Volts, D.C. Has pivoted armature and double lock spring tension adjustment. Mechanism fully insulated from frame. Black case.



		Price
Cat. No.	Mfr. No.	Each
L-3213	570	\$2.10

Special windings are available to 48 volts, a.c. or d.c.

#### Benjamin Weatherproof Howlers



Heavy weatherproof construction with cast aluminum threaded ring and joint sealed by live rubber gasket. Standard finish is baked battleship gray enam-el. Howlers have no contacts. The vibrations follow A.C. cycles and the pitch is double the frequency used.

Cat. No.	Mfr. N	Description	Wt. Lbs.	Price Each
L-4874	8546	7 <sup>1</sup> / <sub>2</sub> -In., 110-Volt, 60-Cycle Bell Type Projector	$5\frac{1}{4}$	\$15.85
L-4875	8590	19½-In., 110-Volt, 60-Cycle Double- Bell Type Projector	$9\frac{1}{4}$	21.05

#### **Benjamin Non-Weatherproof Howlers**

Cat. No.	Mfr. N	o. Description	Wt. Lbs.	Price Each
L-4876	8755	7 <sup>1</sup> / <sub>2</sub> -In., 110-Volt, 60-Cycle* Bell Type Projector	$2\frac{3}{4}$	\$13.15
L-4877	8795	19½-In., 110-Volt. 60-Cycle Double- Bell Type Projector		18.25
*95 .01	alo fur	nichad on spacial order		

25-cycle furnished on special order.

Note: All above available on order in 12, 24, and 220-volt, 60cycles AC and 6, 110, 220, 250 volts D.C.

### Benjamin Telecode Relays



Designed for activating loud-sounding signal extensions of telephone ringing circuits. Widely used wherever noise makes it difficult to hear ordinary telephone bell. Does not affect talking or ringing efficiency of telephone system.

Furnished with 1000-ohm windings, for use on open circuits. Closed and locking circuits and other resistances are available on special order.

#### For Panel Mounting

Dria

Cat. No.	Mfr. No.	Type	Each
L-6060	8313-P		\$12.65
L-6097	8313-P	To Operate with High Impedance Ringer.	13.13

#### With Pressed Steel Box

L-6077	8315-P		\$12.65
L-6099	8315-P		
		Ringer	13.13
L-6061	8316-P	With Condenser	15.80
L-6101	8316-P	With Condenser to Operate with High Impedance Ringer	16.28

78

Prices shown are subject to change without notice.

# AUTOMOTIVE EQUIPMENT

Why not get acquainted now with Leich's new Motor Vehicle Department! We are now in a position to furnish the Independent Telephone Industry with many of their vehicle requirements . . . such as utility compartment units, installer's truck bodies, construction and maintenance bodies, various styles of pole and cable trailers, and even the Cushman Motor Scooter. Whatever your needs may be, write our Motor Vehicle Department for information. Prices for all automotive equipment shown on these pages are available on application.

## Utility Compartment Sections

Any pick-up truck can be easily converted into a service truck by installing Utility Compartment Sections. Compartments of electrically welded all-steel construction require only a wrench and a drill to install.

A 48-inch parts bin with removable dividers and overhead ladder rack assembly are furnished as standard equipment; can be omitted if desired.

Each door is fitted with slam-action catches and cylinder locks which are keyed alike.

Available in 74-inch length for  $\frac{1}{2}$ -ton pick-up truck; 84-inch length for  $\frac{3}{4}$ -ton truck; and 104-inch length for 1-ton truck. All compartments are  $15\frac{1}{4}$  inches high and  $12\frac{5}{8}$  inches wide.

Painted to individual specifications.

# Telephone Installation and General Service Bodies

Body is provided with specially fitted compartments for carrying a complete inventory of tools and parts. Shelves, bins and partitions are standard equipment. All-steel constructed body is electrically welded into a complete unit; can be transferred to a new chassis when necessary. Doors have slam-action catches and cylinder locks.

Available in two sizes:  $74\frac{1}{2}$ -inch long body for mounting on standard chassis having a C.A. (back of cab to centerline of rear axle) dimension from 38 to 40 in.;  $84\frac{1}{4}$ -inch long body for mounting on standard chassis having a C.A. dimension of approx. 48 in.

Available with prime coat only or painted to individual specifications.

#### **Telephone Installers' Bodies**

Built especially for telephone installation, maintenance, and general service work.

Rear and curbside compartments are divided by drawers, bins, trays, partitions and shelves for the orderly and readily-accessible storage of tools, parts, materials and supplies.

Each door is fitted with slam-action catches and cylinder locks which are keyed alike.

Body of all-steel construction is 76 inches long and is designed for installation on chassis having a C.A. (back of cab to centerline of rear axle) dimension of approximately 39 inches.

Available with prime coat only or painted to individual specifications.







79



# Cushman 780 Trucksters

Used in the telephone industry to save time and cut overhead of installation servicemen. Complete equipment and supplies are carried in covered pick-up body.

Driven by a powerful Cushman Husky 7.95 horsepower, 4-cycle engine. Handles an 800-pound payload with ease it can also be used for hauling supplies. The pick-up body has a tight fitting cover to protect equipment and tools. Operates at a cost less than a penny per mile; requires a minimum of maintenance expense.

Equipped with a heavy duty fiber glass cab for protection against weather. Side curtains are available. Other body styles can be ordered to fit specific requirements. Electric starter is also optional.

Width, 48 inches; length, 92 inches.


### Cable Reel and Pole Trailers

Combination pole and cable reel trailer is easily convertible. Bolsters with sliding cam-locking stanchions are quickly mounted or removed as required. Cable reel saddles can be quickly attached.

Reel capacity: width, 34 to 38 in.; diameter, 84 in. Reel spindle diameter,  $2\frac{1}{2}$  in. Width of bolsters, 68 in. Track,  $76\frac{1}{2}$  in. Chrome nickel steel axle spindle,  $2\frac{3}{4}x2\frac{3}{4}$  in.

Has Budd Disc 20x7.5 wheels with pneumatic tires, 10.00/20. Other size tires available.

Electric power brakes are optional.



I. Two Outdoor Paystation Booths Are Permanently Mounted Horizontally on a Specially Built Trailer.

- 2. One Man Can Easily Jack the Entire Unit into Position and Get It Ready for Use.
- 3. The Third Wheel Acts as a Support so that Booth Cannot Be Pushed Over. A Small Front Platform Adds Stability to the Booths.
- 4. The Boothmobile Completely Installed and Ready for Use.

A new concept in telephone service—two outdoor paystation booths on wheels. Ideal for use at football games, carnivals and other special outdoor events. The unit can also be used in disaster areas where normal service has been interrupted and immediate temporary service is needed.

The Boothmobile can also be set up temporarily in certain areas to determine if revenue warrants installing permanent paystations. A tandem roof by Alcoa provides a single roof cover and allows the booths to be butted together with no space between. Power and telephone wire junction boxes are mounted to be back of the booths. Station protectors are also mounted to the rear of the booth and J hooks are attached to the drawbar of the trailer which can act as a mast for both power and telephone dropwires.

Canvas cover for the Boothmobile is optional.

# LEICH'S CORDLESS PBX



# The Modern Switchboard for Small Businesses

FZ

**N**N

Π

I U U

Leich's Cordless PBX is a big improvement over conventional cordless switchboards. It's a simpler, more compact PBX for small businesses, or any business with a maximum of 20 inside telephones.


The one-way keys are easy to use and troublefree. An ingenious arrangement of working parts eliminates possible sources of trouble, too.

Its keyboard assures greater visibility because keys are color-coded. Odd numbered station line keys are beige, while even numbered keys are black. Trunk and operator keys are grey.

Motels, banks, schools, offices, factories, and hospitals are just a few of the businesses the Leich Cordiess is designed to serve. It's available in twenty, sixteen, and twelve line capacities with 5 connecting circuits, and 5 central office trunks.

Write for Leich's Cordless PBX catalog.

# LEICH'S L55 PBX



# The Ideal Service for Larger Businesses

Leich's L 55 PBX can increase your PBX sales, and save you money too.

Leich's keyboard arrangement gives your larger subscribers a switchboard that's amazingly simple to operate. Foolproof pushbutton ringing keys and twist-push type talk keys are in a sloping position above the writing shelf. The attendant extends calls quickly, and there's more room on the shelf for her to perform other office duties. Talk keys also serve as night answering keys by simply pushing them in.

Attractive formica-type cabinets in standard finishes of mahogany, walnut and blond ash are unusually durable and non-flammable. An unfinished bay poplar plywood cabinet is available on request. The switchboard is 29%" wide,  $297_{16}$ " deep, and only  $461_{16}$ " high.

Jack-in cord circuits, operator's circuit, and central office trunks let you add, remove or service equipment quickly and economically. What's more, Leich's new cord circuits allow for maximum range. There's much less need for long line relay equipment at the PBX to handle off-premises extensions.

C + 1	ACITICA	05	CTALIDADO.	HABELC
CAR	ACTILES	Or	STANDARD	MODELS

Mode	IL 55-A3		Model L 55-E	
Wired	Equipped		Wired	Equipped
60	30	Station Lines	80*	40
14	6	C. O. Trunks	14	8
15	8	Cords	15	10
1	1	<b>Operator's Circuit</b>	1	1
			·Capacity	: 120 Lines

Write for more information.



# THE LEICH 100

For long or short lines ... the LEICH 100 telephone offers the finest transmission and reception available.

# IN 10 CHEERY COLORS

YELLOW	
GREEN	
TURQUOISE	
BEIGE	
GRAY	

RED LIGHT BLUE IVORY WHITE PINK

The Leich 100 telephone with its Leich 100 network offers the largest overall gain in transmission and reception ever made in a telephone instrument. Use this telephone on your longest lines. You – and your subscribers will be amazed. The Leich 100 is built to give you long, dependable service. The tough Tenite case and reliable, high impedance ringer mean fewer service calls than ever before. On the Leich 100, the ringing condenser is not part of the network so it can be individually replaced. Write for circular.




You use the same telephone for wall or desk installations


# THE LEICH 900

With this telephone you can give the finest magneto service available. Transmission and reception is clear and true to life. Your customers will like its modern appearance. Use it for wall or desk installation. Start now to use this practical telephone on your magneto service.

#### **The Powerful Alnico generator**

In the Leich 900 telephone you are assured of dependable signalling on heavily loaded rural lines with the reliable Alnico generator.





# LEICH'S LINE CONCENTRATOR

GET MORE TELEPHONES IN AN AREA WITHOUT EXPENSE OF INSTALLING ADDITIONAL LINES FROM THE CENTRAL OFFICE

Subscriber Unit

The Leich Line Concentrator consists of two units. One, is installed at the central office. The other, the remote subscriber unit, can be installed in a small steel building, or mounted on a pole in a weatherproof steel cabinet. No power is required at the remote unit. No changes necessary in the central office switchboard.

Two basic sizes will be available. The first, the 49-9-2A is equipped with 49 lines, 9 traffic trunks and 2 control trunks. It's approximately 395%'' high, 235%'' wide, and 97%'' deep. The second, the 49-18-3A, is equipped with 49 lines, 18 traffic trunks and three control trunks. It's about 4134'' high, 262%'' wide and 13'' deep. Partially equipped versions of each of the basic units will also be available. Write for circular.

#### More ways the Leich Line Concentrator Saves you money

• Permits upgrading service without additional outside plant investment.


**Central Office Unit** 

- Eliminates the need for low usage subscriber lines between an area and the central office.
- Offers ringing and service facilities identical to those of directly connected central office lines.
- Avoids intercept and number changes in multi-office areas.
- Switches identified calls to answering services.
- Allows you to concentrate extended area service trunks (EAS) to a single route into a CDO dialing area.

# LEICH PABX SYSTEMS...



In the world of today, the key to a successful business operation lies with a modern communications system. Leich PABX Systems are the most efficient and profitable you can sell. Leich PABX units offer greater traffic capacity, faster extension of calls and a variety of service features that will really make sense to your subscribers. Complete Leich PABX Sales Kits are available. Write today for information regarding PABX units tailored to fit your subscribers' needs.



Dial switchboard for 100T and 100C units. Switchboard bay for 88A and 100A units. 40A switchboard bay.

and the lafer and Driver on Analised

# FOR FASTER, MORE EFFICIENT COMMUNICATIONS



12-trunk turret for 40A and 88A units.



28-trunk turret for 100T unit.



#### 40A PABX

The capacity of this unit is 40 lines, 6 links, and 10 city trunks. The switchboard unit is an all-relay Leich Dial System. Leich's 40A PABX may be used with or without a turret. The compact keyset turret lets the attendant extend incoming city trunks calls quickly by simply pressing two keyset buttons in sequence.

- Standard features include:
- Two-digit dialing.
- · Local links are not tied up on city trunk calls.
- Inside, outgoing, and consultation calls are made without help from the turret attendant.
- · Restriction of outside calls, if desired.
- · Standard Leich telephones are used.

#### 88A PABX

The capacity of this unit is 88 lines, 9 links, and 10 city trunks. Features same keyset attendant's turret as with 40A PABX. All-relay Leich Dial System.

- Standard features include:
- Three-digit local dialing.
- Local links are not tied up on city trunk calls.
- Inside, outgoing, and consultation calls are made without help from the attendant.
- · Restriction of outside calls, if desired.
- · Standard Leich telephones are used.

#### **100T PABX**

Each switchboard bay is wired for 100 lines and 15 links. Keyset attendant's turret is provided. All-relay Leich Dial System is expandable.

- Standard features include:
- Three-digit local dialing.
- Universal or predetermined night answer.
- Inside, outgoing, and consultation calls are made without help from the attendant.
- · Standard Leich telephones are used.

#### 100A PABX

The capacity of this unit is 100 lines, 10 links and 10 city trunks. All-relay Leich Dial System. Floor type attendant's cabinet.

- Standard features include:
- Three-digit local dialing.
- Single digit trunk and special service selection.
- Outgoing trunk service to central office from unrestricted lines.
- Splitting of city trunk and local stations by attendant.
- Jack ended city trunks.


#### 100C PABX

Floor type attendant's cabinet is used. All-relay Leich Dial System is expandable. Each switchboard bay is wired for 100 lines and 15 links.

- Standard features include:
- Three-digit local dialing.
- · Single digit trunk and special service selection.
- Outgoing trunk service to central office from unrestricted lines.
- · Splitting of city trunk and local stations by attendant.
- Jack ended city trunks.

Floor type attendant's cabinet for 100A and 100C units.

# LEICH DIAL SYSTEMS **Terminal-Per-Line Terminal-Per-Station**



Leich Terminal-Per-Line Dial System

Today there are over 1,000 Leich Terminal-Per-Line Dial Systems in service. Two big reasons why are Leich's economy and dependability. Leich's is the first dial switchboard to combine the dependability of all-relay operation with the advantages of jack-in equipment for quick, inexpensive additions.

Here are a few of Leich's money-saving features:

#### 1. ALL RELAY OPERATION

All the operations are performed by full size, heavy duty relays. No moving parts to wear or require adjustment, assuring good, dependable service for long periods with only routine maintenance.

#### 2. JACK-IN EQUIPMENT

Factory assembled and tested relay bars, each of ten line capacity, jack into fully wired bays in the switchboards. Finder, connector, and selector switches are also jacked in to eliminate soldering and make for easy installation.

#### 3. QUICK, INEXPENSIVE EXPANSION

Add ten lines in ten minutes! Lines and links can be jacked in easily and quickly by your own staff. You're free from worry about future needs. Expansion is simple, fast and inexpensive.


#### 4. EASY TO INSTALL

A Leich Dial System can be installed at the rate of 80 man-hours per 100 lines. Lightweight switchboard bays are shipped fully wired for 100 lines and 15 links. All relay bars and switches come factory tested, packed separately, and ready for jacking in. Less floor space is needed so new build-ing the bar is a set of the second ings can be built smaller for any given number of lines.

#### 5. EASY MAINTENANCE

All wiring is accessible. No back to back arrangements. Plexiglas doors for easy visibility. No wearing parts. Jack-in feature permits replacement with spare parts during repair period; no long service interruptions. Maintenance men find the Leich Dial Switchboard easier to understand and work on.

If you're planning a dial conversion find out how you, too, can profit with a Leich Dial System. Write today.



Leich Terminal-Per-Station Dial System

Leich's Terminal-Per-Station Switchboard is patterned after the famous Leich All-Relay Terminal-Per-Line Dial System. It retains many of the advantages of the Terminal-Per-Line system, plus many new attractive features. The well-known Leich cross-bar type relay switch and stainless steel line bar multiple are used.

A few of the new advantages it offers you are listed here:

#### 1. UNRESTRICTED GROWTH

Growth is not restricted. Lines and connector terminals are added on a shelf basis. Each shelf provides 100 lines or 100 terminals.

#### 2. MAXIMUM FLEXIBILITY

Maximum flexibility is permitted in station assignment and maximum use of cable pair. A subscriber moving within the exchange area may retain his original telephone number.

#### 3. PRE-SELECTED SWITCHING PATHS

All switching paths are pre-selected. This eliminates unnecessary switching time and insures the assignment of calls in the minimum amount of time.

#### 4. SLIP-ON PLEXIGLAS COVERS

Slip-on plexiglas covers let you view equipment without removing covers. Also, since it's possible to remove a cover from only part of a shelf, a minimum of equipment is exposed.

#### 5. FOUR-WIRE SWITCHING

Four-wire switching provides increased economy and flexibility between circuit components.

#### 6. LINEFINDER GROUPS

Linefinder groups are arranged so that faults in a line circuit cannot block calls from other lines.

Write today for more information.

Complete Information and Prices on Application

# LEICH'S 6B BREAKDOWN TRANSFORMER

Leich's 6B Breakdown Transformer clears or helps you locate cable faults quickly. It offers a series of voltages to meet your various needs.

Here's how it works. Many times you find a cable pair that's partially shorted (or grounded). In most cases a high voltage check is indicated.

When the fault is due to a small amount of moisture or some slight defect in the insulation, a flash of high voltage may clear the fault. You can apply the voltage momentarily with Leich's safer nonlocking switch. Starting at 350, the voltage can be increased to 500 or 700 volts as required.

If the fault is more serious, use of the 6B set burns the cable pair to a "solid" short. Then it's easy to locate the trouble by conventional bridge methods or tone pick-up.

Cat. No.	Description	Price
017030	6B Breakdown Transformer	\$45.00
Size: 51/8"	high, 93/16" long, 51/4" deep. Shipping weight, 20	pounds.



# LEICH'S EXTENSION RELAY RINGING UNIT



When ordering, please state quantity, order number, and ringer desired. EXAMPLE: Quantity Cat. No. Ringer Code 017022 10 G

Cat. No.	Description	Price Each
017022 G thru V	Extension Relay Ringing Unit,	
	Frequency Ringer	\$34.40

Leich's Extension Relay Ringing Unit provides an extra ringer on lines that have reached their ringer capacity. Also operates signals, bells, gongs, horns or any device that uses 110 volt, 60 cycle alternating current and is controlled from the telephone line by ringing current.

Consists of a traffic type telephone ringer, a relay and a one-to-one isolation transformer. A metal box 12" wide, 6" long, and 21/2" deep houses these components. Equipped with a cord and a plug for connection to 110 volt, 60 cycle alternating current receptacle.

Has many uses. Rural business locations on a party line often desire an Extension Loud Ringing Bell, which can be actuated by Leich Relay Ringing Unit. Also used in control of fire alarm sirens. By dialing a predetermined number, you actuate Leich's Relay Ringing Unit which operates the fire alarm equipment.

#### RINGER CODE

G-33 <sup>1</sup> / <sub>3</sub> cycle ringer	N-42 cycle ringer
H-50 cycle ringer	P-54 cycle ringer
J-66 <sup>2</sup> / <sub>3</sub> cycle ringer	R-66 cycle ringer
K-16 <sup>2</sup> / <sub>3</sub> cycle ringer	S—16 cycle ringer
L-25 cycle ringer	T-20 cycle ringer
M-30 cycle ringer	U-60 cycle ringer
	V-40 cycle ringer

Prices shown are subject to change without notice.

# INDEX

·

Adapters, Electronic Secretary	70	71
Adjusters, Spring.		14
Ad-Pact Signs.		66
Aerial Cable Supports		44
Alphaduct Wire	. 47-	-49
Ammeters		64
Amplifiers	20	63
Anchors		77 31
Arms, Cross	54-	-56
Auger Bits		4
Handles		17
Augers, Earth		17
Autelco Paystations		67
Automotive Equipment		80
Axes		7
Backboards, Paystation		69
Bags, Tool.		9
Bandages, Insulating.		40
Bank Cleaners Bars, Crow, Digging and Tamping	• • •	15
Bars, Crow, Digging and Tamping	60	19 75
Batteries	60,	64
Chargers		61
Eliminators		61
		42
Beeswax Bell Hanger Drills		4
Ringing Transformers		78
Bells	• • •	78
Belts.	8	39
Bends, Pipe Binders, Load		12
Bit Braces.	4	
Extensions		5
Bits	4	, 5
Blades, Burnisher		14
Plumbers' Scraper	2	40
Saw		16
Block Tackles.		11
Blocks, Connecting.		45
Handline Terminal		59
Blow Torches.		43
Boards, Test.		41
Bolts		23
Bonding Ribbon		46
Book Holders, Hanging Style		69
Boothmobiles		80 80
Booths	66,	64
Tool		15
Braces, Bit.	4	
Corner		΄5
Cross Arm		26
Brackets, Paystation		69
Pole	26,	31
Support, Wire Transposition		24
Wood		31
Breakdown Transformers		87
Brushes, Bank Cleaning		14
Buckets, Collapsible, Non-Metallie	c	13
Burnishers, Contact		14
Bushings, Insulator Pin		31
Buttons, Push		78 78
Buzzers		10
<b>C</b>		70
Cabinets, Full-Vue	32-	73
Cable Clamps	25	46
Coats		59
Guards		30
Protectors		54
Reel Trailers		80
Spacers, Plastic		30
Supplies.	57	-46
Terminals. Testers and Locators		63
Candles		43
Cant Hooks		18
Caps, Pipe		39
Car Bits		4

Card Holders
Carriage Bolts
Timber
Cases, Carrying, Coin Receptacle 69 Carrying, Electric Saw
Carrying, Electric Saw
Chairs, Operators' 73
Chargers, Battery
Circuit Testers
Clamps
File
Clips, Wire
Closures, Cable
Coats, Cable
Receptacles, Paystation 69
Returns   68     Cold Chisels   6
Cold Chisels
Conductor Ties
Conduit
Fittings 39
Connecting Blocks
Connectors
Continuity and Tone Testers
Converters
Arms
_
Dampers, Vibration
Dead-Ending Strandvises
Tools, Nicopress
Desiccant
Systems
Diggers, Hole
Dippers, Paraffin. 43 Distribution Wire. 49, 50
Dressers, Cable 40
Drift Plugs
Holders. 4
Drills
Drivers, Screw
Drop Wire
Duct
Duct Wire
-
Electric Tools
Electricial Tape
Electronic Secretary
Elements, Soldering Iron
Extensions, Bit
Extractors, Lamp, Switchboard3, 14
Eyes27, 28
Files
Fire Extinguishers
First Aid Kits

Fish Tapes. Fittings, Conduit. Fixtures, Angle Screw. Flags, Danger. Flashlights. Flexiduct. Flux, Soldering. Foot Controls, Electronic Secretary Frames, Hack Saw. Frequency Converters. Friction Tape. Furnaces, Utility. Fuses.	12 39 26 77 57 57 57 57 57 57 57 57 57 57 57 57
Gages. Gas Pressure Cable Testing. Gloves. Grinders, Bench. Grips. Ground Clamps. Rods. Wire. Guards, Cable. 30,	14 37 13 11 25 25 49 39
Coin Gage. Pike Pole. Tool. U-Cable. Wire, Plastic. <b>Guns,</b> Soldering. Stapling. Wing-Ding. <b>Guy</b> Hooks. Strand.	69 18 39 30 42 13 77 28 52
Hacksaw Blades and Frames.         Hammers.         Handles.       17-         Handline Blocks.       17-         Handline Blocks.       17-         Hardware, Pole.       22-         Heads, Saw, Pruning.       17-         Hoiders, Book, Hanging Style.       Card.         Drill.       Hole Diggers.         Holsters, Tool, Nicopress.       17,         Drive.       Guy.         Guy.       17,         Manhole Cover.       Platform.         Screw.       Shave.         Housings, Terminal.       Howlers.	45
Insulating Bandages. Insulators. Intercept Recorders. Irons, Soldering	40 53 72 42
Jacks, Telephone Jumper Wire	77 49
Kits	76 40 27
Lacing Twine. Ladles, Pouring. Lag Screws. Lamp Extractors, Switchboard3, Lamps, Portable. Light Control, Telephone Booth Lightning Arresters	29

Linemen's Test Sets		63
Tools and Supplies	2-	-13
Lines, Hand.		11
Links		24
Liquid, Fire Extinguisher		76
Load Binders. Locators and Testers, Cable		12
Locators and Testers, Cable		63
Lockstitch		77
Lug Hooks	. 17,	18
Machine Bolts		23
Masts, Service Entrance	* * *	66
Messenger Strand		52
Meters		64
Minigap Units.	• • •	56
Motor Vehicles	79.	
Nails Nicopress Sleeves and Tools	.31,	74
Nicopress Sleeves and Tools	. 20,	21
Nicotap Sleeves	. 20,	21
DARY C.	~ *	~~
PABX Systems	.84,	
PBX.		81
Pads, Climber Panels, Heating, Thermo	• • •	10
Pans, Paraffin		43
Paraffin		42
Paraffin	0.00	43
Paste, Soldering.		42
Pasters, Cable		38
Paystation Booths, Mobile		80
Paystations and Accessories		-69
Permacel		74
Picks. Test		46
Pike Poles and Guards		18
Pins	26.	31
Pipe Bends and Caps		39
Plastic Compound		39
Products	* * *	30
Platform Hooks		45
Pliers	2	
Plugs, Drift		46
Telephone		77
Pockets		, 9
Pockets Points, Test Pick		, 9 46
Pockets Points, Test Pick Pole Bits		46
Pockets Points, Test Pick Pole Bits Brackets		46 4 31
Pockets Points, Test Pick. Pole Bits Brackets. Hardware.	26,	46 4 31
Pockets Points, Test Pick Pole Bits Brackets Hardware Trailers Poles, Pike	26, 22-	46 4 31 -28
Pockets Points, Test Pick Pole Bits Brackets Hardware Trailers Poles, Pike	26, 22-	46 4 31 -28 80
Pockets Points, Test Pick. Pole Bits. Brackets. Hardware. Trailers. Poles, Pike. Wood. Pots.	. 8 . 26, . 22- . 41,	, 9 46 31 -28 80 18 31 43
Pockets Points, Test Pick. Pole Bits. Brackets. Hardware. Trailers. Poles, Pike. Wood. Pots.	. 8 . 26, . 22- . 41,	, 9 46 31 -28 80 18 31 43
Pockets         Points, Test Pick.         Pole Bits.         Brackets.         Trailers.         Poles, Pike.         Wood.         Pots.         Pouches.       9         Power and Test Equipment.	, 26, 22- 41, 10, 61-	, 9 46 31 -28 80 18 31 43 16 4
Pockets         Points, Test Pick.         Pole Bits.         Brackets.         Parackets.         Parackets.         Parackets.         Parackets.         Poles, Pike.         Wood.         Pots.         Power and Test Equipment.         Protection Equipment.	, 26, 22- 41, 10, 61- 54-	, 9 46 31 -28 80 18 31 43 16 -64 -59
Pockets         Points, Test Pick.         Pole Bits.         Brackets.         Parackets.         Parackets.         Parackets.         Parackets.         Parackets.         Parackets.         Parackets.         Parackets.         Parackets.         Poles, Pike.         Wood.         Pots.         Pouches.         Protection Equipment.         Protect-O-Lite.	, 26, 22- 41, 10, 61- 54-	9 46 31 -28 80 18 31 43 64 -59 66
Pockets         Points, Test Pick.         Pole Bits.         Brackets.       24,         Hardware.         Trailers.         Poles, Pike.         Wood.         Pots.         Power and Test Equipment.         Protection Equipment.         Protectors.	. 26, 22- .41, 10, 61- .54- .54-	46 4 31 -28 80 18 31 43 16 -64 -59 66 -56
Pockets         Points, Test Pick.         Pole Bits.         Brackets.       24,         Hardware.       Trailers.         Poles, Pike.       24,         Wood.       Poles.         Pots.       9,         Power and Test Equipment.       9,         Protection Equipment.       9,         Protectors.       9,         Protectors.       9,         Protectors.       9,	26, 22- 41, 10, 61- 54- 54-	46 4 31 -28 80 18 31 43 16 -64 -59 66 56 13
Pockets         Points, Test Pick.         Pole Bits.         Brackets.         Hardware         Trailers.         Poles, Pike.         Wood.         Pots.         Power and Test Equipment.         Protection Equipment.         Protectors.         Protectors for Rubber Gloves.         Pruners.	8 26, 22- 41, 10, 61- 54- 54- 54- 7,	9946431 -288018314316 -64966-5661316
Pockets         Points, Test Pick.         Pole Bits.         Brackets.         Hardware.         Trailers.         Poles, Pike.         Wood.         Pots.         Power and Test Equipment.         Protectors.         Protectors for Rubber Gloves.         Protectors, Fish Tape.		99464 31-288831 3143164-59665613 16010
Pockets         Points, Test Pick.         Pole Bits.         Brackets.         Parackets.         Parackets.         Parackets.         Parackets.         Parackets.         Parackets.         Parackets.         Parackets.         Poles, Pike.         Wood.         Pots.         Pouches.         Power and Test Equipment.         Protection Equipment.         Protectors.         Protectors.         Protectors for Rubber Gloves.         Pruners.         Pullers, Fish Tape.         Ratchet.		9946431 -288018314316 -64966-5661316
Pockets         Points, Test Pick.         Pole Bits.         Brackets.         Hardware.         Trailers.         Poles, Pike.         Wood.         Pots.         Power and Test Equipment.         Protectors.         Protectors for Rubber Gloves.         Protectors, Fish Tape.	8 , 26, 22- 41, 10, 61- 54- 54- 7,	9,9946 431-28888 31-2888 31 43 16 -64966-566 13610 10012
Pockets         Points, Test Pick.         Pole Bits.         Brackets.       24,         Hardware.         Trailers.         Poles, Pike.         Wood.         Pots.         Power and Test Equipment.         Protection Equipment.         Protect-O-Lite.         Protectors for Rubber Gloves.         Pruners.         Pullers, Fish Tape.         Ratchet.         Slack		99464 31-2880 1831 436-59 666-563 160 12 45
Pockets         Points, Test Pick.         Pole Bits.         Brackets.       24,         Hardware.         Trailers         Poles, Pike.         Wood.         Pots.         Pouches.         Protection Equipment.         Protectors.         Protectors for Rubber Gloves.         Pruners.         Pullers, Fish Tape.         Ratchet.         Slack.         Push Buttons.	8 26, 22- 41, 10, 61- 54- 54- .7,	99464 31-2880 1831 436-59 666-563 160 12 45
Pockets         Points, Test Pick.         Pole Bits.         Brackets.       24,         Hardware.         Trailers         Poles, Pike.         Wood.         Pots.         Pouches.         Protection Equipment.         Protectors.         Protectors for Rubber Gloves.         Pruners.         Pullers, Fish Tape.         Ratchet.         Slack.         Push Buttons.	8 26, 22- 41, 10, 61- 54- 54- .7,	, 9 46 31 -28 80 18 31 43 16 -64 -59 66 -513 16 10 12 45 78
Pockets         Points, Test Pick         Pole Bits         Brackets       24,         Hardware       Trailers         Poles, Pike       24,         Wood       Pois         Pouches       9,         Power and Test Equipment       9,         Power and Test Equipment       9,         Portection Equipment       9,         Protectors       9,         Protectors for Rubber Gloves       9,         Pullers, Fish Tape       Ratchet         Slack       Push Buttons.         Rasps, Splicers'.       Receptacles, Coin, Paystation.         Recorders.       10, 10, 10, 10, 10, 10, 10, 10, 10, 10,	8 , 26, , 22- 41, , 10, 61- 54- 54- 7, 7, 7,	9,964 31 -280 181 -280 181 -280 181 -280 181 -280 181 -280 181 -280 181 -280 -596 -566 -566 -131 -102 -280 -280 -280 -280 -280 -280 -566 -576 -577 -576 -5
Pockets Points, Test Pick. Pole Bits. Brackets. Trailers. Poles, Pike. Wood. Pots. Power and Test Equipment. Protection Equipment. Protectors. Protectors for Rubber Gloves. Protectors. Protectors. Protectors for Rubber Gloves. Pruners. Pullers, Fish Tape. Ratchet. Slack. Push Buttons. Receptacles, Coin, Paystation. Recorders. Rectichargers.	8, 26, 22- 41, 10, 61- 54- 54- 7, 	9,946431 -280181314316-649665613160124578 697261
Pockets Points, Test Pick. Pole Bits. Brackets. Trailers. Poles, Pike. Wood. Pots. Power and Test Equipment. Protection Equipment. Protectors. Protectors for Rubber Gloves. Protectors for Rubber Gloves. Protectors, Fish Tape. Ratchet. Slack. Publers, Fish Tape. Ratchet. Slack. Push Buttons. Receptacles, Coin, Paystation. Recorders. Rectifiers.		9,946431 -2881831436649666513160124578 697261
Pockets         Points, Test Pick         Pole Bits         Brackets       24,         Hardware       Trailers         Poles, Pike       Wood.         Pots       9,         Power and Test Equipment.       9,         Protection Equipment.       9,         Protectors       9,         Protectors for Rubber Gloves.       9,         Pullers, Fish Tape.       Ratchet.         Slack.       Push Buttons.         Rasps, Splicers'.       Receptacles, Coin, Paystation.         Recorders.       Rectichargers.         Rectifiers.       Reels. Wire.		9,46431 -28013134364 -59666513610245786926161 15
Pockets         Points, Test Pick         Pole Bits         Brackets       24,         Hardware       Trailers         Poles, Pike       Wood.         Pots       9,         Power and Test Equipment.       9,         Power and Test Equipment.       9,         Potection Equipment.       9,         Potectors       9,         Potectors for Rubber Gloves.       9,         Potectors, Fish Tape.       Ratchet.         Slack.       9,         Pullers, Fish Tape.       Ratchet.         Slack.       9,         Push Buttons.       8,         Receptacles, Coin, Paystation.       8,         Rectichargers.       8,         Rectifiers.       8,         Reels, Wire.       8,         Relay Tools.       10,		9,46431 -28013134364966651360124578 6926615336926161573
Pockets Points, Test Pick Pole Bits Brackets		, 46 4 31 -280 181 31 31 43 16 4 5 66 65 13 16 12 45 78 69 26 11 53 78
Pockets         Points, Test Pick.         Pole Bits.         Brackets.       24,         Hardware       Trailers.         Poles, Pike.       24,         Wood.       Poles,         Poles, Pike.       9,         Power and Test Equipment.       9,         Power and Test Equipment.       9,         Potection Equipment.       9,         Protectors.       9,         Protectors for Rubber Gloves.       9,         Protectors, Fish Tape.       9,         Protectors, Fish Tape.       9,         Rackek.       9,         Pullers, Fish Tape.       9,         Racket.       Slack.         Push Buttons.       8,         Receptacles, Coin, Paystation.       9,         Recorders.       9,         Rectifiers.       9,         Rectifiers.       9,         Relay Tools.       9,         Relays, Telecode.       9,         Returns, Coin.       9,		9,464431 -2808181343649665613160124578 697216115737868
Pockets Points, Test Pick. Pole Bits. Brackets. Trailers. Poles, Pike. Wood. Pots. Power and Test Equipment. Protection Equipment. Protectors. Protectors for Rubber Gloves. Protectors. Protectors. Protectors. Pullers, Fish Tape. Ratchet. Slack. Push Buttons. Receptacles, Coin, Paystation. Recorders. Rectifiers. Reclifiers. Reels, Wire. Relay Tools. Relays, Telecode. Returns, Coin. Ribbon, Bonding.	8 26, 22- 41, 10, 61- 54- 54- 7, . .71, .	, 46 4 31 -280 181 31 31 43 16 4 5 66 65 13 16 12 45 78 69 26 11 53 78
Pockets         Points, Test Pick         Pole Bits         Brackets       24,         Hardware       Trailers         Poles, Pike       Wood.         Pots       9,         Power and Test Equipment.       9,         Protection Equipment.       9,         Protectors       9,         Portectors for Rubber Gloves.       9,         Pullers, Fish Tape.       Ratchet.         Slack.       Push Buttons.         Rasps, Splicers'.       Receptacles, Coin, Paystation .         Recorders.       Rectifiers         Reels, Wire.       Relays, Telecode.         Returns, Coin .       Ribbon, Bonding.         Ringing Converters.	8, 26, 22- 41, 10, 61- 54- .7,	464 4 31 -280 181 34 36 -566 51 36 102 4578 6972 61 5778 846 -578 846
Pockets Points, Test Pick. Pole Bits. Brackets. Trailers. Poles, Pike. Wood. Pots. Power and Test Equipment. Protection Equipment. Protectors. Protectors for Rubber Gloves. Protectors. Protectors. Protectors. Pullers, Fish Tape. Ratchet. Slack. Push Buttons. Receptacles, Coin, Paystation. Recorders. Rectifiers. Reclifiers. Reels, Wire. Relay Tools. Relays, Telecode. Returns, Coin. Ribbon, Bonding.		46 4 31 -280 181 34 36 -65 96 65 13 16 01 24 58 -56 65 66 56 13 16 01 24 58 -57 66 72 61 15 37 86 86 62
Pockets         Points, Test Pick         Pole Bits         Brackets       24,         Hardware       Trailers         Poles, Pike       Wood.         Pots       9,         Power and Test Equipment       9,         Power and Test Equipment.       9,         Protection Equipment.       9,         Protectors for Rubber Gloves.       9,         Pullers, Fish Tape.       Ratchet.         Slack.       Push Buttons.         Rasps, Splicers'.       Receptacles, Coin, Paystation.         Recorders.       Rectifiers         Reels, Wire.       Relay.         Relays, Telecode.       Returns, Coin.         Ribbon, Bonding.       Ringing Converters.         Units, Extension Relay.       Units, Extension Relay.	8 26, 22- 41, 10, 61- 54- 54- 7, . .71, .	44 41 280 41 42 42 4 42 4 4 4 4 4 4 4 4 4 4 4 4 4 4
Pockets         Points, Test Pick         Pole Bits         Brackets       24,         Hardware       Trailers         Poles, Pike       Wood.         Pots       9,         Power and Test Equipment.       9,         Power and Test Equipment.       9,         Potection Equipment.       9,         Potectors.       9,         Potectors for Rubber Gloves.       9,         Potectors for Rubber Gloves.       9,         Potectors.       9,         Potectors.       9,         Potectors.       9,         Power and Test Equipment.       9,         Potectors.       9,         Pullers, Fish Tape       9,         Receptacles, Coin, Paystation       8,         Recorders.       8,         Receifiers.       9,         Relays, Telecode.       8,         Returns, Coin.       8,		464 4 318 3 4 3 6 4 9 6 6 5 3 3 6 6 9 2 6 6 5 3 1 6 1 9 6 6 6 5 3 1 6 1 9 6 6 6 5 3 1 6 1 9 6 6 7 6 1 5 7 3 8 8 6 6 9 2 6 1 5 7 3 8 8 6 1 1 1 1 1 1 1 1 1 1 1 1 1 1 1 1 1
Pockets         Points, Test Pick         Pole Bits         Brackets       24,         Hardware       Trailers         Poles, Pike       Wood.         Pots       9,         Power and Test Equipment.       9,         Power and Test Equipment.       9,         Potection Equipment.       9,         Portectors for Rubber Gloves.       9,         Potectors, Fish Tape       Ratchet.         Slack       Push Buttons.         Rasps, Splicers'.       Receptacles, Coin, Paystation.         Recorders.       Rectifiers         Reels, Wire.       Relay Tools.         Relays, Telecode.       Returns, Coin.         Ribbon, Bonding.       Ringing Converters.         Units, Extension Relay.       Rings.         Rods.       14	8 26, 22- 41, 10, 61- 54- 54- 7, 71, , 22,	9464318813134364956651360124578666276161573786462765212 6926161573786462765212
Pockets         Points, Test Pick         Pole Bits         Brackets       24,         Hardware       Trailers         Poles, Pike       24,         Wood       Prain State         Pouches       9,         Power and Test Equipment       9,         Power and Test Equipment       9,         Potectorolocite       9,         Power and Test Equipment       9,         Portectorolocite       9,         Portectors for Rubber Gloves       9,         Protectors for Rubber Gloves       9,         Pullers, Fish Tape       Ratchet         Slack       9,         Pullers, Fish Tape       Ratchet         Slack       9,         Pust       Buttons         Receptacles, Coin, Paystation       Receptacles, Wire         Receifiers       Reels, Wire         Relays, Telecode       Returns, Coin         Ringing Converters       Units, Extension Rela	8 26, 22- 41, 10, 61- 54- 54- 7, 71, 22, 22,	46 4 3 1 8 3 1 3 4 3 6 4 9 6 6 5 3 1 6 1 0 1 2 5 8 6 9 7 2 6 1 5 7 7 8 8 6 6 2 2 5 2 7 7 8 8 6 6 2 7 6 1 5 7 7 8 8 6 6 2 7 7 7 8 8 6 1 5 7 7 8 8 8 6 1 5 7 7 8 8 6 1 5 7 7 8 8 6 1 5 7 7 8 8 6 1 5 7 7 8 8 6 1 5 7 7 8 8 6 1 5 7 7 8 8 6 1 5 7 7 8 8 8 6 1 5 7 7 8 8 1 7 7 7 8 8 1 7 7 8 1 7 7 8 8 1 7 7 7
Pockets         Points, Test Pick         Pole Bits         Brackets       24,         Hardware       Trailers         Poles, Pike       Wood.         Pots       9,         Power and Test Equipment.       9,         Power and Test Equipment.       9,         Potection Equipment.       9,         Protectorolute.       9,         Protectors for Rubber Gloves.       9,         Protectors, Fish Tape       9,         Protectors, for Rubber Gloves.       9,         Protectors, Fish Tape       9,         Rachet       Slack         Pullers, Fish Tape       Ratchet         Slack       9,         Push Buttons.       8,         Recorders       Recorders.         Rectifiers       Reels, Wire         Relay Tools       Relay Tools         Relay Tools       Relay.         Relay Tools       Relay.         Ringing Converters       Units, Extension Relay.         Units, Extension Relay.       14,         Rules       9,         Safety Signs       Straps.	8 26, 22- 41, 10, 61- 54- .7, .71, , 22,	46 4 3 1 8 3 1 3 4 3 6 4 9 5 6 6 5 1 3 6 1 0 1 2 5 7 8 6 9 7 2 6 1 5 7 7 8 8 6 6 2 7 7 8 6 9 7 2 6 1 5 7 7 8 8 6 6 2 7 7 8
Pockets         Points, Test Pick.         Pole Bits.         Brackets.       24,         Hardware       Trailers.         Poles, Pike.       Wood.         Pots.       9,         Power and Test Equipment.       9,         Power and Test Equipment.       9,         Potection Equipment.       9,         Protectoro.Lite.       9,         Protectors for Rubber Gloves.       9,         Protectors, Fish Tape.       9,         Protectors, Fish Tape.       9,         Pullers, Fish Tape.       9,         Ratchet.       Slack.         Pullers, Fish Tape.       Ratchet.         Slack.       9,         Push Buttons.       8,         Recorders.       Recorders.         Recorders.       Rectifiers.         Reclifiers.       Relay. Telecode.         Relay Tools.       Relay.         Relay. Telecode.       Returns, Coin.         Ribbon, Bonding.       Ringing Converters.         Units, Extension Relay.       14,         Rules.       5afety Signs.         Straps.       Saw Blades.	8 26, 22- 41, 10, 61- 54- 54- 71, 71, , 22, , 22, , 7,	464 431 280 181 34 36 45 96 65 13 16 01 24 58 69 72 16 15 37 88 46 28 72 52 17 8 16 10 12 57 86 46 28 76 22 51 77 8 16
Pockets         Points, Test Pick         Pole Bits         Brackets       24,         Hardware       Trailers         Poles, Pike       Wood.         Pots       9,         Power and Test Equipment.       9,         Protection Equipment.       9,         Protectors for Rubber Gloves.       9,         Pullers, Fish Tape.       Ratchet.         Slack.       Push Buttons.         Rasps, Splicers'.       Receptacles, Coin, Paystation         Recorders.       Rectifiers         Reels, Wire.       Relays, Telecode.         Returns, Coin.       Ribbon, Bonding.         Ringing Converters.       Units, Extension Relay.         Rings.       14,         Rules.       Safety Signs         Straps.       Saw Blades.         Frames, Hack.       Frames, Hack.		464 41 280 181 34 164 966 56 1 160 124 78 697 266 157 78 86 62 76 22 12 77 8 16 7 10 12 10 12 10 12 10 10 10 10 10 10 10 10 10 10 10 10 10
Pockets         Points, Test Pick.         Pole Bits.         Brackets.       24,         Hardware       Trailers.         Poles, Pike.       Wood.         Pots.       9,         Power and Test Equipment.       9,         Power and Test Equipment.       9,         Potection Equipment.       9,         Protectoro.Lite.       9,         Protectors for Rubber Gloves.       9,         Protectors, Fish Tape.       9,         Protectors, Fish Tape.       9,         Pullers, Fish Tape.       9,         Ratchet.       Slack.         Pullers, Fish Tape.       Ratchet.         Slack.       9,         Push Buttons.       8,         Recorders.       Recorders.         Recorders.       Rectifiers.         Reclifiers.       Relay. Telecode.         Relay Tools.       Relay.         Relay. Telecode.       Returns, Coin.         Ribbon, Bonding.       Ringing Converters.         Units, Extension Relay.       14,         Rules.       5afety Signs.         Straps.       Saw Blades.	8 26, 22- 22- 41, 10, 61- 54- 54- .7, .71, .22,	464 41 318 131 34 164 966 65 13 16 10 245 78 66 72 66 15 73 78 86 62 72 12 78 16 71 16 75 78 86 62 72 12 78 16 71

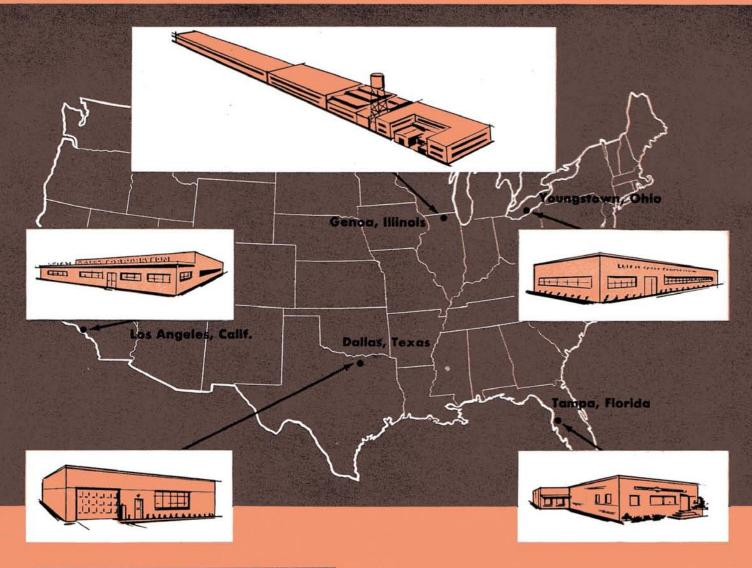
Scissors, Electricians'	
SCISSOFS, MACUFICIALIS	•
Scrapers, Plumbers' 40	0
	U
Eves, Insulated 2	7
Hooks	D
Screwdrivers	4
	- C
Screws, Lag 24	4
Wood	4
	-
Seals and Sealing Tools, Paystation. 6	9
Secretary, Electronic	2
Secretary, Electronic	
Sentry, Electronic	1
Compared out Colling 2	
Separators, Splice 2	1
Service Entrance Masts 6	6
	≂.
Serving Tape, Lead 4	b
Shave Hooks 4	n
Shave Mooka	
Shoes, Cable Placing 4	6
Shovels	7
Signs	7
Slack Pullers	
SIACK I'uners 4	
Sleeves	9
Classifier Logi	
Sleeving, Lead 3	3
Slitters, Wire, Parallel 13	3
Solder 42	4
Solder Pots 4	1
Calded a Discourse and the second sec	
Soldering Furnaces 4	ک
Guns 4	2
Irons	2
Outfits43, 44	4
Paste 4	2
Spacers, Cable	
	-
Span Clamps 2	5
Cather Columniand 2	4
Spikes, Galvanized 3	۰.
Spinners, Cable 4	5
Spinning Wire 4	ь
Splice Separators	1
Spirce Deparators	
Splices, Strand	9
Splicing Sleeves	0
splicing bleeves	
Strandlinks 24	4
Tools, Nicopress 2	4
100is, Nicopress	
Splints, Pre-Tied 5	1
Spoons, Telegraph 1	
spoons, relegraph	
Spring Adjusters 14	4
Tension Gages 14	
Spuds	
Souds	
	9
Staples	9
Staples	94
Staples	943
Staples	943
Staples	9435
Staples	94358
Staples.       74         Stapling Guns and Staples.       11         Station Protectors.       54, 53         Wire.       44         Stations, Pay.       67, 66	943588
Staples.       74         Stapling Guns and Staples.       11         Station Protectors.       54, 53         Wire.       44         Stations, Pay.       67, 66	943588
Staples.       74         Stapling Guns and Staples.       11         Station Protectors.       54, 55         Wire.       44         Stations, Pay.       67, 66         Steps, Pole.       20	9435886
Staples.       74         Stapling Guns and Staples.       11         Station Protectors.       54, 55         Wire.       44         Stations, Pay.       67, 66         Steps, Pole.       20	9435886
Staples.       74         Stapling Guns and Staples.       11         Station Protectors.       54, 55         Wire.       44         Stations, Pay       67, 64         Steps, Pole.       20         Storage Batteries.       66	94358860
Staples.74Stapling Guns and Staples.11Station Protectors.54, 51Wire.44Stations, Pay.67, 61Steps, Pole.20Storage Batteries.60Strain Insulators.55	943588603
Staples.       7         Stapling Guns and Staples.       13         Station Protectors.       54, 51         Wire.       44         Stations, Pay.       67, 66         Steps, Pole.       20         Storage Batteries.       66         Strain Insulators.       51, 55	943588603
Staples.       7         Stapling Guns and Staples.       13         Station Protectors.       54, 51         Wire.       44         Stations, Pay.       67, 66         Steps, Pole.       20         Storage Batteries.       66         Strain Insulators.       51, 55	9435886032
Staples.       74         Stapling Guns and Staples.       13         Station Protectors.       54, 55         Wire.       44         Stations, Pay.       67, 66         Steps, Pole.       22         Storage Batteries.       66         Strain Insulators.       51, 55         Strand Cable Terminals.       51	94358860327
Staples.       74         Stapling Guns and Staples.       13         Station Protectors.       54, 54         Wire.       54         Stations, Pay.       67, 66         Steps, Pole.       20         Storage Batteries.       66         Strain Insulators.       55         Strand Cable Terminals.       57         Connectors.       55	94358860327
Staples.       74         Stapling Guns and Staples.       13         Station Protectors.       54, 54         Wire.       54         Stations, Pay.       67, 66         Steps, Pole.       20         Storage Batteries.       66         Strain Insulators.       55         Strand Cable Terminals.       57         Connectors.       55	943588603273
Staples.       74         Stapling Guns and Staples.       11         Station Protectors.       54, 51         Wire.       44         Stations, Pay.       67, 66         Steps, Pole.       20         Storage Batteries.       66         Strain Insulators.       55         Strand Cable Terminals.       55         Connectors.       55         Splices and Dead-Ends.       29	9435886032739
Staples.       74         Stapling Guns and Staples.       13         Station Protectors.       54, 51         Wire.       44         Stations, Pay.       67, 64         Steps, Pole.       20         Storage Batteries.       60         Strain Insulators.       51, 55         Strand Cable Terminals.       57         Splices and Dead-Ends.       20         Strandlinks.       20	9435886032739
Staples.       74         Stapling Guns and Staples.       13         Station Protectors.       54, 51         Wire.       44         Stations, Pay.       67, 64         Steps, Pole.       20         Storage Batteries.       60         Strain Insulators.       51, 55         Strand Cable Terminals.       57         Splices and Dead-Ends.       20         Strandlinks.       20	94358860327394
Staples.       74         Stapling Guns and Staples.       13         Station Protectors.       54, 51         Wire.       44         Stations, Pay.       67, 64         Steps, Pole.       20         Storage Batteries.       60         Strain Insulators.       51, 55         Strand Cable Terminals.       57         Splices and Dead-Ends.       20         Strandlinks.       20	943588603273944
Staples.       74         Stapling Guns and Staples.       13         Station Protectors.       54, 51         Wire.       44         Stations, Pay.       67, 64         Steps, Pole.       20         Storage Batteries.       60         Strain Insulators.       51, 55         Strand Cable Terminals.       57         Splices and Dead-Ends.       20         Strandlinks.       20	943588603273944
Staples.       74         Stapling Guns and Staples.       13         Station Protectors.       54, 51         Wire.       44         Stations, Pay.       67, 66         Steps, Pole.       24         Storage Batteries.       66         Strand       51, 55         Strand       51, 55         Splices and Dead-Ends.       26         Strandlinks.       56         Strandlinks.       56         Strandlinks.       56         Strandlinks.       56         Strandrinks.       56         Strandlinks.       56         Strandlinks.       56         Stranterm Cable Terminals.       56	9435886032739447
Staples.       74         Stapling Guns and Staples.       13         Station Protectors.       54, 51         Wire.       44         Stations, Pay.       67, 66         Steps, Pole.       24         Storage Batteries.       66         Strand       51, 55         Strand       51, 55         Splices and Dead-Ends.       26         Strandlinks.       56         Strandlinks.       56         Strandlinks.       56         Strandlinks.       56         Strandrinks.       56         Strandlinks.       56         Strandlinks.       56         Stranterm Cable Terminals.       56	94358860327394470
Staples.       74         Stapling Guns and Staples.       13         Station Protectors.       54, 51         Wire.       44         Stations, Pay.       67, 66         Steps, Pole.       24         Storage Batteries.       66         Strand       51, 55         Strand       51, 55         Splices and Dead-Ends.       26         Strandlinks.       56         Strandlinks.       56         Strandlinks.       56         Strandlinks.       56         Strandrinks.       56         Strandlinks.       56         Strandlinks.       56         Stranterm Cable Terminals.       56	94358860327394470
Staples.       74         Stapling Guns and Staples.       13         Station Protectors.       54, 54         Wire.       54         Stations, Pay.       67, 66         Steps, Pole.       26         Storage Batteries.       66         Strain Insulators.       55         Strand       51, 55         Strand Cable Terminals.       55         Splices and Dead-Ends.       26         Strandlinks.       26         Strandvises, Dead-Ending.       26         Stranterm Cable Terminals.       55         Strandpress, Climber.       10         Mounting, Cable Guard       33	943588603273944709
Staples74Stapling Guns and Staples13Station Protectors54, 55Wire44Stations, Pay67, 66Steps, Pole20Storage Batteries66Strain Insulators55Strand51, 55Strand Cable Terminals55Splices and Dead-Ends22Strandwises, Dead-Ending24Strandwises, Dead-Ending25Stranterm Cable Terminals55Stranterm Cable Terminals55Stranterm Cable Terminals56Straps, Climber14Mounting, Cable Guard36Safety36	9435886032739447098
Staples74Stapling Guns and Staples13Station Protectors54, 55Wire44Stations, Pay67, 66Steps, Pole20Storage Batteries66Strain Insulators55Strand51, 55Strand Cable Terminals55Splices and Dead-Ends22Strandwises, Dead-Ending24Strandwises, Dead-Ending25Stranterm Cable Terminals55Stranterm Cable Terminals55Stranterm Cable Terminals56Straps, Climber14Mounting, Cable Guard36Safety36	943588603273944709
Staples.       74         Stapling Guns and Staples.       13         Station Protectors.       54, 51         Wire.       44         Stations, Pay.       67, 66         Steps, Pole.       22         Storage Batteries.       66         Strain Insulators.       51, 55         Strand Cable Terminals.       55         Connectors.       54         Strandlass.       55         Splices and Dead-Ends.       22         Strandvises, Dead-Ending.       24         Strandvises, Dead-Ending.       24         Stranterm Cable Terminals.       55         Straps, Climber.       10         Mounting, Cable Guard       33         Safety.       35         Stripping Tools.       35	94358860327394470985
Staples.       74         Stapling Guns and Staples.       13         Station Protectors.       54, 51         Wire.       44         Stations, Pay.       67, 66         Steps, Pole.       22         Storage Batteries.       66         Strain Insulators.       51, 55         Strand       51, 55         Strand Cable Terminals.       55         Connectors.       54         Strandlinks.       55         Strandwises, Dead-Ending.       22         Stranterm Cable Terminals.       55         Straps, Climber.       14         Mounting, Cable Guard.       33         Safety.       53         Stripping Tools.       54	943588603273944709852
Staples.       74         Stapling Guns and Staples.       13         Station Protectors.       54, 51         Wire.       44         Stations, Pay.       67, 66         Steps, Pole.       22         Storage Batteries.       66         Strain Insulators.       51, 55         Strand       51, 55         Strand Cable Terminals.       55         Connectors.       54         Strandlinks.       55         Strandwises, Dead-Ending.       22         Stranterm Cable Terminals.       55         Straps, Climber.       14         Mounting, Cable Guard.       33         Safety.       53         Stripping Tools.       54	943588603273944709852
Staples.       74         Stapling Guns and Staples.       13         Station Protectors.       54, 51         Wire.       44         Stations, Pay.       67, 66         Steps, Pole.       26         Storage Batteries.       66         Strain Insulators.       55         Strand       51, 55         Strand Cable Terminals.       55         Connectors.       55         Splices and Dead-Ends.       22         Strandlinks.       24         Strandlinks.       24         Stranterm Cable Terminals.       55         Stranderm Cable Terminals.       55         Stranterm Cable Terminals.       55         Straps, Climber.       10         Mounting, Cable Guard.       33         Safety.       35         Sub-Cycles.       64         Submarine Cable.       34	9435886032739447098526
Staples       74         Stapling Guns and Staples       11         Station Protectors       54, 51         Wire       44         Stations, Pay       67, 66         Steps, Pole       20         Storage Batteries       66         Strain Insulators       55         Strand       51, 51         Strand Cable Terminals       55         Connectors       55         Splices and Dead-Endis       22         Strandlinks       24         Strandwises, Dead-Ending       24         Stranterm Cable Terminals       55         Straterm Cable Terminals       56         Straps, Climber       10         Mounting, Cable Guard       33         Safety       35         Sub-Cycles       63         Subscriber Units       83	9435886032739447098526
Staples       74         Stapling Guns and Staples       11         Station Protectors       54, 51         Wire       44         Stations, Pay       67, 66         Steps, Pole       20         Storage Batteries       66         Strain Insulators       55         Strand       51, 51         Strand Cable Terminals       55         Connectors       55         Splices and Dead-Endis       22         Strandlinks       24         Strandwises, Dead-Ending       24         Stranterm Cable Terminals       55         Straterm Cable Terminals       56         Straps, Climber       10         Mounting, Cable Guard       33         Safety       35         Sub-Cycles       63         Subscriber Units       83	94358860327394470985263
Staples.74Stapling Guns and Staples.15Station Protectors.54, 51Wire.44Stations, Pay.67, 66Steps, Pole.20Storage Batteries.66Strain Insulators.51, 55Strand Cable Terminals.55Connectors.55Splices and Dead-Ends.22Strandvises, Dead-Ending.24Strandvises, Dead-Ending.24Strandvises, Dead-Ending.24Strandvises, Dead-Ending.24Stranterm Cable Terminals.55Straps, Climber.10Mounting, Cable Guard.36Safetv.35Sub-Cycles.66Submarine Cable.36Sub-Station Protectors.55	943588603273944709852634
Staples.       74         Stapling Guns and Staples.       15         Station Protectors.       54, 51         Wire.       44         Stations, Pay.       67, 66         Steps, Pole.       22         Storage Batteries.       66         Strain Insulators.       51, 55         Strand       51, 55         Strand Cable Terminals.       55         Connectors.       52         Splices and Dead-Ends.       22         Strandlinks.       54         Strandvises, Dead-Ending.       22         Strandlinks.       54         Straps, Climber.       11         Mounting, Cable Guard.       33         Safety.       53         Sub-Cycles.       66         Subscriber Units.       33         Subscriber Units.       35         Sub-Station Protectors.       54	943588603273944709852634
Staples.       74         Stapling Guns and Staples.       15         Station Protectors.       54, 51         Wire.       44         Stations, Pay.       67, 66         Steps, Pole.       22         Storage Batteries.       66         Strain Insulators.       51, 55         Strand       51, 55         Strand Cable Terminals.       55         Connectors.       52         Splices and Dead-Ends.       22         Strandlinks.       54         Strandvises, Dead-Ending.       22         Strandlinks.       54         Straps, Climber.       11         Mounting, Cable Guard.       33         Safety.       53         Sub-Cycles.       66         Subscriber Units.       33         Subscriber Units.       35         Sub-Station Protectors.       54	9435886032739447098526344
Staples.       74         Stapling Guns and Staples.       15         Station Protectors.       54, 51         Wire.       44         Stations, Pay.       67, 66         Steps, Pole.       22         Storage Batteries.       66         Strain Insulators.       51, 55         Strand       51, 55         Strand Cable Terminals.       55         Connectors.       52         Splices and Dead-Ends.       22         Strandlinks.       54         Strandwises, Dead-Ending.       22         Stranterm Cable Terminals.       55         Straps, Climber.       11         Mounting, Cable Guard.       33         Safety.       53         Sub-Cycles.       66         Subscriber Units.       33         Sub-Station Protectors.       55         Supports, Aerial Cable.       44	94358860327394470985263444
Staples       74         Stapling Guns and Staples       13         Station Protectors       54, 54         Wire       54         Stations, Pay       67, 66         Steps, Pole       20         Storage Batteries       66         Strain Insulators       55         Strand       51, 55         Strand Cable Terminals       55         Connectors       55         Splices and Dead-Ends       26         Strandvises, Dead-Ending       26         Strandvises, Climber       10         Mounting, Cable Guard       33         Safety       55         Sub-Cycles       67         Subscriber Units       36         Suport Brackets, Wire       24         Wire       24	94358860327394470985263444
Staples       74         Stapling Guns and Staples       13         Station Protectors       54, 54         Wire       54         Stations, Pay       67, 66         Steps, Pole       26         Storage Batteries       66         Strain Insulators       55         Strand       51, 55         Strand Cable Terminals       55         Connectors       55         Splices and Dead-Ends       26         Strandvises, Dead-Ending       26         Strandvises, Climber       10         Mounting, Cable Guard       33         Safety       55         Sub-Cycles       67         Subscriber Units       36         Sub-Station Protectors       54         Support Brackets, Wire       26         Supports, Aerial Cable       40	943588603273944709852634449
Staples       74         Stapling Guns and Staples       13         Station Protectors       54, 54         Wire       54         Stations, Pay       67, 66         Steps, Pole       26         Storage Batteries       66         Strain Insulators       55         Strand       51, 55         Strand Cable Terminals       55         Connectors       55         Splices and Dead-Ends       26         Strandvises, Dead-Ending       26         Strandvises, Climber       10         Mounting, Cable Guard       33         Safety       55         Sub-Cycles       67         Subscriber Units       36         Sub-Station Protectors       54         Support Brackets, Wire       26         Supports, Aerial Cable       40	9435886032739447098526344495
Staples       74         Stapling Guns and Staples       13         Station Protectors       54, 54         Wire       54         Stations, Pay       67, 66         Steps, Pole       26         Storage Batteries       66         Strain Insulators       55         Strand       51, 55         Strand Cable Terminals       55         Connectors       55         Splices and Dead-Ends       26         Strandvises, Dead-Ending       26         Strandvises, Climber       10         Mounting, Cable Guard       33         Safety       55         Sub-Cycles       67         Subscriber Units       36         Sub-Station Protectors       54         Support Brackets, Wire       26         Supports, Aerial Cable       40	9435886032739447098526344495
Staples74Stapling Guns and Staples15Station Protectors54, 55Wire44Stations, Pay67, 66Steps, Pole20Storage Batteries66Strain Insulators55Strand51, 55Strand Cable Terminals55Connectors55Splices and Dead-Ends22Strandvises, Dead-Ending24Strandvises, Dead-Ending24Strandvises, Dead-Ending24Strandvises, Dead-Ending24Strandvises, Dead-Ending24Strandvises, Dead-Ending24Stranterm Cable Terminals55Subarting, Cable Guard36Sub-Cycles64Sub-Cycles65Submarine Cable36Sub-Station Protectors55Support Brackets, Wire24Wire24Wire24Suspension Clamps22Switchboard Specialty Tools14	94358860327394470985263444954
Staples74Stapling Guns and Staples15Station Protectors54, 51Wire44Stations, Pay67, 66Steps, Pole22Storage Batteries66Strain Insulators55Strand51, 55Strand Cable Terminals55Connectors52Splices and Dead-Ends22Strandvises, Dead-Ending22Strandvises, Dead-Ending24Strandvises, Dead-Ending24Stranterm Cable Terminals55Straps, Climber11Mounting, Cable Guard33Safety54Sub-Cycles66Submarine Cable33Sub-Station Protectors54Support Brackets, Wire24Wire24Supports, Aerial Cable44Wire24Suspension Clamps24Switchboard Specialty Tools14Units66	943588603273944709852634449542
Staples74Stapling Guns and Staples15Station Protectors54, 51Wire44Stations, Pay67, 66Steps, Pole22Storage Batteries66Strain Insulators55Strand51, 55Strand Cable Terminals55Connectors52Splices and Dead-Ends22Strandvises, Dead-Ending22Strandvises, Dead-Ending24Strandvises, Dead-Ending24Stranterm Cable Terminals55Straps, Climber11Mounting, Cable Guard33Safety54Sub-Cycles66Submarine Cable33Sub-Station Protectors54Support Brackets, Wire24Wire24Supports, Aerial Cable44Wire24Suspension Clamps24Switchboard Specialty Tools14Units66	943588603273944709852634449542
Staples74Stapling Guns and Staples15Station Protectors54, 55Wire44Stations, Pay67, 66Steps, Pole20Storage Batteries66Strain Insulators55Strand51, 55Strand Cable Terminals55Connectors55Splices and Dead-Ends22Strandvises, Dead-Ending24Strandvises, Dead-Ending24Strandvises, Dead-Ending24Strandvises, Dead-Ending24Strandvises, Dead-Ending24Strandvises, Dead-Ending24Stranterm Cable Terminals55Subarting, Cable Guard36Sub-Cycles64Sub-Cycles65Submarine Cable36Sub-Station Protectors55Support Brackets, Wire24Wire24Wire24Suspension Clamps22Switchboard Specialty Tools14	943588603273944709852634449542
Staples74Stapling Guns and Staples15Station Protectors54, 51Wire44Stations, Pay67, 66Steps, Pole22Storage Batteries66Strain Insulators55Strand51, 55Strand Cable Terminals55Connectors52Splices and Dead-Ends22Strandvises, Dead-Ending22Strandvises, Dead-Ending24Strandvises, Dead-Ending24Stranterm Cable Terminals55Straps, Climber11Mounting, Cable Guard33Safety54Sub-Cycles66Submarine Cable33Sub-Station Protectors54Support Brackets, Wire24Wire24Supports, Aerial Cable44Wire24Suspension Clamps24Switchboard Specialty Tools14Units66	943588603273944709852634449542
Staples74Stapling Guns and Staples15Station Protectors54, 51Wire44Stations, Pay67, 66Steps, Pole22Storage Batteries66Strain Insulators55Strand51, 55Strand Cable Terminals55Connectors52Splices and Dead-Ends22Strandvises, Dead-Ending22Strandvises, Dead-Ending24Strandvises, Dead-Ending24Stranterm Cable Terminals55Straps, Climber11Mounting, Cable Guard33Safety54Sub-Cycles66Submarine Cable33Sub-Station Protectors54Support Brackets, Wire24Wire24Supports, Aerial Cable44Wire24Suspension Clamps24Switchboard Specialty Tools14Units66	943588603273944709852634449542
Staples       74         Stapling Guns and Staples       13         Station Protectors       54, 51         Wire       44         Stations, Pay       67, 66         Steps, Pole       22         Storage Batteries       66         Strain Insulators       51         Strand       51, 55         Strand Cable Terminals       55         Connectors       55         Splices and Dead-Ends       22         Strandwises, Dead-Ending       22         Stranterm Cable Terminals       55         Straps, Climber       11         Mounting, Cable Guard       33         Safety       33         Sub-Cycles       66         Submarine Cable       33         Sub-Station Protectors       55         Supports, Aerial Cable       44         Wire       22         Suspension Clamps       22         Switchboard Specialty Tools       14         Units       67	943588603273944709852634449542
Staples74Stapling Guns and Staples15Station Protectors54, 51Wire44Stations, Pay67, 66Steps, Pole22Storage Batteries66Strain Insulators55Strand51, 55Strand Cable Terminals55Connectors52Splices and Dead-Ends22Strandvises, Dead-Ending22Strandvises, Dead-Ending24Strandvises, Dead-Ending24Stranterm Cable Terminals55Straps, Climber11Mounting, Cable Guard33Safety53Sub-Cycles65Submarine Cable33Subscriber Units53Support Brackets, Wire24Wire24Supports, Aerial Cable44Wire24Switchboard Specialty Tools14Units66	9435886032739447098526344495426

19
74
12
12
78
63
17
82

Teletrainers	72
	64
Telohms	
Temperometers	43
Tension Gages, Spring	14
Terminal Blocks	59
	51
Housings	
Wrenches	13
Terminals	-59
Test Boards	41
Picks	46
Sets, Linemen's	63
Test and Power Equipment 61-	-64
Test and Tower Equipment	
Testerm Drop Wire Connectors	56
Testers, Cable	63
Circuit	63
Tone and Continuity	72
Tone and Continuity	
Thermo Heating Panels	71
Thickness Gages	14
Thickness Gages	
Thimbleye Anchor Rods	22
Bolts	23
Tie Wire	52
Ties	52
Ties	
Timber Carriers	
Tip Cable	36
The Oald In Tag	
Tips, Soldering Iron41,	42
Tone and Continuity Testers	72
	1 N 1 1 1 1 1 1 1 1 1 1 1 1 1 1 1 1 1 1
<b>Tool</b> Bags	9
Belts	8
Boxes	15
Guards	16
TT 1 / NT'	
Holsters, Nicopress	21
Kits	15
Pockets	9
Pouches	16
Tools, Dial Switchboard	14
Electric	1
	21
Nicopress	
Relay	73
Sealing Downtotion	69
Bearing, Paystation	
Stripping	5
Torches	44
Trailers	80
Transformers	87
Transformers	04
Thancieton Kloot Kontiborg	
Fansistor Float Rectmens	61
Transistor Float Rectifiers	
Sub-Cycles	62
Sub-Cycles	62 26
Sub-Cycles	62 26
Sub-Cycles	62 26 16
Sub-Cycles	62 26 16 80
Sub-Cycles	62 26 16 80
Sub-Cycles Transposition Brackets Trimmers, Tree Trucks. Trucksters. Trucksters.	62 26 16 80 80
Sub-Cycles Transposition Brackets Trimmers, Tree Trucks Trucksters Tubes, Plastic	62 26 16 80 80 30
Sub-Cycles Transposition Brackets Trimmers, Tree Trucks Trucksters Tubes, Plastic	62 26 16 80 80
Sub-Cycles Transposition Brackets Trimmers, Tree Trucks Trucksters Tubes, Plastic Twine	62 26 16 80 80 30 77
Sub-Cycles Transposition Brackets Trimmers, Tree Trucks Trucksters Tubes, Plastic	62 26 16 80 80 30
Sub-Cycles Transposition Brackets Trimmers, Tree Trucks Trucksters Tubes, Plastic Twine	62 26 16 80 80 30 77
Sub-Cycles Transposition Brackets Trimmers, Tree Trucks Trucksters. Tubes, Plastic Twine Twist Drills.	62 26 16 80 80 30 77
Sub-Cycles Transposition Brackets Trimmers, Tree. Trucks. Trucksters. Tubes, Plastic. Twine. Twist Drills. U-Cable Guards.	62 26 16 80 30 77 4 39
Sub-Cycles Transposition Brackets Trimmers, Tree. Trucks. Trucksters. Tubes, Plastic. Twine. Twist Drills. U-Cable Guards.	62 26 16 80 30 77 4 39
Sub-Cycles Transposition Brackets Trimmers, Tree. Trucks. Trucksters. Tubes, Plastic. Twine Twist Drills. U-Cable Guards. Underground Cable.	62 26 16 80 30 77 4 39 35
Sub-Cycles Transposition Brackets Trimmers, Tree. Trucks. Trucksters. Tubes, Plastic. Twine. Twist Drills. U-Cable Guards.	62 26 16 80 30 77 4 39
Sub-Cycles Transposition Brackets Trimmers, Tree	62 26 16 80 30 77 4 39 35 58
Sub-Cycles Transposition Brackets Trimmers, Tree. Trucks. Trucksters. Tubes, Plastic. Twine Twist Drills. U-Cable Guards. Underground Cable.	62 26 16 80 30 77 4 39 35 58
Sub-Cycles Transposition Brackets Trimmers, Tree	62 26 16 80 30 77 4 39 35 58
Sub-Cycles Transposition Brackets Trimmers, Tree Trucks. 79, Trucksters Tubes, Plastic Twine. Twist Drills U-Cable Guards Underground Cable Cable Terminals. Wire. 49,	62 26 16 80 30 77 4 39 35 58 50
Sub-Cycles Transposition Brackets Trimmers, Tree Trucks. 79, Trucksters Tubes, Plastic Twine. Twist Drills U-Cable Guards Underground Cable Cable Terminals. Wire. 49,	62 26 16 80 30 77 4 39 35 58 50 29
Sub-Cycles Transposition Brackets Trimmers, Tree	62 26 16 80 30 77 4 39 35 58 50 29
Sub-Cycles Transposition Brackets Trimmers, Tree Trucks	62 26 16 80 30 77 4 39 35 58 50 29 36
Sub-Cycles Transposition Brackets Trimmers, Tree	62 26 16 80 30 77 4 39 35 58 50 29
Sub-Cycles Transposition Brackets Trimmers, Tree. Trucks. Tubes, Plastic. Twine. Twist Drills. U-Cable Guards. Underground Cable. Cable Terminals. Wire. Vibration Dampers. Video Cable. Vises.	62 26 16 80 30 77 4 39 35 58 50 29 36 24
Sub-Cycles Transposition Brackets Trimmers, Tree	62 26 16 80 30 77 4 39 35 58 50 29 36 24 72
Sub-Cycles Transposition Brackets Trimmers, Tree. Trucks. Tubes, Plastic. Twine. Twist Drills. U-Cable Guards. Underground Cable. Cable Terminals. Wire. Vibration Dampers. Video Cable. Vises.	62 26 16 80 30 77 4 39 35 58 50 29 36 24 72 64
Sub-Cycles Transposition Brackets Trimmers, Tree	62 26 16 80 30 77 4 39 35 58 50 29 36 24 72 64
Sub-Cycles Transposition Brackets Trimmers, Tree	62 26 16 80 30 77 4 39 35 58 50 29 36 24 72
Sub-Cycles Transposition Brackets Trimmers, Tree	62 26 16 80 30 77 4 39 35 58 50 29 36 24 72 64
Sub-Cycles Transposition Brackets Trimmers, Tree	62 26 16 80 30 77 4 39 35 58 50 29 36 24 72 64 64
Sub-Cycles Transposition Brackets Trimmers, Tree. Trucks	62 26 16 80 80 30 77 4 39 35 58 50 29 36 24 72 64 64 71
Sub-Cycles Transposition Brackets Trimmers, Tree. Trucks	62 26 16 80 80 30 77 4 39 35 58 50 29 36 24 72 64 64 71
Sub-Cycles Transposition Brackets Trimmers, Tree	62 26 16 80 80 30 77 4 39 35 58 50 29 36 24 72 64 64 71 28
Sub-Cycles Transposition Brackets Trimmers, Tree	62 26 16 80 30 37 4 39 35 55 29 36 4 72 8 9 35 55 29 36 4 77 4 72 8 75 76 4 77 8 77 8 75 75 76 76 76 76 76 76 76 76 76 76
Sub-Cycles Transposition Brackets Trimmers, Tree	62 26 16 80 30 37 4 39 35 55 29 36 4 72 8 9 35 55 29 36 4 77 4 72 8 75 76 4 77 8 77 8 75 75 76 76 76 76 76 76 76 76 76 76
Sub-Cycles Transposition Brackets Trimmers, Tree	62 26 16 80 80 377 4 39 35 55 29 36 47 24 64 71 85 9-52 -52
Sub-Cycles Transposition Brackets Trimmers, Tree	62 26 26 16 80 307 4 335 55 29 36 44 71 85 25 25 25 25 25 25 25 25 25 2
Sub-Cycles Transposition Brackets Trimmers, Tree	62 26 26 16 80 307 4 335 55 29 36 44 71 85 25 25 25 25 25 25 25 25 25 2
Sub-Cycles Transposition Brackets Trimmers, Tree	62 266 160 800 377 4 39 35 55 29 66 4 71 88 55 25 26 16 16 16 16 16 16 16 16 16 16 16 16 16
Sub-Cycles Transposition Brackets Trimmers, Tree	62 266 160 800 377 4 39 35 550 29 664 71 85 92 22 66 71 85 92 22 65
Sub-Cycles Transposition Brackets Trimmers, Tree. Trucks	62 266 160 800 377 4 39 35 550 29 664 71 85 92 22 66 71 85 92 22 65
Sub-Cycles Transposition Brackets Trimmers, Tree	62266 8803774 395555 29644 7289 52266 11
Sub-Cycles Transposition Brackets Trimmers, Tree	6261688030774 395550 2962472646 71855222661130
Sub-Cycles Transposition Brackets Trimmers, Tree	6261688030774 395550 2962472646 71855222661130
Sub-Cycles Transposition Brackets Trimmers, Tree	626160803774 395550 2964272646 712895226611305
Sub-Cycles Transposition Brackets Trimmers, Tree	6266168803774 395555 29364272466 712552266113151
Sub-Cycles Transposition Brackets Trimmers, Tree	626160803774 395550 2964272646 712895226611305
Sub-Cycles Transposition Brackets Trimmers, Tree Trucks	6261688030774 3935850 29624272646 712895252565113051342
Sub-Cycles Transposition Brackets Trimmers, Tree	6266168803774 395585 296247266 7185525656130531424
Sub-Cycles Transposition Brackets Trimmers, Tree	6266160803774 395555 29664 712895226661130531532229
Sub-Cycles Transposition Brackets Trimmers, Tree	6266160803774 395555 29664 712895226661130531532229
Sub-Cycles Transposition Brackets Trimmers, Tree	626160803774 395550 2364272464 712552266113151322499
Sub-Cycles Transposition Brackets Trimmers, Tree Trucks	626160803774 395550 2364272464 712552266113151322499
Sub-Cycles Transposition Brackets Trimmers, Tree Trucks	626668800774 335550 2364272466 7128552266611015134242555
Sub-Cycles Transposition Brackets Trimmers, Tree Trucks	6266168803774 335550 2362427664 71855252565113051322259524 2355522565113051322255522565113051322255524 255522565113051322255524 255522565113051322255524 255522555255525552555525555255
Sub-Cycles Transposition Brackets Trimmers, Tree	626168803774 335550 2964424464 71859525666113053142429595463
Sub-Cycles Transposition Brackets Trimmers, Tree	626168803774 335550 2964424464 71859525666113053142429595463

# BETTER SERVICE FOR YOU ... FROM LEICH'S FIVE BIG, FAST-SERVICE WAREHOUSES

A complete line of quality telephone supplies and materials are available at any of Leich's five warehouses. Whatever your needs may be, the folks at your nearest Leich warehouse will give you the most efficient, helpful service possible. Try us the next time you need supplies . . . You'll be glad you did!





LEICH BALES CORPORATION, 427 W. RANDOLPH ST., CHICAGO 6, ILL., (CALL RA 6-5441) PACIFIC COAST: 11401 W. PICO BLVD., LOS ANGELES 64, CALIF. (CALL GRANITE 7-4214) SOUTHWEST: 1227 SLOCUM STREET. DALLAS 7, TEXAS (CALL RIVERSIDE 1-6512) SOUTHEAST: 5126 SOUTH LOIS STREET, TAMPA 11, FLA. (CALL 65-1481) EAST: 3651 CONNECTICUT AVENUE, YOUNGSTOWN 9, OHIO (CALL SWEETBRIAR 2-1417)

manufacturers of telephones, switchboards and related apparatus since 1907

TCI Library- http://www.telephonecollectors.info/